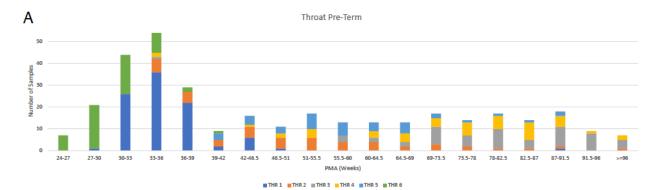
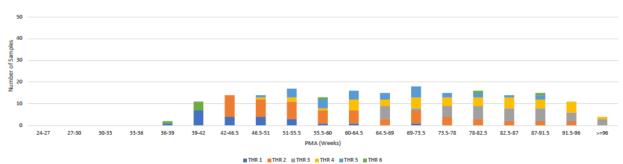
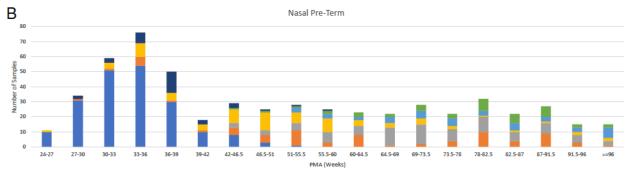
Supplemental Figure 4



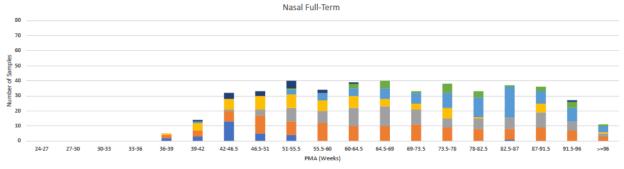
Throat Full-Term



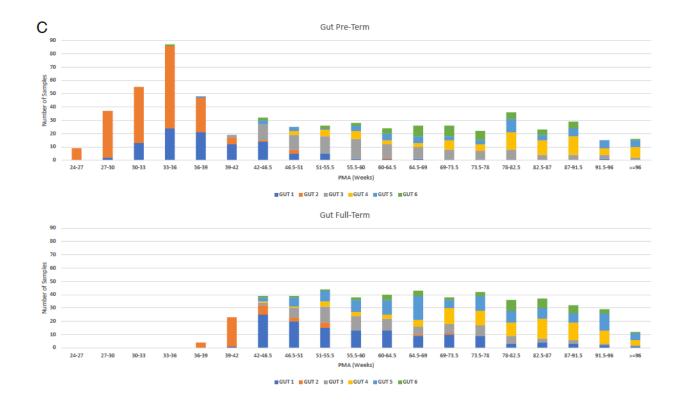
INKI INKI INKI INKI INKI INKI



■NAS1 ■NAS2 ■NAS3 ■NAS4 ■NAS5 ■NAS6 ■NAS7



■NAS 1 ■NAS 2 ■NAS 3 ■NAS 4 ■NAS 5 ■NAS 6 ■NAS 7



Supplemental Figure 4. Distribution of samples into community state types by PMA for (A) throat, (B) nasal and (C) gut for pre-term and full-term infants.