

National Norovirus and Rotavirus Bulletin

Routine norovirus and rotavirus surveillance in England, 2021 to 2022 season

Week 44 report: data to week 42 (24 October 2021)

Contents

Main messages	
Data summary	4
Laboratory data	5
Outbreak data	7
Data sources, notes and caveats	
Data sources	
Data notes and caveats	
Further information	11
Acknowledgements	11

Main messages

- The UK Health Security Agency (UKHSA, previously Public Health England) first launched this National Norovirus and Rotavirus Bulletin in December 2020 to provide an overview of activity in England and temporarily replace the suspended <u>Official Statistics national</u> <u>norovirus and rotavirus</u> report. This weekly bulletin covers the 2-week period between 11 October and 24 October 2021 (reporting weeks 41 to 42).
- 2. In England, decreased activity across all surveillance indicators continued through the first half of 2021, particularly for norovirus. The reasons for these reductions are considered to be multifactorial. The coronavirus (COVID-19) pandemic has led to many changes which have likely had a negative impact on surveillance indicators, but which have likely also resulted in reduced norovirus and rotavirus transmission.
- 3. Although norovirus laboratory reports have been increasing since week 25 of 2021, reports in recent weeks have stabilised and during weeks 41 and 42 were lower than the 5-season average for the corresponding week pre-COVID-19 (2014/2015 to 2018/2019). The total number of reported enteric virus (EV) outbreaks have also increased since week 14, 2021 and although the cumulative number of EV outbreaks reported up to week 42 of the 2021/22 season is 18% higher than the average of the previous 5 seasons prior to the emergence of COVID-19 EV outbreak reports have been decreasing since week 38. Throughout the 2021/2022 season to date the majority of EV outbreaks have been reported in educational settings rather than care homes which were the most frequently reported setting during the same period in the 5 previous seasons pre-COVID-19. The National Norovirus Surveillance Team will continue to closely monitor all available surveillance data to ensure early detection of any further unusual norovirus activity, including potential novel strain emergences or replacement events.
- 4. UKHSA's <u>Enteric Virus Unit</u> (EVU) provides a <u>norovirus characterisation service</u> to support national surveillance and monitor the diversity of circulating strains. To enable effective molecular surveillance during this period it is crucial that samples are obtained from suspected norovirus cases or outbreaks for laboratory confirmation and then noroviruspositive samples are referred on to EVU for characterisation.

Data summary

Data reported here provide a summary of norovirus and rotavirus activity (including EV outbreaks) in England up to reporting week 42 of the 2021/2022 season.

While reported norovirus activity remained low throughout the 2020/2021 season (Figure 1), activity has increased during the 2021/2022 season until week 40; to levels comparable or higher than the same period in the 5 seasons prior to the emergence of COVID-19 (2014/2015 to 2018/2019). However, reported activity in recent weeks has decreased, with total norovirus laboratory reports in week 41 and 42 (140 laboratory reports) 19% lower than the 5-season average (173 laboratory reports) for the same 2-week period.

Rotavirus laboratory reports have remained lower than the 5-season average of the same period throughout the 2020/2021 season and this trend continues into the 2021/2022 season. (Figure 2). Overall activity for the 2-week period of weeks 41 and 42, 2021 (37 laboratory reports) was 31% lower than the 5-season average (54 laboratory reports) for the same period.

During the 2020/2021 season the number of reported EV outbreaks was lower than the 5season average calculated from 2014/2015 to 2018/2019 until week 25 (83% lower over the entire 2020/21 season, <u>Figure 3</u>). Although the cumulative total of EV outbreaks across the 2021/2022 season to week 42 has been higher than the 5-season average (18%), reports of EV outbreaks have decreased since week 38 and the total number of EV outbreaks in weeks 41 and 42 was 25% lower than the 5-season average for the same 2-week period.

During weeks 41 and 42, 2021 the majority of reported EV outbreaks (all suspected or confirmed as norovirus) have occurred in educational and care home settings, 53% and 41% respectively (Figure 4). This is the reverse of that observed during the same period in the 5 seasons prior to the emergence of COVID-19; 30% in educational settings and 54% in care homes.

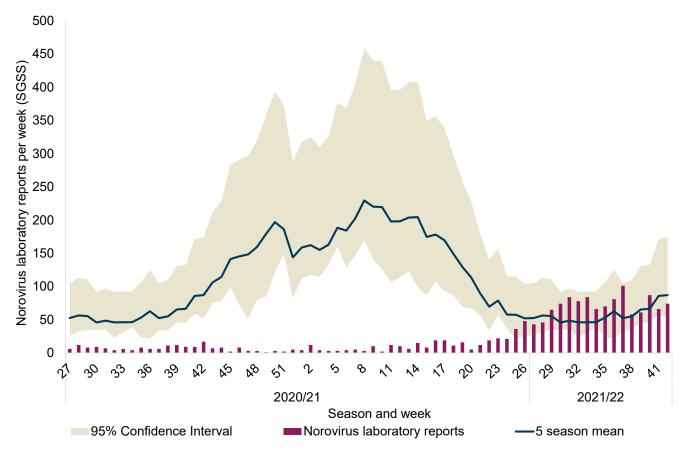
Throughout the 2020/2021 and 2021/2022 seasons to date, reports of suspected and confirmed norovirus outbreaks in hospitals have been substantially lower than the 5-season average (cumulative total to week 42 in 2021/2022 season is 57% lower, <u>Figure 5</u>).

Due to the low number of samples submitted for characterisation we are unable to comment on the diversity of norovirus strains currently circulating.

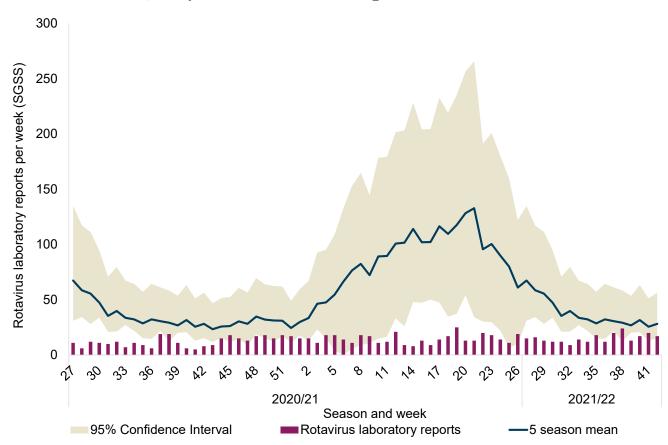
Laboratory data

Please see <u>data sources and caveats section</u> for more information and for guidance on interpretation of trends and the impact of COVID-19.





* Week number is calculated from specimen date. Data are based on laboratory geography and are faecal and lower GI tract specimen types only.



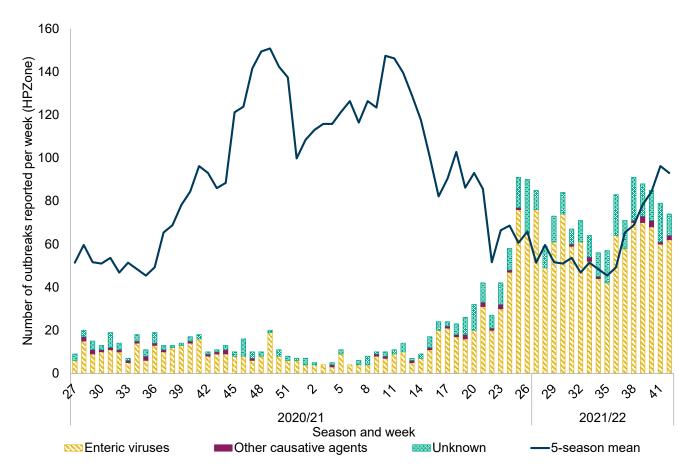


* Week number is calculated from specimen date for SGSS data. Data are based on laboratory geography. Following the introduction of the rotavirus vaccine into the routine childhood immunisation schedule in July 2013, the total number of laboratory-confirmed rotavirus infections each season has remained low compared to the prevaccine period.

Outbreak data

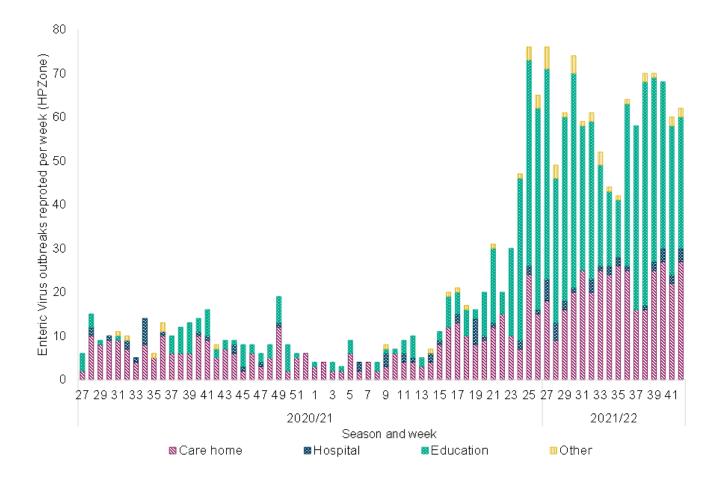
Please see <u>data sources and caveats section</u> for more information and for guidance on interpretation of trends and the impact of COVID-19.

Figure 3. Gastroenteritis outbreak reports by causative agent and week of declaration in England, 2020/2021 and 2021/2022 seasons compared to the 5-season average of total reported outbreaks*

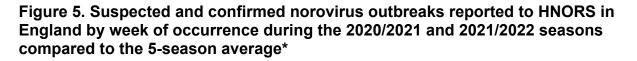


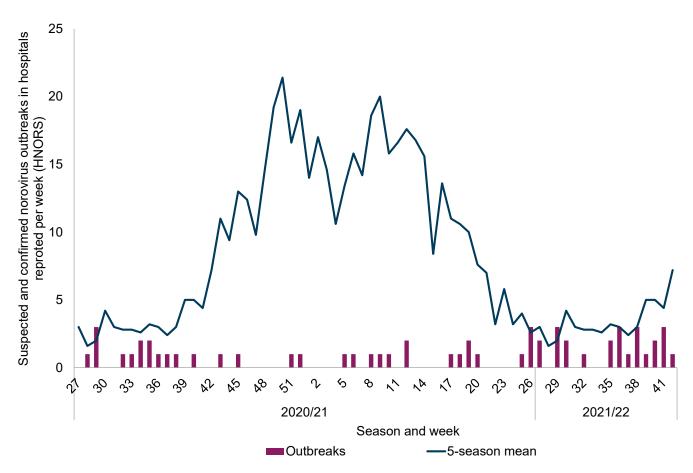
* Week number is calculated from date of outbreak declaration on UKHSA's case management system HPZone. Over the 5 seasons prior to the emergence of COVID-19 (2014/2015 to 2018/2019) an average of 86.1% of gastroenteritis outbreaks reported to HPZone were attributed to EVs (norovirus, rotavirus, sapovirus and astrovirus), 1.8% to other causative agents and 12.0% were of unknown cause. Of the outbreaks attributed to EVs, 98.4% were reported as suspected and confirmed norovirus outbreaks.





* During the previous 5 seasons (2014/2015 to 2018/2019) 62.7% of all reported outbreaks attributed to EVs (norovirus, rotavirus, sapovirus and astrovirus), occurred in care home settings, 18.7% in educational settings, 13.0% in hospital settings and 5.6% in 'other' settings. Of the outbreaks attributed to EVs, 98.4% were reported as suspected and confirmed norovirus outbreaks. Only 13.7% of reported EV outbreaks were laboratory confirmed as norovirus during the previous 5 seasons.





* Week number is calculated from date of first case onset for HNORS data. During the 5 seasons prior to the emergence of COVID-19 (2014/2015 to 2018/2019) 73.6% of outbreaks reported to HNORS were laboratory confirmed as norovirus.

Data sources, notes and caveats

Data sources

- 1. The Second-Generation Surveillance System (SGSS) is the national laboratory reporting system, recording positive reports of norovirus and rotavirus.
- 2. The <u>Hospital Norovirus Outbreak Reporting System</u> (HNORS) is a web-based scheme for reporting suspected and confirmed norovirus outbreaks in Acute NHS Trust hospitals, and captures information on the disruptive impact these outbreaks have in hospital settings.
- HPZone is a web-based case and outbreak management system used by Health Protection Teams (HPTs) to record outbreaks they are notified of and investigate. In England, suspected and confirmed Enteric Virus (EV) outbreaks (norovirus, rotavirus, astrovirus and sapovirus) are reported as 'Gastroenteritis' outbreaks.
- 4. Norovirus characterisation data is produced by the Enteric Virus Unit and is used to monitor the diversity of circulating strains of norovirus in England.

Data notes and caveats

In order to capture the winter peak of activity in the reporting period the norovirus and rotavirus season runs from week 27 in year 1 to week 26 in year 2, that is, week 27 2020 to week 26 2021, July to June. The 2020/2021 and 2021/2022 seasons are compared to the 5-season average calculated from the 5-season period of 2014/2015 to 2018/2019. The 2019/2020 season is not included in this calculation due to the adverse impact of the emergence of COVID-19 on surveillance part way through the 2019/2020 season. In years with a week 53 (2015 and 2020) data are combined with week 52 data to avoid distortion of the figure.

Trends for the 2020/2021 season should be interpreted with caution. It is likely that the interventions implemented to control COVID-19 have led to a reduction in enteric virus transmission. However, when considering the surveillance data reported here, the magnitude of the reduction is unlikely to be wholly attributable to these control measures alone. It will include other factors such as, but not limited to, changes in ascertainment, access to health care services and capacity for testing.

Under-ascertainment is a recognised challenge in enteric virus surveillance with sampling, testing and reporting criteria known to vary by region. Additionally, samples for microbiological confirmation are collected in a small proportion of community outbreaks. Therefore, this report

provides an overview of enteric virus activity across England and data should be interpreted with caution.

All surveillance data included in this report are extracted from live reporting systems, are subject to a reporting delay, and the number reported in the most recent weeks may rise further as more reports are received. Therefore, data pertaining to the most recent 2 weeks are not included.

HNORS reporting is voluntary and variations may reflect differences in ascertainment or reporting criteria by region. National guidance recommends closure of the smallest possible unit in hospitals. Therefore, not all outbreaks reported to HNORS result in whole ward closure (some closures are restricted to bays only) and not all suspected cases are tested.

From May to October 2019 and during February 2020 the HNORS website was temporarily offline. The reliance on manual data collation during this period may have negatively impacted ascertainment so trends should be interpreted with caution.

Further information

Official Statistics 'National norovirus and rotavirus reports' can be found at <u>Norovirus</u> and rotavirus: summary of surveillance reports.

Further information about norovirus surveillance can be found at <u>Norovirus: guidance</u>, <u>data and analysis</u>.

Further information about rotavirus surveillance can be found at <u>Rotavirus: guidance,</u> <u>data and analysis</u>.

Acknowledgements

We are grateful to all who provided data used in this report, including NHS Infection Control and Prevention staff (HNORS users), UKHSA local (HPTs) and UKHSA regional teams (Field Services) and UKHSA Regional Public Health and Collaborating Laboratories.

This report was produced by the Gastrointestinal Pathogens Unit, UKHSA, any queries or comments can be directed to <u>NoroOBK@phe.gov.uk</u>

About the UK Health Security Agency

The <u>UK Health Security Agency</u> is an executive agency, sponsored by the <u>Department</u> <u>of Health and Social Care.</u>

© Crown copyright 2021

Prepared by: Gastrointestinal Pathogens Unit, UKHSA Colindale For queries relating to this document, please contact: <u>NoroOBK@phe.gov.uk</u>

Published: November 2021 Publishing reference: GOV-10323

OGL

You may re-use this information (excluding logos) free of charge in any format or medium, under the terms of the Open Government Licence v3.0. To view this licence, visit <u>OGL</u>. Where we have identified any third party copyright information you will need to obtain permission from the copyright holders concerned.



UKHSA supports the UN Sustainable Development Goals

