## Continuous enrollment unwind data

# Apple Health data during the unwind

# Background

Due to the COVID-19 public health emergency (PHE) and associated federal regulations, many individuals received continuous Apple Health (Medicaid) coverage since March 2020 regardless of changes to their income, assets, household size and other eligibility criteria. This extension ended March 31, 2023, due to the Consolidated Appropriation Act, 2023. The Health Care Authority (HCA) and Department of Social and Health Services (DSHS) resumed normal operations April 1, 2023.

View the Apple Health eligibility dashboard.

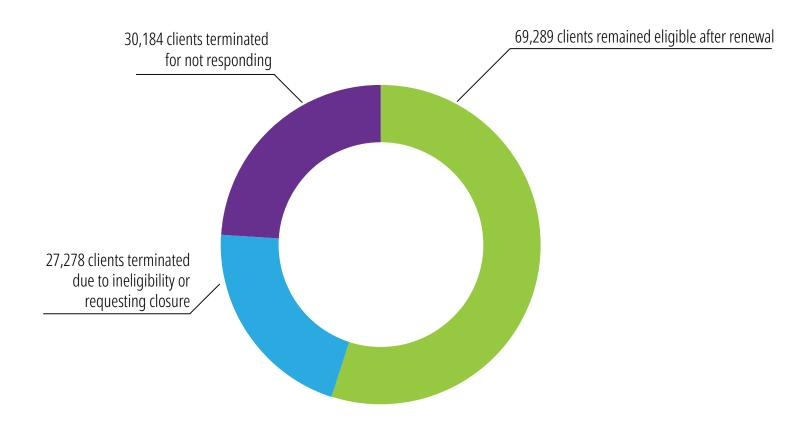
View the Apple Health termination dashboard.

Apple Health enrollment through the unwind May 2023 - March 2024 789,023 **Clients lost Apple Health** June 2023 - March 2024 This includes 388,768 who did not respond to renewal requests. 2,004,030 Clients were eligible in March 2024 2,327,844 Clients were eligible in May 2023 13.9% **Reduction of Apple Health** enrollment between May 2023 and March 2024 Includes clients who enrolled May 2023 - March 2024

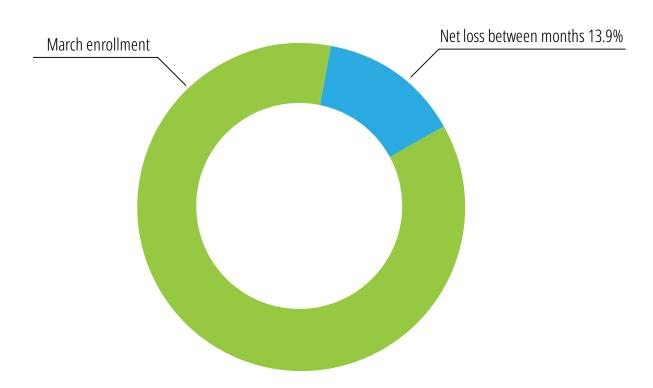


# March 2024 data highlights

# 126,751 clients due for renewal

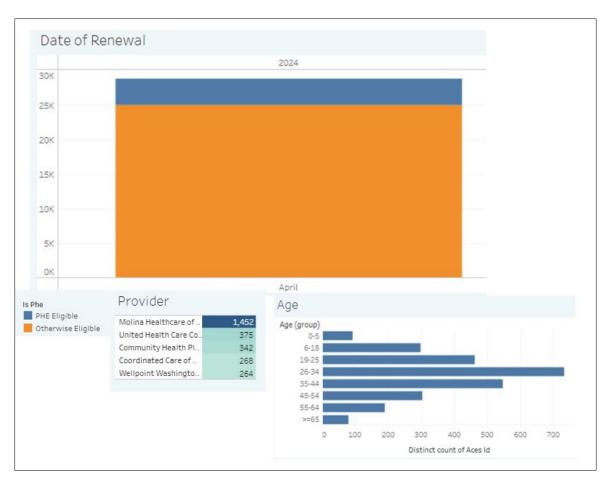


# Starting enrollment in May 2023



## Public Health Emergency Eligibility Dashboard

Terminations for not renewing eligibility resumed May 31, 2023. The data tables below<sup>1</sup> illustrate the volume of individuals that may lose coverage. Clients receiving Apple Health due to the PHE will have eligibility redetermined at their next renewal.



### Color key

#### This key corresponds with the image above.

Blue shows clients who were extended on Apple Health due to the PHE continuous enrollment requirement. Orange shows all other clients.

Example table	Clients extended due to PHE	All other clients
Example	Example	Example

Clients due for renewal 03/31/2024 (Modified Adjusted Gross Income (MAGI) and Classic):  $126,751^2$ 

Page **3** of **11** April 2024

<sup>&</sup>lt;sup>1</sup> Data source: ProviderOne (unless otherwise noted)

<sup>&</sup>lt;sup>2</sup> Data source: Automated Client Eligibility System (ACES), the Medicaid eligibility system of record

### MAGI data

### Overall eligibility by month

Data as of 04/09/2024.

Month/Year	Clients extended due to PHE	All other clients	
April 2024	2,783	20,882	

#### Overall eligibility by managed care organization

Data as of 04/09/2024.

Managed Care Organization	Clients extended due to PHE	All other clients
<b>Community Health Plan of Washington</b>	340	2,917
Coordinated Care or Washington	264	1,974
Molina	1,441	10,037
UnitedHealthcare	372	2,642
Wellpoint Washington	257	2,080

### Clients extended due to PHE by age group

Data as of 04/09/2024.

Age group by years	Clients extended due to PHE
0-5	93
6-18	292
19-25	480
26-35	762
35-44	572
45-54	311
55-64	197
>=65	76

Page **4** of **11** April 2024

### Classic Medicaid data

### Overall eligibility by month

Data as of 04/09/2024.

Month/Year	Clients extended due to PHE	All other clients
April 2024	1,005	4,078

### Overall eligibility by managed care organization

Data as of 04/09/2024.

Managed Care Organization	Clients extended due to PHE	All other clients
<b>Community Health Plan of Washington</b>	2	35
Coordinated Care or Washington	4	145
Molina	11	60
UnitedHealthcare	3	47
Wellpoint Washington	7	37

### Clients extended due to PHE by age group

Data as of 04/09/2024.

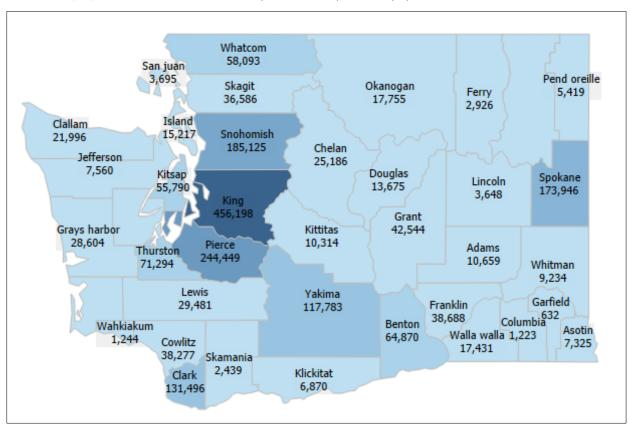
Age group by years	Clients extended due to PHE
0-5	1
6-18	11
19-25	2
26-35	33
35-44	54
45-54	99
55-64	161
>=65	611

Page **5** of **11** April 2024

### Apple Health client eligibility map

### The map shows all Apple Health clients and their county of residence.

Data as of 04/10/2024. The darker blue colors represent the top 10 most populous counties.



## Clients extended due to PHE by county

#### Combined total of MAGI and Classic clients

Data as of 04/09/2024.

County	Number of clients	County	Number of clients	County	Number of clients
Adams	13	<b>Grays Harbor</b>	35	Pierce	455
Asotin	12	Island	21	San Juan	13
Benton	122	Jefferson	26	Skagit	93
Chelan	47	King	915	Skamania	0
Clallam	47	Kitsap	88	Snohomish	372
Clark	213	Kittitas	23	Spokane	319
Columbia	2	Klickitat	16	Stevens	33
Cowlitz	71	Lewis	55	Thurston	132
Douglas	33	Lincoln	4	Wahkiakum	0
Ferry	5	Mason	47	Walla Walla	39
Franklin	58	Okanogan	29	Whatcom	118
Garfield	0	Pacific	23	Whitman	13
Grant	78	Pend Oreille	9	Yakima	176

Page **6** of **11** April 2024

### Clients extended due to PHE by race

#### Combined total of MAGI and Classic clients

Data as of 04/09/2024.

Race	Clients extended due to PHE
White	2281
Other	462
Black	304
Asian	243
Not Provided	169
American Indian	150
<b>Pacific Islander</b>	137
Hawaiian	9

### Clients extended due to PHE by ethnicity

#### Combined total of MAGI and Classic clients by ethnicity

Data as of 04/09/2024.

Ethnicity	Clients extended due to PHE	
Not Hispanic	2,684	
Hispanic	738	

### Clients extended due to PHE by top 15 languages

#### Combined total of MAGI and Classic clients

Data as of 04/09/2024.

Language	Clients extended due to PHE
English	3,300
Spanish; Castilian	249
Russian	40
Vietnamese	24
Ukrainian	23
Chinese	23
Korean	11
Dari	11
Amharic	6
Tagalog	4
Arabic	4
Tigrinya	3
Farsi	3
Swahili	2
Somali	2

Page **7** of **11** April 2024

### Apple Health Termination Dashboard<sup>3</sup>

The data tables below are point-in-time show the number of clients terminated from Apple Health at the end of each month; this is regardless of their renewal end date or if they return (churn) to Apple Health at a later date. For example, a client originally due for renewal 03/31/2024 but reported a change that resulted in ineligibility 05/31/2023 is counted as a termination in May 2023. View our talking points for more information.



# All clients regardless of PHE status (MAGI and Classic)

#### Number of terminations for all reasons

Data as of 04/09/2024.

Termination date	MAGI clients terminated	Classic clients terminated	Total terminated
05/31/2023	107,647	8,316	115,963
06/30/2023	107,423	6,757	114,180
07/31/2023	102,123	9,058	111,181
08/31/2023	47,962	3,936	51,898
09/30/2023	46,832	3,310	50,142
10/31/2023	43,139	4,913	48,052
11/30/2023	56,019	4,286	60,305
12/31/2023	56,312	4,881	61,193
01/31/2024	54,565	4,990	59,555
02/29/2024	54,873	4,219	59,092
03/31/2024	53,429	4,033	57,462

Page **8** of **11** April 2024

<sup>&</sup>lt;sup>3</sup> Data source used: Internal ProviderOne data.

#### MAGI data

#### 03/31/2024 terminations of clients extended due to PHE

Data as of 04/09/2024.

Termination category⁴	Clients extended due to PHE	
Client did not respond to renewal request	2,304	
Client did not respond to verification request	297	
Client requested closure	101	
Financial eligibility reason	598	
Non-financial eligibility reason	478	

#### 03/31/2024 terminations of all other clients

Data as of 04/09/2024.

Termination category⁴	All other clients
Client did not respond to renewal request	13,441
Client did not respond to verification request	13,180
Client requested closure	2,731
Financial eligibility reason	9,155
Non-financial eligibility reason	11,144

### 03/31/2024 terminations by MCO – all reasons

Data as of 04/09/2024.

Managed Care Organization	Clients extended due to PHE	All other clients
<b>Community Health Plan of Washington</b>	553	6,861
Coordinated Care of Washington	354	4,874
Molina	1,853	22,461
UnitedHealthcare	497	6,473
Wellpoint Washington	375	5,153

#### 03/31/2024 terminations by age – all reasons

Data as of 04/09/2024.

Age group by years	Clients extended due to PHE	All other clients
0-5⁵	144	2,969
6-18	722	11,302
19-25	690	9,127
26-35	847	9,470
35-44	642	7,661
45-54	392	4,576
55-64	298	3,639
>=65	43	698

Page **9** of **11** April 2024

<sup>&</sup>lt;sup>4</sup> See page 10 for information on termination categories.

<sup>&</sup>lt;sup>5</sup> Data does not reflect implementation of continuous eligibility for kids 0-6. HCA is working to reopen Apple Health for kids whose coverage should be continued under the new policy.

### Classic data

#### 03/31/2024 terminations of clients extended due to PHE

Data as of 04/09/2024.

Termination category⁴	Clients extended due to PHE
Client did not respond to renewal request	93
Client did not respond to verification request	22
Client requested closure	3
Financial eligibility reason	44
Non-financial eligibility reason	174

#### 03/31/2024 terminations of all other clients

Data as of 04/09/2024.

Termination category⁴	All other clients
Client did not respond to renewal request	686
Client did not respond to verification request	161
Client requested closure	38
Financial eligibility reason	296
Non-financial eligibility reason	2,516

### 03/31/2024 terminations by MCO – all reasons

Data as of 04/09/2024.

Managed Care Organization	Clients extended due to PHE	All other clients
Community Health Plan of Washington	6	141
Coordinated Care of Washington	6	289
Molina	11	263
UnitedHealthcare	5	111
Wellpoint Washington	3	133

#### 03/31/2024 terminations by age – all reasons

Data as of 04/09/2024.

Age group by years	Clients extended due to PHE	All other clients
0-5 <sup>5</sup>	2	46
6-18	5	220
19-25	4	121
26-34	14	140
35-44	27	196
45-54	22	286
55-64	54	530
>=65	208	2,117

Page **10** of **11** April 2024

### MAGI and Classic clients – all clients

# 03/31/2024 terminations by county – all reasons

Data as of 04/09/2024.

County	Number of clients terminated	County	Number of clients terminated	County	Number of clients terminated
Adams	280	<b>Grays Harbor</b>	656	Pierce	7,002
Asotin	171	Island	452	San Juan	94
Benton	1,687	Jefferson	218	Skagit	1,045
Chelan	731	King	13,650	Skamania	51
Clallam	572	Kitsap	1,599	Snohomish	5,417
Clark	3,780	Kittitas	321	Spokane	4,666
Columbia	18	Klickitat	162	Stevens	386
Cowlitz	907	Lewis	759	Thurston	1,925
Douglas	374	Lincoln	69	Wahkiakum	37
Ferry	67	Mason	533	Walla Walla	501
Franklin	1,053	Okanogan	443	Whatcom	1,614
Garfield	12	Pacific	209	Whitman	258
Grant	1,115	<b>Pend Oreille</b>	147	Yakima	3,022

### 03/31/2024 terminations by race – all reasons

Data as of 04/09/2024.

Race	Number of clients terminated
White	31,578
Other	8,119
Black	5,185
Not Provided	4,241
Asian	3,135
Pacific Islander	2,648
American Indian	2,142
NA	261
Hawaiian	151
Alaskan Native	4

### 03/31/2024 terminations by ethnicity – all reasons

Data as of 04/09/2024.

Ethnicity	Number of clients terminated
Not Hispanic	37,443
Hispanic	13,647

Page **11** of **11** April 2024

#### 03/31/2024 terminations by top 15 languages – all reasons

Data as of 04/09/2024.

Language	Number of clients terminated
English	49,194
Spanish	5,154
Russian	613
Ukrainian	328
Vietnamese	310
Chinese	217
Arabic	107
Somali	103
Dari	84
Portuguese	75
Other Language	63
French	63
Korean	62
Panjabi; Punjabi	56
Amharic	51

**Note:** This report sunsets June 2024. Data is preliminary for recent months since individuals may requalify for Apple Health within two months of coverage ending. For questions, email AHEligCOVID19@hca.wa.gov. Find other Apple Health client eligibility data on HCA's client eligibility data dashboard.

#### **Termination categories**

The following termination categories are used on pages 9-10.

- Client did not respond to renewal request: Client could not be automatically renewed through an exparte process and did not complete or return a renewal or eligibility review form when requested. Clients are given at least 30 days to complete a renewal.
- **Client did not respond to verification request**: Required verification was requested from the client after exhausting available verification sources. Verification is needed to determine ongoing eligibility, but the client did not respond.
- **Client requested closure**: Client chose to terminate Apple Health coverage.
- **Financial eligibility reason**: Includes terminations for over Apple Health program income and, when applicable, resource limits.
- **Non-financial eligibility reason**: Includes clients terminated from Apple Health for moving out of state, passing away, or not meeting certain non-income/resource requirements.

Page **12** of **11** April 2024