Basic Guide to the World

Population

1960 to 2003 Changes and trends

A report from The Global Social Change Research Project

Copyright October 2005

This report was prepared by The Global Social Change Research Project

The project began in 2000, as a way to help understand how society works. This project includes presenting reports about how the world has changed recently, for example population and economic changes.

We hope that our reports can be used to help the public come to a better understanding of society today.

We also hope that the reports and data used to prepare these reports will be useful for researchers, students and teachers.

All reports and data sets used to create these reports are available through the project web site and are freely available for teaching and research use.

Gene Shackman, Ph.D.
Applied Sociologist
Founder and Director
The Global Social Change Research Project
http://gsociology.icaap.org

Ya-Lin Liu, Ph.D. The Global Social Change Research Project http://gsociology.icaap.org

George Xun Wang
The University of Wisconsin, Parkside
Department of Sociology/Anthropology
http://www.uwp.edu/departments/sociology
and
The Global Social Change Research Project
http://gsociology.icaap.org

Permission is granted for use of this report for any academic or non-profit research purpose. For profit use of this report is **prohibited**.

Population Trends

Popuation trends:

In this report, we use graphs and tables to show how the world population has changed in the last 40 years. We show where most people live, which areas have grown the most, which are the largest countries, and how they have changed.

The graphs and tables in this report show that:

More developed versus less developed countries:

- The majority of the world population is in the less developed countries.
- Population growth is faster among the less developed countries.
- Population growth is slowing down for both more and less developed countries.

Regions:

- The majority of the world population is in Asia.
- The next largest regions are sub-Saharan Africa and Latin American Caribbean.
- The fastest growing regions are sub-Saharan Africa, the Near East and Northern Africa.
- Population growth has declined among all regions.

World's Largest Countries:

- The countries with the largest populations, by far, are China and India.
- United States is the distant third largest country.
- In general, population growth has declined among the largest countries, except possibly Bangladesh and the United States.

Figures and Tables

Figure 1

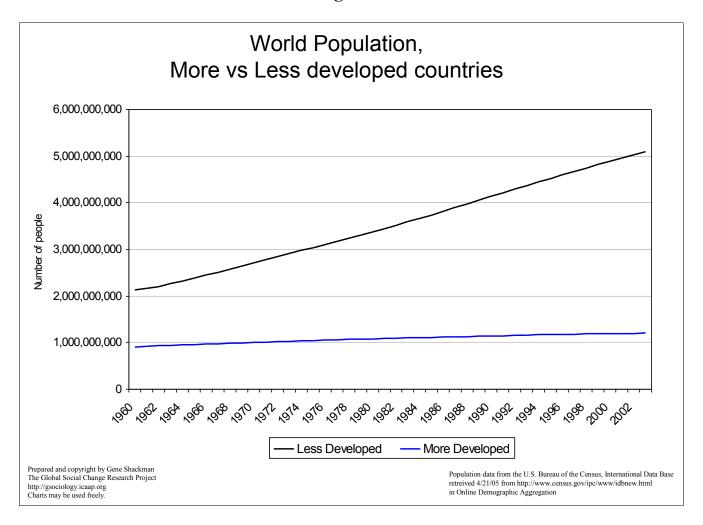


Figure 2

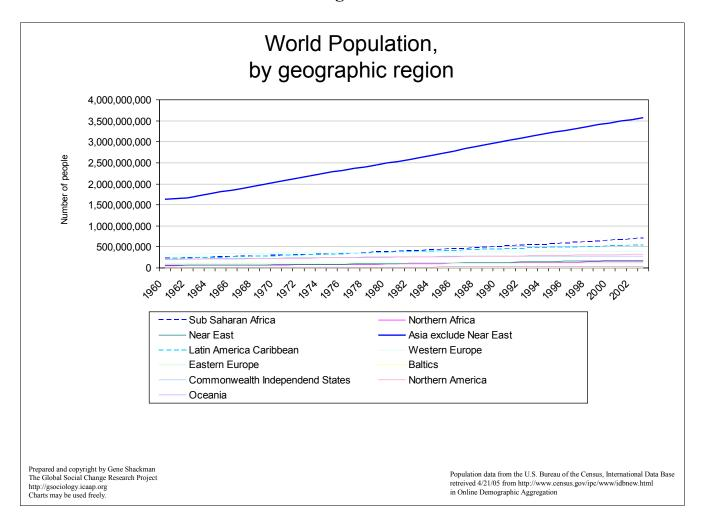


Figure 3

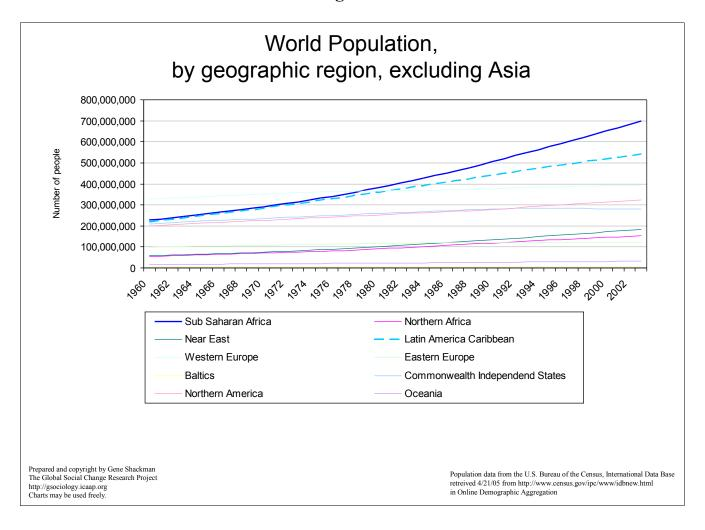


Figure 4

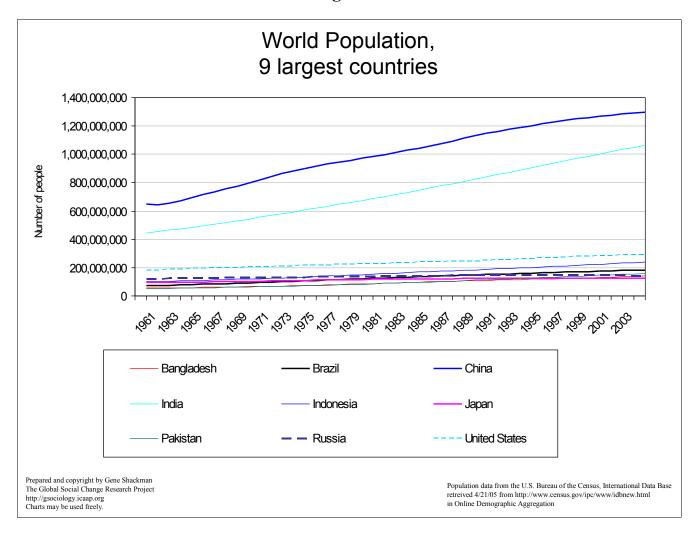


Table 1.
Average percent change in population
By region

		Less	More								
	World	Developed	Developed								
960s	2.0%	2.4%	1.0%								
1970s	1.9%	2.3%	0.8%								
1980s	1.7%	2.1%	0.6%								
1990s	1.5%	1.7%	0.5%								
2000s	1.2%	1.4%	0.3%								
									Common-		
	Sub			Asia	Latin				wealth of		
	Saharan	Northern		exclude	America	Western	Eastern		Independ-	Northern	
	Africa	Africa	Near East	Near East	Caribbean	Europe	Europe	Baltics	ent States	America	Oceania
1960s	2.5%	2.4%	2.7%	2.3%	2.8%	0.8%	0.9%	1.2%	1.3%	1.3%	2.1%
1970s	2.7%	2.5%	3.0%	2.1%	2.4%	0.5%	0.8%	0.9%	0.9%	1.1%	1.7%
1980s	2.9%	2.8%	3.0%	1.8%	2.1%	0.3%	0.5%	0.7%	0.8%	1.0%	1.6%
1990s	2.6%	2.1%	2.4%	1.5%	1.7%	0.4%	0.0%	-0.6%	0.1%	1.2%	1.5%
2000s	2.4%	1.8%	2.2%	1.2%	1.4%	0.3%	0.0%	-0.5%	-0.2%	1.0%	1.3%

Table 2
Average percent change in population
By Country

Bar	ngladesh	Brazil	China	India	Indonesia	Japan	Pakistan	Russia	United States
1960s	2.0%	2.9%	2.3%	2.2%	2.0%	1.0%	2.7%	0.9%	1.3%
1970s	2.7%	2.6%	2.0%	2.2%	2.3%	1.2%	2.6%	0.6%	1.1%
1980s	2.3%	2.2%	1.5%	2.1%	2.0%	0.6%	3.1%	0.6%	0.9%
1990s	1.7%	1.6%	1.1%	1.8%	1.8%	0.3%	2.5%	0.0%	1.2%
2000s	2.0%	1.2%	0.6%	1.5%	1.6%	0.1%	2.2%	-0.5%	1.0%

Additional Information

These web sites have basic guides to world population growth.

The Global Social Change Research Project Research page http://gsociology.icaap.org/research.html
Links to many sources.

The US Census's **Global Population Profile: 2002** http://www.census.gov/ipc/www/wp02.html
Also see the Census Bureau's **International Data Base** for data http://www.census.gov/ipc/www/idbnew.html

United Nations
Department of Economic and Social Affairs
Population Division
http://www.un.org/esa/population/unpop.htm

Especially see the report: Population Estimates and Projections

Population Reference Bureau http://www.prb.org/
Especially see the **World Population Data Sheets**http://www.prb.org/wpds
and the **Population Handbook**, in the PRB library.
http://www.prb.org/pdf/PopHandbook_Eng.pdf