
121st Issue

September, 1988

\$1.95

5 Smash World Masters Mile Mark; 21st Nationals Draw 920 to Florida



In one of the most exciting races in the history of masters track and field, five runners smashed the world record in the mile for men over age 40 as a crowd of over 1000 cheered them on at the U.S. National Masters Track and Field Championships in Florida. Harry Nolan, left, took third in 4:15.78,

winner Ron Bell, center, clocked 4:12.58, and Byron Dyce set a new American masters record of 4:13.78. John Dixon (4:15.51) and Ken Sparks (4:16.05) also broke Bell's old world M40 mile mark of 4:16.2.

Photo by Sports Pix, Altamonte Springs, Fla.

Ron Bell Leads Record Assault in 4:12.58; 12 World, 9 U.S. Marks Set

by TIM HIPPS

ORLANDO — Great Britain's Ron Bell led the parade in 4 minutes, 12.58 seconds as five masters milers eclipsed his previous world record of 4:16.2 in the ICI Legends Mile as part of the 13-city ICI/USRA Masters Circuit.

Bell, 42, held off a strong challenge in the final 200 meters by Jamaican Byron Dyce of Gainesville to win the race by two strides. The race was held on August 6 as part of the TAC National Masters Track and Field Championships at Showalter Field.

Dyce, who ran the 800 for the Jamaican Olympic teams of 1968 and 1972, finished second in an American record of 4:13.78. Harry Nolan of Middletown, N.J., a former University of Nebraska standout, was third in 4:15.38.

Continued on page 21

by AL SHEAHEN

A total of 920 athletes, age-30-and-over, took part in the 21st Annual U.S. TAC National Masters Track and Field Championships on August 4-7 in Winter Park, Florida.

The number was the second-largest ever for a U.S. masters meet, surpassed only by the record 976 who came to Eugene, Oregon last year.

Forty-seven states — all except Utah, Vermont and North Dakota — were represented in the meet, along with participants from Puerto Rico, the Virgin Islands, Washington, D.C., Chile, the Phillipines, Australia, Great Britain, Trinidad, Canada, and Mexico.

The largest contingent was from the host state, Florida (194). Next were California (122), Texas (56), New York (44) and Georgia (40);

Continued on page 24

CONTENTS

DEPARTMENTS

TAC Officers	2
Letters to the Editor	
NMN Sustainers	
Third Wind	
Training Advice - Miller	8
Speaker's Corner	. 10
The Foot Beat	
Profile - Knox	
New Age-Group Athletes	
International Scene	
WAVA Officers	
Countdown to Eugene	
WAVA/TAC Specifications	. 18
Report from Britain	19
ICI/USRA Masters Circuit	
Club Listings	
Masters Scene	
Schedule	
All-American Standards	. 34
Results	. 35

FEATURES

Greer Wins Florida 5K	
North Carolina Meet	
Deseret News Marathon	
Big Sky State Games	. 7
Mid-Atlantic Games	.9
Larrieu-Smith Eyes Eugene	10
Texas Meet	10
Peachtree 10K	11
Northwest Regionals	11
Midnight Madness	11
National 10K Walk	11
National Pentathlon	12
Not Over The Hill 8K	13
Midwest Regionals	13
National One Mile Run	
Linde Sets 3000 Record	14
Philadelphia Meet	14
Sri Chinmoy Meet	15
Western Regionals	16
European T&F Championships	17
Utica Boilermaker	22
Harry Koppel Dies	23
National Masters 10K	23
What is TAC?	23
National T&F Championships	24

ENTRY FORMS/RACE & PRODUCT INFO.

Mac Wilkins Viedo Tapes	.3
NMN Subscription Form	.4
Asbury Park 10K	.5
Freihofer's Run for Women	.7
ICI/USRA Masters Circuit	.9
NMN Advertising Rates	.9
Tulsa Run	11
No. Calif. Senior Games	12
National Masters Marathon	13
Sri Chinmoy Meet	15
Rocket City Marathon	16
Kansas Big Guys Classic	23
No. Calif. Srs. Classic	31
All-American Application	34
Track & Field News	47
NMN Subscription Form	47
NIKE - Warp Speed	48
阿尔拉拉斯斯斯斯斯斯斯斯斯斯斯斯斯斯斯斯斯斯斯斯斯斯斯斯斯斯斯斯斯斯斯斯斯斯斯	

VATIONAL MASTERS NEWS The official world and U.S. publication for Masters track & field, long distance running and race walk

121st Issue

September, 1988

Editor and Publisher: Al Sheahen Senior Editor: Jerry Wojcik Associate Editor: Teri Ingram Schedule Editor: Jerry Wojcik Photo Editor: Gretchen Snyder Circulation Manager: Linda Webster Advertising Manager: Al Sheahen Production: American Publishing Co. Track & Field Records: Pete Mundle Long Distance Records: TACSTATS Racewalking Records: Bev LaVeck Track & Field Rankings: Haig Bohigian Contributing Editors: Jerry Donley, Hal Higdon, Dr. John Pagliano, Mike Tymn

pondents: Larry Banuelos (CA), Tom Bell (NM), Frank Bowles (CO), John Boyle (FL), John Brennand (CA), Alex Coffin (NC), Mike Davis (IN), Bob Fine (FL), Dick Green (IL), Carl Hammen (RI), Hal Higdon (IN), Dick Lacey (FL), Bob and Carol Langenbach (WA), Phil Loomis (MI), Gary Miller (CA), Phil Mulkey (GA), Tim Murphy (TX), Paul Murray (NY), Jim Oaks (AL), David Pain (CA), Phil Partridge (FL), Barbara Pike (MA), Phil Raschker (GA), Dean Reinke (FL), Herb Seegert (MI), Bob Stone (CA), Tom Sturak (CA), Pete Taylor (PA), Danny Thiel (LA), Scott Thornsley (PA), Mike Tymn (HI), John White (OH), Ken and Jennifer Young (AZ), David Zinman (NY)...

International Correspondents: Alastair Aitken (GBR), Jorge Alzemora (ARG), Cesare Beccalli (ITA), Bridget Cushen (GBR), Martin Duff (GBR), Don Farquharson (CAN), Clem Green (NZL), Mike Hall (AUS), Alastair Lynn (CAN), Wilf Morgan (GBR), Peg Smith (AUS).

Photographers: Alex Coffin (NC), Gene Cohn (CA), Mike Davis (IN), Teri Ingram (CA), Jim Oaks (AL), Kathy Ruser (DC), Karen Russi (FL), Richard Lee Slotkin (CA), Gretchen Snyder (CA), Tesh Teshima (HI), Danny Thiel (LA), Jerry Wojcik (CA), David Zinman (NY).

Creative Art: Eugene Paasinen, Herb Parsons Age-Graded Tables: Rodney Charnock, Pete Mundle, Charles Phillips.

The National Masters News (ISSN-0744216) is published monthly by GAIN Publications, with an annual subscription rate of \$18.75. Main office address: 6320 Van Nuvs Blvd., Suite #211, Van Nuvs. CA 91401. Mailing address: P.O. Box 2372, Van Nuys, CA 91404. Second class postage paid at Van Nuys, CA 91409.

The National Masters News is an official publication of The Athletics Congress Masters Track & Field and Long Distance Running Committees, and of the World Association of Veteran Athletes. As an independent publication, its editorial policy is not necessarily that of TAC or WAVA.

The National Masters News is devoted exclusively to track & field, long distance running, and racewalking for men and women over age 30. Each month it delivers 24 to 48 pages of results, schedules, entry forms, age records, rankings, photos, articles, training tips, and all the inside scoops and information that affect the world of masters athletics competition.

Some masters events are sponsored by TAC, the national governing body for athletics in the USA. Some are sponsored by individuals, clubs or other senior organizations.

Generally, anyone age 30 or over may come to a masters event and participate. Some events are limited to ages 40 + , 50 + or 55 +; (please check the schedule for details). Some events require advance registration. Some require a current TAC card (\$7 to \$11 per year, depending on the region). To inquire about a TAC card, call The Athletics Congress in your area, or 317/638-9155. There are no qualifying standards for any masters athletics event.

NMN welcomes contributions — results, schedule info, photos, letters, articles, and opinions. Manuscripts should be typed, double-spaced, but legibly handwritten material is also acceptable. Results should be typed, single-spaced. Please include a stamped, self-addressed envelope if return is

Subscriptions: It is not mandatory to subscribe to NMN, but it is recommended to keep up on all the masters action, A one-year subscription (12 issues) is \$18.75 (mailed 2nd class). Add 58 for 1st class (USA & Canada) or \$15 for foreign air mail. Please send all correspondence on subscriptions to NMN, P.O. Box 5185, Pasadena, CA 91107. 818/577-7233.

Address change: At least four weeks is required for a change of address. Please Turnish your new address and an old label from a recent issue.

Disclaimer: All advertisements and articles printed in the National Masters News are believed to be from reliable sources. However, the opinions expressed by individuals or advertisers are their own. No statements made in any advertisement or article are to be necessarily construed as a recommendation or an endorsement by NMN.

Advertising information and rates: Please call 818/785-1895 and request current rate card. Send all printed material and ad copy to: NMN, P.O. Box 2372, Van Nuys, CA 91404. Closing date for all copy and ad space reservations is the 10th of the month prior to the cover date.

Mailing: The issue is mailed the last week of the month prior to the cover date.

Postmaster: Send address changes to: National Masters News, P.O. Box 5185, Pasadena, CA

National Masters News, P.O. Box 2372, Van Nuys, CA 91404. Phone: 818/785-1895 Fax: 818/989-7118.

> WRITE ON: Please see page 4

NATIONAL MASTERS OFFICERS OF THE ATHLETICS CONGRESS (TAC) TRACK & FIELD

Chairman:

Jerry Donley 1715 Alamo Ave. Colorado Springs, CO 80907 (303) 635-1264

Outdoor Records:

Pete Mundle, 4017 Via Marina #C-301 Venice, CA 90291 (213) 823-8804

Indoor Records and

Indoor & Outdoor Rankings: Haig Bohigian

225 Hunter Ave. North Tarrytown, NY 10591

Indoor Meet Coordinator:

Ron Salvio, Box 116A Englishtown, NJ 07726 (201) 446-4959(d),

Rules Coordinator:

Graeme Shirley 8148 Genesee Ave. #114 San Diego, CA 92122 (619) 455-4440

Chairman: Secretary: 121 W. Sycamore Ave

Bob Boal

Wake Forest, NC 27587 (919) 556-4323 Vice Chairman Men: Charles Des Jardins 5428 Southport Lane Fairfax, VA 22032 (703) 250-7955

Vice Chairman Women:

Ruth Anderson 1901 Gaspar Drive Oakland, CA 94611 (415) 339-0563 (h) (415) 422-5554 (0)

Outdoor Meet Coordinator:

Bruce Springbett P.O. Box 1328 Los Gatos, CA 95030 (408) 354-7333

Secretary-Treasurer: Al Sheahen

P.O. Box 2372 Van Nuys, CA 91404 (818) 785-1895

Law Coordinator:

4223 Palm Forest Dr. Delray Beach, FL 33445

Women's Coordinator: Christel Miller 1740 Grandview Ave. Glendale, CA 91209 (818) 843-2139

Multi-Events Coordinator: Rex Harvey

3815 Lincoln Place Drive Des Moines, IA 50312

Haig Bohigian 225 Hunter Ave.

Stewart Daniel

-LONG DISTANCE RUNNING -

Championships Carole Langenbach 4261 S. 184th Street Coordinator: Seattle, WA 98188 (206) 433-8868 Treasurer:

5004 Glen Cove Pkwy. Bethesda, MD 20816 (301) 229-8391

Road Records & Rankings: Basil & Linda Honikman TACSTATS 7745 S.W. 138 Terrace Miami, FL 33158 (305) 255-1405

Weight Events Coordinator: Chuck Klehm 1218 North Route 47

Woodstock, IL 60098 Race Walking Coordinator: Bev LaVeck 6633 N.E. Windemere

Seattle, WA 98115 Awards Coordinator:

Site Selection Coordinator: Max Goldsmith

481 Marcus Lewisville, TX 75067

Regional Representatives: East:

N. Tarrytown, NY 10591 (914) 631-1547 Southeast:

3357 N. Napoleon St College Park, GA 30337

Phil Benson Box 2287 Ocean, NJ 07712 (201) 531-4156

Nominating Committee

Chairman: John Woods, Neils Pt. Rd. Harpswell, ME 04079 (207) 725-8006

Midwest: Dick Green 8059 Rosemeade

Rockford, Il 61107 Mid-America: Jim Weed

11672 East 2nd Ave. Aurora, CO 80010 (303) 341-2980

Southwest: Danny Thiel 1459 Verna St.

New Orleans, LA 70119 (504) 486-8066

West:

Gary Miller 1740 Grandview Ave. Glendale, CA 94705 (818) 843-2139

Northwest:

Jim Puckett 26000 S.E. Stark Ave. Gresham, OR 97030 (503) 667-7354

Championship Stats: Norm Green

405 Curtis Ct. Wayne, PA 19087 wk (215) 768-2480 Awards: Kirk Randall - Men

71 Bromfield St. Newburyport, MA 01950 (617) 463-9677 Ruth Anderson - Women

(address above) Rules Coordinator: George Kleeman 5104 Alhambra Valley Rd

Martinez, CA 94553

let's face it! MASTERS throwers



YOU CAN'T BE

A MAC WILKINS AN AL FEUERBACH A TOM PETRANOFF A WILLIE BANKS or A YURIY SYEDKH

But—THEY CAN TEACH YOU TO BE THE BEST THAT YOU CAN BE

These VIDEO TEACHING TAPES feature some of the most accomplished throwers in the great history of Track & Field. The teaching techniques have been hailed by peers as the best, and one has received international awards for its excellence.

MAC WILKINS' Gold Medal Discus



"I consider this video training program to be one of my finest achievements in 20 years with the discus." It is a unique instructional package that teaches the mechanical, physical and mental aspects of discus throwing for young and old alike. In addition to my demonstrations, you

will learn from studying the techniques of such discus greats, past and present, as L.J. Silvester, Wolfgang Schmidt, Imrich Bugar and Luis Delis with my "voice over" instructional comments. The program contains nine sections: 1. The Throw Part I; 2. The Throw Part II; 3. Drills; 4. Rhythm; 5. Advanced Technique; 6. Visualization; 7. Troubleshooting; 8. Conditioning; 9. Motivation.

"I have found that Masters throwers can be as dedicated to their own pursuit of excellence as youngsters and established competitors. That is why I felt this training program would be of great help to you Masters competitors. Join me in your quest to be the best that you can be."

YURIY SYEDIKH'S SyberVision Hammer Video



East meets West. This one-of-a-kind video teaching tape combines hammer techniques of the East with the latest learning technologies of the West. Emphasis on the basics of the hammer throw takes the mystery out of the event. Instructions cover the 3 turn throw. Featured model,

tions cover the 3 turn throw. Featured model,
Yuriy Syedikh — USSR. Winning Hammer Ways was
produced by SyberVision wiith Ed Burke (widely renowned
U.S. Olympian), Stewart Tougher and Dr. L. Pataki acting as
technical advisors and directors.

TOM PETRANOFF'S Javelin Video



A video encyclopedia of the javelin throw covers complete instructions on: Drills...Weight Training...Conditioning...Pliometrics...Throwing Technique and Mental Preparation. Your instructor is Tom Petranoff, one of the world's finstiller and instructors of the investment of the inv

est competitors and instructors of the javelin throw. In 1983, Tom threw to a World's Record of 327' and in 1986 threw to a World Best, 280' (new javelin) and was ranked #1 in the world.

COMBINATION DISCUS & SHOT

With both teaching cassettes combined into one tape, you have over 40 years' competitive experience by Wilkins and Feuerbach in approximately one hour of instructional viewing and learning. If you follow the pattern of most throwers, you are probably learning and competing in both the discus and the shot. This is your opportunity to be taught both events by two of the best ever competitors and achievers... and at a savings over the cost of two individual cassettes.

AL FEUERBACH'S Basic 70 Foot Shot Putting



"Shot Putting was never a part-time thing with me...it was an obsession." Through a competitive career spanning 22 years and including over 525 competitions in 24 countries, AI was able to experience this event as few athletes have. Every bit of his learning experience is

packed into the video teaching cassette and provides some critical keys to progress for Masters shot putters like you.

You will be instructed by AI, Dave Laut (72' 3"), Olympic Bronze Medalist 1984, 4 time U.S. National Champion and Mac Wilkins (69' 11/2"). Dave demonstrates the rotational style throw and Mac instructs on its technique.

Basic 70 Foot Shot Putting presents the foundation for personal shot putting progress and is potentially as useful to the 40' thrower as it is to the 70' thrower. "I truly enjoyed my many years of experience with the shot. I'd like to share them with you."

WILLIE BANKS' Banks On Triple Jump



Olympian and World Record holder Willie Banks has created a unique video for triple jumpers to help develop the skills and technique necessary to jump far. Anyone, young and old, aspiring to be a triple jumper or to improve their skills can benefit from

this video instructional cassette. The video consists of training aids for coaches as well, including: drills, flexibility, weight training, conditioning and bounding exercises. Demonstrated and narrated by Willie Banks.

COMPLETE ORDER FORM

Send to: MAC WILKINS PRODUCTIONS P.O. Box 28836 · San Jose, CA 95159 (please print)



(please print)	S Lowerth A
Name:	
Address:	
City/State/Zip:	compared at a similar to the state of the
Check ☐ Money order ☐ Visa ☐ Mast	erCard Other
Card No.:	Exp. Date
Please Send:	sic primaring the file through
Mac Wilkins' GOLD MEDAL DISCUS	\$ 49.50
Al Feuerbach's	CONTRACTOR OF THE PARTY OF THE
BASIC 70 FOOT SHOT PUTTING	\$ 49.50
Combination	\$ 90.00
DISCUS and SHOT Videos	
Tom Petranoff's JAVELIN VIDEO	\$ 68.00
Yuriy Syedikh's	1
SYBERVISION HAMMER VIDEO	\$ 60.00
Willie Banks'	\$ 59.95
BANKS ON TRIPLE JUMP	3 09.90
Beta or VHS	SALES THE CHARLE SOUTH THE

Add \$3.50 first class/\$2.50 reg. mail per cassette or coaching session for shipping/handling. California residents add appropriate sales tax.



Address Letters to: National Masters News, P.O. Box 2372, Van Nuys, CA 91404.

1988 NATIONALS

Those who passed up this year's TAC National Masters Championships due to distance or expected tropical heat, missed just about the best-run nationals in 20 years.

Although Orlando came replete with up to 100 degrees and high humidity, as well as torrential rains, which added excitement but did not strike the meet venue, Showalter Field, during major competition hours, the heat diminished during the evening when most of the action took place.

The 920 U.S. masters and submasters in attendance owe a great debt of appreciation for the well-organized, and well-officiated event presented by the Florida Athletic Congress headed by Jimmy Carnes and directed by an unflappable and experienced Nick Gailey.

The track was all decked out with pennants, posters, and flags, which created a festive air.

The highlight of the four day event occurred Saturday evening when ICI Corporation, sponsor of the USRA Masters Circuit, brought nine of the world's top masters middle distance runners to contest the age 40-44 world mile record of 4:16.7. In almost perfect conditions, Ron Bell of Great Britain shattered his existing mark with a winning 4:12.58 as did the other four top finishers. Masters/veterans athletics certainly came of age this night.

Future national championships can

City

look to the Orlando meet as having set the standard for the national championships and can only hope they will do as well.

The marshalls kept all spectators and contestants not in competition off the track and infield, which added to the importance and enjoyment of the event. Warm-ups, for the most part, were on an adjoining field, with the contestants being escorted in groups to the starting line. Once an event was concluded, the participants were ushered off the track.

A digital clock at the finish line gave instant results to both the spectators and participants. The progress of the meet was not delayed by repetitive medal awards ceremonies. For the most part, lap counting was accurate with a few exceptions.

The race walkers, 105 strong, spoke highly of the venue for the 20km walk, a scenic park and lake complete with amplified chamber music along the

The hospitality was excellent with lots of liquid and fruit available both at the track and in the hotel hospitality

A nice program was sold which included a computer listing of the 920 entrants complete with age group, race number, state, and events entered.

Although exhausted after four major track meets, including ours, in close succession, Nick Gailey's crew of volunteer officials performed professionally even though many of them worked all four days of the meet.

In a track meet such as this with nearly 100 heats and finals of the 100m alone, the athletes seldom appreciate the dedication of officials who give of themselves so unselfishly day after day.

For those with the time, Orlando's tourist diversions, such as the Kennedy Space center, Disney World, EPCOT Center, and Sea World, were top drawer and well worth the time.

Florida, with its large senior citizen population and dedication to fitness for all ages, ably demonstrated its willingness to invest in the TAC National Masters Championsips as well as a desire to host the event in the future.

In spite of a grueling schedule and little sleep the preceding week, Meet Director Nick Gailey proved his willingness to bring the TAC Masters into the forefront by meeting with the next year's meet organizers and NMN Editor for about seven hours reviewing the meet and sharing his expertise.

Those who attend the 1988 Nationals will long and fondly remember it.

David H.R. Pain San Diego

As to being a finalist in the National Masters Championship M45 800 in Orlando, it was a pleasure to compete but appalling to find out that the original schedule of events had been altered on the final day, and proper notice had not been given.

The schedule stated clearly that the M45 800 was to be run at 9:30 a.m. on August 7, but it was moved up. This inconsiderate schedule change caused serious inconvenience. By not getting to the stadium until 8:50 a.m., I was not prepared to run the race I was capable of although there are no sour grapes here; the better runner won on that day.

> Al Carter Chicago

DON HARRIS

I was greatly saddened when I heard about the passing of Don Harris. I was reading "Write On," and saw Jim Manno's letter. It was quite a shock to us on the West Coast, not knowing that Harris was ill in any way.

I have never been to a big masters meet of any kind without seeing Don there; from indoor and outdoor Nationals to world meets.

Like Jim, I would like to comment on Don's sense of humor and quick wit. At the World Games in Puerto Rico, Don, his brother Oscar and a Continued on page 19



Former schoolboy wonder Gerry Lindgren, 42, is about to cross the finish line in the Kailua (Hawaii) 4th of July 10K Classic as winner of the 40-44 division. Lindgren clocked 33:04. A week before, Lindgren captured the 40-44 division of the Maui Mile in 4:42. "I still have a 4-minute mile mind, but I've now got 5-minute mile legs," he quipped. Photo by Mike Tymn

12 Join **NMN Sustainers**

Each month NMN publishes a list of "sustainers," those who help support the National Masters News and masters athletics by making contributions. These extra funds allow us to publish more photos, deeper results, an in-depth schedule section, and more.

Special thanks this month go to several: Jack Greenwood and James Erwin, who each generously donated \$50; Albert Cruzado, who made his third donation in three months; and Charles McMahon, who has donated several times in the past and again generously donated \$50. Other donators are listed below. Thanks go to all.

Bill Clark Tim Dyas Edward B. Curran Frank Kishi Robert J. Davan Donald McWhorter Keith Davis Elizabeth Pettersen

NATIONAL MASTERS NEWS ubscription Form The National Masters News is the official world and U.S. publication for Masters track & field, long distance running and race walking. It contains information you can't get anywhere else. It's a bargain at 12 issues a year for only \$18.75. Subscribe now. Add postage per year: Payment enclosed □ New + \$ 8 1st class (USA, 1 year, \$18.75 Renewal ! Bill me later 2 years, \$35 Mexico & Canada) _as a contribution 3 years, \$50 + \$ 15 air mail (foreign) to your work Name Address

State

Or call:


818-577-7233

Send to: National Masters News

P.O. Box 5185

Subscription Dept.

Pasadena CA 91107



Congratulates all the Masters
who took part in this year's
National TAC 10K Men's and Women's
Masters Championship
in Asbury Park on August 13, 1988
A special salute goes to the TAC Winners

MEN

40-44 Larry Olsen 45-49 Mike Heffernan 50-54 Bill Olrich 55-59 Norman Green 60-64 Howard Rubin 65-69 Anthony Napoli 70-74 Ed Vuolo 75-79 William Brobston 80-84 Ed Benham 85 + Max Popper


WOMEN

Jan Harry	Hidi regar garal aux -
40-44	Barbara Filutze
45-49	Christine Tattersal
50-54	Zofia Turosz
55-59	Toshiko d'Elia
60-64	Edith Farias
65-69	Becky Yencharis
70-74	Pearl Mehl
	15.美性,于"急

JCPenney

Sponsored by:





Horace Ashenfelter: Still Taking Life's Barriers in Stride

he gold medal won by Horace Ashenfelter in the 1952 Olympic steeplechase won't be found hanging over the mantel. He keeps it in a slightly less prominent place - his sock drawer.

"It's usually there," Ashenfelter says by phone from his home in Glen Ridge, N.J. "But for the last three months it's been out in Michigan with one of the grandchildren. She wanted to take it to show 'n tell. That's all it is. It's got a lot of intrinsic value, of course, but I don't keep it on the wall. I've got an attic full of trophies. That's all in the past."

Ashenfelter, a 29-year-old FBI agent, wasn't given much of a chance in the Helsinki Summer Olympics. Although he had won the 3000 steeplechase in American record time of 9:06.4 at the Olympic tryouts that year, Ashenfelter was a definite underdog. Vladimir Kazantsev of the Soviet Union, the world-record holder at 8:48.6, was undefeated in the event and a strong favorite. Even after Ashenfelter won his heat in Olympic record time of 8:51.0, there were few who gave him a chance against the

In the final, Ashenfelter moved up to share the lead with Kazantsev on the third lap of the 71/2 lap event, which involves hurdling four barriers and clearing a water jump on each lap. The two continued nearly abreast of each other until the final lap when the Russian moved to the front. Ashenfelter battled back and went ahead off the final water jump. He pulled away in the stretch to defeat Kazantsev by 6.2 seconds in world-record time of 8:45.8.

"I sped up going to the last water jump," Ashenfelter was quoted after the race, "and when Kazantsev stumbled coming out of it, I really laid it on. I hit the last hurdle with my leg. It threw me off balance, but I was going so fast, I knew I was all right."

It was the first Olympic victory by an American at a distance over 800 meters in 44 years. No American had won the steeplechase since James Lightbody at the 1904 Games. No American has won it since.

Ashenfelter won the Sullivan Award as the nation's outstanding amateur athlete in 1952. That was at a time when runners were truly amateurs. Unlike today's athletes, Ashenfelter had to fit his training in between job and family responsibilities. "I was in the FBI then and had two kids," he recalls. "Much of my training was after work. About two nights a week I'd try to get out for a good hard workout before dinner. I'd do repeat half miles or repeat three quarters or miles, run one, walk one. You know, you do three miles like that and you bust your butt.

"The other nights I'd get out as late as 9:30 or 10 o'clock after we put the kids to bed. You could do only so much. I guess I was running an average of five to six miles a night, no more than that. I don't think I ran 30 miles a week, but it was quality work."

The oldest of four children born to Horace (Jr.) and Martha Ashenfelter, Pennsylvania farmers, young Horace III lettered in football, basketball, and baseball while also running the mile and high jumping during his high school years in the Collegeville, Pa., area. His best high school mile of 5:20 gave no indication of the success to

After serving as an aerial gunnery instructor during World War II, Ashenfelter enrolled at Pennsylvania State University. He captured the IC4A outdoor 2-mile championship in 1948 and 1949 and the NCAA 2-mile championship in 1949. The following year he won the AAU 10,000 title, the first of 13 indoor and outdoor AAU championships. He ran his first steeplechase in the 1950 AAU championships, finishing fifth, but won the event the following year.

After his victory in Helsinki, Ashenfelter continued competing while representing the New York Athletic Club. At the 1954 Millrose Games, he broke Paavo Nurmi's 29-year-old 3000 indoor record with an 8:17.7 enroute to victory in the 2-mile. At the NYAC Games that year, he erased Fred Wilt's 2-mile mark by two-tenths of a second with an 8:50.5 clocking.

In the 1956 Olympic Games at Melbourne, Ashenfelter duplicated his 1952 qualifying time of 8:51.0 in his heat, but it was not fast enough to make the final. He retired from competition shortly thereafter.

Now 65, Ashenfelter is employed as marketing manager for a metallurgical company. He says he has no immediate plans to retire. Carrying 152 pounds on the 5-91/4 frame that supported 128 pounds in 1952, Ashenfelter runs three to four miles every other day for fitness. But he has raced as part of his company team in the Manufacturers Hanover Corporate Challenge the past few years.


"I ran 24:21 for 3.5 miles the last time," he said when asked how fast he now runs. "The time before I broke 24. That's not really a good gauge, because you're running with 4000 or 5000 people. For older guys, it's sort of herky-jerky running trying to make your way through the crowd. I don't think I went past the starting line until 30 seconds had elapsed."

Pressed to find out what kind of shape he's really in, Ashenfelter mentioned that he ran the 3.25-mile Ridge Run in his hometown in 21:30. "I would say I probably run miles in about 6:30. I don't really pay that much attention to it."

Is he recognized when he turns out for one of those rare races? "Not really," he replies. "One or two people will recognize the name. Which is good, actually. I prefer not to be recognized."

Has he considered getting serious about masters track? "I don't want to. I'm afraid to. I'm too competitive. I have one big heel spur and I can only do so much as far as training goes and I know damn well I can't train hard enough to get into the kind of shape I'd want to get into. And I'd have to stop drinking beer.

"I've got plenty to keep me occupied. I've got four kids and eight grandchildren now. Three of the boys and I played golf today. We have a lot of fun that way. I hunt, play tennis, do a little gardening. I have a busy enough life." □



In 3000-meters steeplechase Horace Ashenfelter of US leads, in early going...



...favorite Kazantsev of USSR, leads later in



..Ashenfelter recaptures front position on final water jump...



and wins alone, first US victory in this event in all Olympic annals.

Judy Greer Wins Women's 5K in Florida

by JOHN BOYLE

On July 16, a small group of lady runners gathered in Deland, Fla., for a celebration of women's running in the Women's Distance Festival 5K.

The concept of a nationwide series of road races for ladies originated in 1980 to being attention to the fact that, at that time, women were only allowed to run 3000 meters in the Olympics. The series certainly contributed to the fact that we now have women's distances, including a marathon.


The Road Runner's Club of America, in conjunction with Brooks Shoes, supported the race which saw Judy Greer (18:49) of Orlando run away with the win. Greer, a 41-year-old mother of four (youngest 1½) took the lead from open runner Jill Bates shortly into the first mile and was 30 seconds ahead when she passed two miles in 12:03.

Greer's taking the overall title opened the master's crown to Pat Beidelschies (41, 22:12). Anna Rush, who just recently-turned 60, took the



Judy Greer was the overall winner and first master in the Women's Distance Festival 5K, DeLand, Fla., July 16.

Grand-masters title with a classy 26:48.
An early start and a shady route fur-



Pat Griffin (67, 33:20) was the oldest runner and first W65 in the Women's Distance Festival 5K, DeLand, Fla., July 16.

Race Date Change

Jack Dowling, Race Director for the National Masters 20K Championship, announces a new date. This event is now scheduled for November 27 at 9:30 a.m. in East Meadow, N.Y. Preregistration is not required. Call 516-579-7466.

North Carolina Meet Draws 108

by JIM SAXON

THOMASVILLE, N.C. — One hundred and eight athletes took advantage of perfect Carolina weather to compete in the second edition of these championships held July 23-24 on the fast Thomasville High track.

World champion M40 sprinter Thad Bell showed he was ready for the Nationals with a sprint double in 11.00 and 23.34. Jerry McCorckle, M30, another favorite in the Nationals, equaled Bell's feat with a double of his own in 10.90 and 22.76. McCorkle then added a N.C.-resident state record

long jump of 23-51/2.

Mark Williamson soared to 6-9 in the M30 high jump. Glen Turner, M30, with a 45-2½ triple jump, and Charles Strode, M35, at 15-3 in the pole vault, also posted noteworthy marks.

Bob Conroy, M35, hurled the javelin 196-6, while Bob Green, M35, had a strong throwing double with a put of 41-1 and a discus spin of 120-6. A field of 16 5K walkers was led around the track by Ray McKinnis, M45, in 24:40. After the walk, McKinnis took a tenminute break, then clocked a fine 19:07 5000 for a tough distance double.

Jorgenson Age-Graded Winner

Johnson Wins \$1000 in Deseret News Race

by TERI INGRAM

In the July 25 running of the Deseret News Marathon, Salt Lake City, Claire Johnson (43, 3:16:01) won herself \$1000 by finishing second female overall of 366 finishers in the race. Johnson took the masters division by 35 minutes. No male master was within the top ten finishers. Top master was Charles Nak, 41, with a 2:49:07. He was out of the money, however, since prize money was only awarded in the open category.

On an age-graded basis, top winner would've been Darryl Beardall (51, 2:53:37) who finished with an 81.3% of his age-graded standard. Second would've gone to Michael Jarman (49, 2:56:17), who earned 77.1% and third would've gone to J. Garn McBride (55,

3:12:20). Claire Johnson would've finished fifth with a 74.8%.

The big race was in the 10K portion of the day, where 1824 runners competed for \$6000 in prize money, cares and a couple of trips to Hawaii. The masters had to settle for trophies, however, since the prize money was again limited to the top ten overall. First Masters were Marilyn Rasmussen (46, 42:20) and Scott Bringhurst (40, 32:39). An excellent performance was turned-in by Gaylon Jorgensen, who, at 59, won his division by four minutes with a 35:02.

On an age-graded basis the big winners would've been Jorgensen (91.2%), Emmett Parker (63, 38:07, 88%) and Richard Greene (46, 33:39, 87.5%).

Gage Nears Burke's Record in Montana

by JERRY WOJCIK

Submasters and masters competitors made up a large portion of the Montana Big Sky State Games held in Billings on July 16-17.

Hammer thrower Tom Gage was near Ed Burke's M45-49 U.S. record of 198-5 with a 195-10 throw.


Multiple winners included Mark Ma-

jerus, who took the M40 400 (57.4) and 800 (2:14.6).

Dale Arthun (28:38.2) and Jean MacInnes (33:34.4), both 45-49, posted the best 5000 walk times of the day.

Don Poole, M45, of Belgrade led all masters javelin throwers with a 173-11.

Manuel White, M70, had notable marks in the shot put (38-0), discus (118-3), and javelin (119-10).





Gary Miller: "The Key is Technique"

ow does a 140-lb. weakling become a world record holder in the decathlon? According to 50-year-old Gary Miller, it's easy: technique. "As a master, I personally have capitalized on both learning the techniques and becoming very strong (through weight training). My approach has been one of being thorough and patient and learning the skills."

At 5-10, 140 lbs., a relatively small size for a decathlete, Miller considers weight training extremely important. "It enhances my performance, prevents injuries, increases flexibility and allows an athlete of my stature to be extremely competitive in the throws. I do free weights or Olympic lifts, squat, power cleans, etc. However, the proper background, instruction and equipment are essential." He adds immodestly, "I believe I have become one of the strongest men in the world for my size!"

The source of his confidence is the endless number of awards and both American and world age-group records which he has earned: he is currently the world record holder in both the M50 decathlon (6031 points) and pentathlon (2976); he held the world record in both the M40 and M45 pentathlon; he was the M50 champion in the 400 hurdles in Melbourne; he was a member of the M35-39 world recordholding 440 relay team in 1976 (43.6); he was California Track and Running News' "Masters Athlete of the Year" at age 45 in 1983; he has held the M45 and M35 world records for 400 meters; the list goes on and on.


His most recent world record in the M50 decathlon came at Cal State

Univ.-Los Angeles on May 27-28 with a 12.0 100; 5.96 long jump; 12.87 6k shot put; 1.65 high jump; 53.6 400; 15.9 110H; 40.78 1.6k discus throw; 3.70 pole vault; 47.14 "new" javelin throw; and 5:00.4 1500.

Taking a glance at Miller's schedule shows how time-consuming training for the decathlon is. Although he only works out 4 days a week, each workout day is extensive. But he keeps it in perspective, saying, "The decathlon is a lot of fun to practice. There is always some technique to be refined and it is never boring! If you aren't hurdling well one day, you may find you're putting well. Therefore, training is usually a fun, positive time!'

Miller ran the 440 and relays in high school and continued to do so at USC, along with the 880, while he attended dental school. He is now a clinician and dental educator and has five children, the youngest of whom is 16. His wife, Christel, is an excellent masters competitor, herself.

"I feel I'm a much more enthused and productive person because of my recreation. I believe I do more for the university (the U. of Southern California, where he teaches) and my patients



Gary Miller, M50, winning the 400 hurdles at the World Veterans Games in Melbourne with a 59.89. Behind him are Colin Shafto (GBR, 61.32), Gunasena Migale (SIN, 61.32) and Chuck Miller (USA, Photo by Will Robinson

because of my good physical and mental health."

With all the non-running events a decathlon consists of, Miller's weekly mileage totals only about 12-15. Before he works out, he runs a mile or a mileand-a-half slowly, does "static" stretches, particularly the Achilles tendon; followed-by what he calls "dynamic stretching," i.e. full range of motion stretches; followed-by drills of high knees, bounding and skipping. To cool down, he jogs 1/2 mile and ices his Achilles tendons.


Miller takes a week off both before and after a decathlon. He also stops lifting ten days before an event and gradually tapers off the track work. "I may spend five or ten minutes reviewing technical skills with each sub-event during the week before the event. I do no explosive exercise whatsoever. After the event, I may jog, stretch or lift lightly near the end of the week. I believe taking the week off before and after makes the decathlon a real treat."

All of his training is done in flats except for the specialty shoes worn for the various throws and jumps. "I do use spikes for serious vaulting. I also feel training poles are very helpful to learn the modern vaulting techniques. In fact, the key to my success is learning the newest techniques for all subevents. Attending clinics has been most valuable."

Miller has been coached by a decathlon coach since 1987. "Prior to that time I pieced together coaching advice, articles, clinics, etc. I now train with five other decathletes and two heptathletes. Four of these athletes qualified for the trials and one has gone to the junior nationals. Nice company!"

Although he has never had any surgeries, he has had problems with "soleus cramps bilaterally," which is cramping on both sides of the lower calf muscle. "I stretch several times daily and in warm-ups I believe it's essential. Icing down after training is strongly recommended and massage has its benefits. The podiatrist also made cork inserts for my running shoes to help relieve stress on the soleus (lower calf)."

Miller's future sights are set, of course, for the 1989 World Championships. "My plans are to be healthy and fit for Eugene. [—Teri Ingram



Gary Miller throws the javelin 154-0 in the decathlon where he set his M50WR. Cal State Univ. - L.A., May 28. Photo by Nils Miller

DAILY SCHEDULE

Monday

3-6 lap warm up; stretching (20 min.); shot (20 min.); long jump approaches (4x); high hurdle workout (each week adding a hurdle and bringing the second and third hurdles in one foot, 2 feet, etc.) 2 lap warm down. Then the weight

Tuesday

Same warm up plus discus (20 min.) and pole vault (45 min.). No weights.

Wednesday

Off Off

Thursday

Friday

3-6 lap warm up and high jump (20 min.) and javelin (20

Saturday

Warm up; pole vault (1 hr.); hurdles (20 min.); discus (20 min.); running and warm down.

Sunday

Total Weekly

Mileage

12-15



Kay Willoughby, 51, winner of the age-graded Dipsea, California run in June

Photo by Gene Cohn

Colun			Exam	aples:
Inche	s Ad Size	Cost	Width	Height
52	Full page	250	10"	13"
39	1/4 page	210	10". 7½"	9%"
26	1/2 page	160	5"	13"
13	¼ page	100	5" 10"	6½" 3¼"
7	1/8 page	60	5" 2¼"	3¼" 6½"
31/2	1/16 page	50	214"	31/4"
179746	APONTE	25	21/4"	1"

2. FREQUENCY	DISCOUNTS (1-year p	eriod)
6 to 12 insertions		15%

3. COMMISSIONS: Agency of

4. SPECIAL RATES

25% discount for race and meet notices. No fre quency discounts or agency commissions.

Net 10 days from billing date.

. CLASSIFIED RATES

50 cents per word. Count name and address as words. Race notices are 25 cents per word. Prepay ment required with copy.

7. MECHANICAL REQUIREMENTS

- a. See display rates for ad sizes.
- b. Photo offset printing.
 c. Negative ok. No mats, cuts or plates.
 d. 2-colors: add \$35.

The 10th of month before date of issue

CIRCULATION February 1987
Paid: 4210 Distribution: 5000
Published monthly. Subscriptions \$18.75/year.

Mail order to: National Masters News P.O. Box 2372 Van Nuys, Calif. 91404 818/785-1895

Mid-Atlantic TAC Masters Games

by JERRY WOJCIK

The Mid-Atlantic TAC Masters Games took place in Ambler, Pa., on June 18.

Greg Marshall was a one-man track club with wins in the M40 100, 200, 400, and long jump. The 200 victory (24.1) came from a tough, eight-man

Oscar Harris and Bert Lancaster dueled in the M60 sprints, with Harris taking the 100 (14.2) and Lancaster nabbing the 200 (28.2).

Sam Huckel, M45, hurried to the

best 800 time of the meet with a 2:09.0.

Kathy Pierce, W40, included a 4-21/4 high jump and a 96-9 discus throw in her several firsts. Claude Hills, M75, also had multiple firsts, including the 100 (16.9) and discus (90-10).

Roger Kamla, M35, topped all shot putters with a 50-31/4, as did Tim Williams among the discus throwers, with a 155-9.

Long-time masters thrower Herb Cantor, 62, of New York set a U.S. single-age record for the 16-lb. shot with a 32-101/2 put. []

Five Years Ago

- 1900 athletes enter V World Veterans Games in Puerto Rico; to avoid cancelling the Games, WAVA tells South Africans: 'stay home."
- Herm Wyatt raises world M50 high jump mark to 6-134.
- Antonio Villanueva, 41, runs record 30:01 in Peachtree 10K.



The men who made running have just turned 40. Far from over the hill, the legends of the sport are going head to head once again joined by the likes of Bill Rodgers, Frank Shorter and others new to the Masters scene. This time it's the ICI/USRA MASTERS CIRCUIT, featuring 13 of America's top races, vying for a \$20,000 Grand Prix style purse in 6 men and women's age divisions, and "ICI-USRA Masters Championship" 1989.

A special newsletter, "The ICI/USRA Masters Report", will highlight Circuit events and profile the new stars of the roads monthly within the pages of "National Masters News" magazine. "Masters Running's 88", edited by some of running's top writers, will serve as the official program of the Circuit and provide in-depth interviews and reports from the exciting Masters scene.

The ICI/USRA MASTERS CIRCUIT is a Series whose time has come. The Legends are back and it's better than ever!

March 12 - Azalea Trail Run 10K Mobile, AL (205-433-3145) May 30 - Cotton Row Run 10K Huntsville, AL (205-881-5807) June 4 - Myrtle Beach Classic 10K Myrtle Beach, SC (919-876-8347) June 5 - Hospital Hill Run Half Marathon Kansas City, MO (913-362-7223)

July 10-Utica Boilermaker 15K Utica, NY (315-797-1310)

August 6-TAC Masters T&F Championship "Legends" Mile Orlando, FL (305-628-8850)

August 13 - Asbury Park 10K Classic Asbury Park, NJ (201-531-4156)

For more information and a copy of "Masters

ICI/USRA MASTERS CIRCUIT

Dean Reinke, Executive Director 1210 Harding Street Winter Park, FL 32789 (407) 647-2918

September 25 - The Great Race 10K Pittsburgh, PA (412-255-2493) August 27-Crim Road Race 10 Mile Flint, MI (313-235-3396)

October 1 - Heartland Hustle 10K Davenport, IA (319-359-9197) October 8 - Capital Trial Run 10 Mile

Raleigh, NC (919-876-8347) October 16 - Stamford Classic Marathon Stamford, CT (203-325-4688)

January 7 - Charlotte Observer 10K Charlotte, NC (704-379-6896)

TBA - ICI/USRA Masters Championship





United States Running Association Masters Circuit

Why Don't They Leave Zola Budd Alone?

ell, they did it. They got rid of Zola Budd. The do-gooders, the liberals, those who goad the consciences of the wicked. They got her. They drummed her out of running.

And for what?

Because she didn't take it upon herself to single-handedly bring about the destruction of apartheid?

No way.

Let's not make any mistakes here. These people responsible for Zola Budd's bashing don't have a decent bone in their bodies. They are not liberals, not even bleeding-heart liberals.

I'll tell you what they are.

They are bullies, They are thugs. They are hypocrites of the first order. They don't care about apartheid or any other kind of oppression. What they do care about is finding a socially acceptable means of shoving people around; beating up on them; and, yes, oppressing them. With Budd, they found a golden opportunity. Being a white South African gave her automatic pariah status. Being a small female made her fair game for any dimwitted goon who could jump in front of her and give her a shove.

Here was a 17-year-old kid who loves to run and found herself as good or better at it than most everyone in the world. The trouble was that the only way she could run with and against her peers was to leave her home and run for another country. You see, a lot of people who should know better think that the way to make a hard-headed Dutchman see things your way is to hit him over the head. Well, they don't call them hard-headed for nothing. All those sanctions, all that disinvestment, all that pressure not only hasn't budged the Boers of South Africa, but it has made them even harder-headed.

Budd was fortunate in that she was technically qualified to become a British citizen and have an opportunity to make an Olympic team. So, she took that route.

If she had only known what she was in for.

All it cost her was her home, her family, her physical safety and damned near her sanity. What she got, from day one, was abuse from beer-swilling goons clear up to Members of Parliament. No one else in the world had to declare his political philosophy to qualify for the Olympics. Of Budd, not only was it demanded that she declare herself but that she do something to end apartheid, something that she was, and is, no more responsible for than

Those who screamed the loudest had the least cause to talk. Who has oppressed black Africans more than the governments of black African nations? Surely, you haven't forgotten Idi Amin, just to name one. But the African states threatened to boycott, again, the Olympics if Budd participated. The IAAF, to their shame, threatened to disqualify the British team if Budd was on it. And the British seemed about to tell Budd that of all the citizens of the Commonwealth, her rights alone were to be revoked. For Zola Budd only, the Magna Carta was repealed. No one ever explained how all this would benefit anyone, let alone those suffering under apartheid.

Statesmen don't use an innocent girl in awkward circumstances to further their high-sounding-but-empty-of-allbut-rhetoric causes. Hypocritical politicians do that.

So, Budd has gone home. The hardheads still run the country, and it's about to blow up in their faces. and the irony is almost staggering. A mixedrace South African Olympic team, including Zola Budd and, say, marathoner Mark Plaatjes, might have done more towards bringing the South African hardliners just a bit closer to the 20th century than all those sanctions have done.

I'm sorry, Zola. You were shafted. Some of us will miss you. Hugh Jones, a marathoner and a gentleman as ever there was, was willing to chance losing his opportunity to go to Seoul as the price of backing your bid to be on the team. So was the great Daley Thomp-

It wasn't enough. The zealots won. Lions 3, Christians 0.

Still, I'd love to have seen a Slaney-Budd rematch in Seoul. Goodbye, Zola. Some of us will miss you.

Sets Two World W35 Records

Larrieu-Smith Eyes Eugene in '89

by MIKE DAVIS

Though her sights right now are on the Olympic Games in Seoul, Francie Larrieu-Smith is looking forward to the 1989 World Championships in Eugene, Oregon.

An Olympian in 1972 and 1976 in the 1500, and now in the 10,000, she is far from retirement. But at 35, she's constantly surprising people by continuing to run.

"The bottom line is I love what I do," she said after finishing second (32:03.63) in the women's 10,000 in the Trials. "I just can't imagine ever retiring at this point in time.

"Actually, when I was in Eugene a few weeks ago for a race, I discovered that the World Championships are going to be there next summer. Masters women start at age 35, so if it works into my schedule, I very well may go to Eugene for the fun of it and compete.

"And why not? Now I'm really happy and I say I'm going to continue to compete - but there's just no reason for me ever to stop."

She had three words of advice -"Follow your heart" - for people wondering whether or not they should continue to run.

"If you want to continue, if this is really what you want, then go for it. You just have to do what make you happy.

"If you're not happy being a runner, and competing, then by all means give it up.

"You need to be running for the

right reasons, not for the money, not for any other reason, just because you love what you're doing."

(Editor's note: Larrieu-Smith's 10,000-meter time in the Trials of 32:03.63 is a new world record for women 35-39, breaking the old standard of 32:43.7, set by East Germany's Charlotte Teske in 1985. Larrieu-Smith also broke Maricica Puica's W35 mark of 15:32.76 in the 5000 with an amazing 15:15.2. She added an American W35 record of 8:56.7 in the 3000.)



Francie Larrieu-Smith, 35, won the women's open race, set a new course record (20:11) and a world's best for 4-miles at the Steamboat Classic, Peoria, III., June 18.

Photo by Paul Nenkrase

Struppeck Sets Javelin Record in Texas Meet

by TIM MURPHY

The 8th Annual Texas Masters Track and Field Championships at Arlington, July 23, drew the largest turn out ever, over 250 entries.

Lurline Struppeck, 41, of Baton Rouge, La., upped her W40-44 national javelin record of 127-0 by a large margin with a 139-3. Fifty-five new meet records were set, and 106 performances exceeded the All-American Standards of Excellence. John Alexander, 68, ran the 400 in 63.2 for a U.S. age record.

There were many multiple winners, including 1987 M45 sprint champion Roy Turner, with wins in the 100 (11.3), 200 (23.4), and 4x400 relay (53.1); Ocie Boyer, M55, returning after suffering a back injury in a car accident, with victories in the 100

(12.6), 200 (26.6), and 400 (59.9); and Dr. Fred White, M75, with meet records in the 100 (15.2), 200 (33.0), and 400 (1:22.9).

The Dallas Masters T&F Club staged the meet, which went smoothly under the direction of Pat Mitchell, who was aided by a support group of TAC officials and volunteers, including Max Goldsmith and his wife; Joe Murphy and Thane Baker (both out of the meet with injuries); and the Roy Turner

Instead of the usual medals, the top three places were awarded sport watch-

In the future, this meet will be scheduled as a tune-up meet two weeks before the National Masters Championships.

Olsen Surprises at Peachtree 10K in Atlanta


As Larry Olsen, the masters winner in the Peachtree 10K, was crossing the finish line in the July 4th race in Atlanta, the announcer gave his name as Bob Schlau.

Confusing? Not to Olsen, an uninvited, last-minute entry, who, after suffering a bee sting that affected his calf muscle in a marathon several weeks before, decided to show up to see what he could do despite the setback.

What he did was to defeat Schlau, the expected masters winner, by 13 seconds with a 30:49. Olsen, not bothered by the hills, which he is used to in Boston, where he runs, pushed to the lead after Cardiac Hill and took advantage of the final downhills. Barry Brown finished third, and last year's winner, Mick Hurd of England, finished ninth.

Barbara Filutze, 42, of Erie, Pa., last-year's runner-up to three-time winner Priscilla Welch, who did not show this year, had little trouble winning by more than two minutes.

Comfortably familiar with the course, Filutze, owner of the U.S. W40 record in the 10K (33:41), relaxed on the downhills and glided to a 35:57 victory.



by ART AFREMOW

A quintet of indomitable and renowned age-80 + athletes—Dr. Collister Wheeler, 95, Portland, Oregon; Buell Crane, 88, Twin Falls, Idaho; Earl Salisbury, 84, San Diego; Lew Thorne, 83, Pendleton, Oregon; and Marilla Salisbury, 80, San Diego—led the way, as well over 200 competitors vied for TAC Northwest Regional Masters titles at Mt. Hood Community College, Gresham, Oregon, July 22-23.

Records were set on a wholesale basis. Jim Vernon, 71, West Covina, Calif., broke his M70 world pole vault record of 10-0 by three inches. Crane shattered his own 85+ world high

jump record of 3-8½ by 2½ inches, and broke or established age-88 world records in the discus, shot put, hammer, javelin, and long jump. Marilla Salisbury established W80 world records in all the metric flat races from 100 through 3000, and set a U.S. W80 record in the javelin. Wheeler established M95 records in the discus, javelin, and long jump.

Not listed in the official results, Leon Joslin, Seattle, spun the 2k discus to an age-76 world record of 72-5.

An incredible 68 meet records were broken or established, and three meet records were equalled on two ideal warm, cloudless evenings.



Payton Jordan and John Satti prepare to start the 100 Meters at the PAC/TAC Championships, Los Gatos, Calif., June 11, Jordan won the M70 in 13.18.

Photo by Huel Washington

Null, Dicker, 10K Walk Champions

from GENE DIX

A field of 69 masters walkers gathered at Niagara Falls, N.Y., on July 9 for the TAC National Masters 10K Racewalk Championships, held along with the senior men's national championship. The masters walkers represented 19 clubs from the U.S. and Canada.

The overall masters winners were Gary Null (40-49) of New York in 48:56, and Lois Dicker (40-49) of Maryland with a 59:52.

The 50-59 division winners were Jan

Roos of Canada with a fast 50:13, and Helen Jo Hickman of Washington, D.C., in 64:56.

Harold Wright of Colorado and Lavonne Hottensmith of Ohio won the 60-69 races in 62:58 and 71:51, respectively.

Max Gould, like Roos a resident of Toronto, won the M70-79 contest with an excellent 61:31.

First overall were Dave McGovern (44:04) and Sue Klappa (57:27). The total field numbered 124.

Rodgers Takes Midnight Madness from Loudat

"Boston Billy" Rodgers clocked 31:06 to claim a one-minute victory over Web Loudat of Albuquerque in the rain-dampened 16th Annual Midnight Madness 10K in Ames, Iowa, on July 19. Frank Shorter, the 1972 Olympic gold medalist, coming off foot surgery, was third in 32:42.

Rodgers opened up a 30-second lead on Loudat at the half-way point as part of his strategy, "I can't kick with Web. The last time we raced (the Myrtle Beach 10K in June), I beat him only by five seconds, and he was gaining on me at the end."


Rodgers earned \$3000, while Loudat got \$2000.

The 10:00 p.m. race capped off a frenetic day for Rodgers. After a clinic in New Jersey on Saturday morning and an easy five miler, he flew to Des Moines, arriving in the late afternoon.

Why Not Try the Tulsa Run?

When you're planning your fall races, plan on the Tulsa Run October 29th. In it's 11th year, the Tulsa Run is one of America's great road races. Come see why!

- ★ An improved 15 km course that's even faster!
- ★ Prize money of \$25,000.
- * An ARRA circuit race.
- * 12,000 runners including 2 km fun run.
- * Custom awards in age groups to 70-and-over.
- ★ Complete results within 30 days.
- * A scenic run along the beautiful Arkansas River.
- * Special guest Dr. Kenneth Cooper.
- * 3,000 children running for their schools.
- + A world-class race in a friendly atmosphere





(44:33, above) and Nancy Tinari (49:59).

Write or call Tulsa Run '88 for entry: One Williams Center P.O. Box 2400 Tulsa, OK 74102

(918) 588-2431



Pagliano's Podiatric Pointers

THE FOOT BEAT

by JOHN W. PAGLIANO, D.P.M.

Anterior Compartment Syndrome

ne of the most misdiagnosed and little understood running injuries is Anterior Compartment Syndrome or Lateral Shin Splints. This is a condition which produces pain on the *outside* of the shin area rather than the more common shin splint which occurs on the *inside* of the lower leg.

This condition is usually caused by interval training, speed workouts, running down hill, or running on the toes.

All these conditions can overload the Anterior Compartment Muscles and cause pain and swelling along the associated tendons.


Rest is the primary treatment. If the condition is mild, switching to a good, supportive training shoe is essential. Avoid any type of down-hill running or interval training until the condition becomes asymptomatic. At this time, a good stretching and strengthening pro-

gram of the Anterior Muscle Groups should be attempted.

If the condition has become chronic, a fasciotomy may be performed to allow more room for muscle swelling in the compartment.

If this condition is suspected, it may be worthwhile to have an x-ray of the lower leg to rule out stress fracture.

(Dr. Pagliano is a runner and a podiatrist in Long Beach, California. He is a member of the American College of Sports Medicine. If you have a foot, ankle or achilles question, write to Dr. John Pagliano, The Foot Beat, NMN, Box 2372, Van Nuys, CA 91404.)



Coaches Tracy Smith (center) and Skip Stolley (right) award Dan Henderson (30:08) first place in the M45 division of the Mammoth Athletics Camp 4-Mile X-C run. The run was held July 30 at 9000 ft. altitude to cap off a week of running camp.

Photo by Teri Ingram

Miller Captures World Record in Pentathlon

by SCOTT THORNSLEY

Gary Miller, 50, of California, still celebrating his recent world record of over 6000 points in the National Masters Decathlon Championships, had even more to celebrate, as he won the M50-54 TAC National Masters Pentathlon Championships with 2976 points, beating his own M50 world best of 2781, set last December in Melbourne. This year's Championships were held in Emmitsburg, Md., on June 26.

Miller shared the best javelin throw of the day with Andy Miller, 30, of Connecticut, with a throw of 51.70/169-7, and had the fourth best long jump with a 6.13/20-1½. Final results indicated that Miller would not even have had to score in the 1500 to win the title.

Other titles were not as easily decided. Jeff Watry, 33, of Virginia, and Meet Director Scott Thornsley, 36, of Pennsylvania had to wait until after the 1500 results were tabulated to find out they had won their respective agegroup championships. Both had toed the 1500 start in third place, but each then won titles with a margin of 90 points, demonstrating that consistent scoring is the key to multi-event victories. Watry won only the 1500, while Thornsley could not claim even one individual event.

Rex Harvey, 41, of Iowa, bested Ken Brinker of New Jersey by only 46 points. Brinker, current world M40 champion in the high hurdles, was competing in his second pentathlon and held back in the 1500 too long, which may have cost him his first national multi-event title. Harvey's experience was aided by a day's best discus throw of 40.56/133-1.


Tom Cronan, 46, of Tennessee wore his competition down before reaching the 1500, with earlier marks so superior that his competition withdrew from it.

George Taylor, 57, of Delaware; Boo Morcom, 67, of New Hampshire; and Claude Hills, 76, of Pennsylvania also relaxed and did their best without competition. Gil Gonzalez, 75, of Puerto Rico started with Hills but pulled out after the long jump. Both Harvey and Hills established American age records.

It was with much sadness that the meet started with the announcement that Don Harris, M60, had recently died. A fine competitor, Don was always ready to congratulate a winner, console a loser, and thank the meet director. The sport will be the less for his absence. Oscar Harris, 64, of Pennsylvania persevered through the day and accepted his M60 national title in honor of his brother.

California's only sanctioned NORTHERN CALIFORNIA SENIOR GAMES (50 years and older) presents on September 17, 1988 TRACK AND FIELD U.C. BERKELEY EDWARD'S STADIUM These are preliminary qualifiers for the National Senior Entry Form Entry Fee \$10 (first) (age) Name: (last) (city) (zip) Home Phone: Business Phone: Entry deadline: Sept. 12, 1988 DISCUS RUNNING LONG JUMP JAVELIN SHOTPUT 2 MILE RACE WALK RACES: 50 METERS 400 METERS 100 METERS 1500 METERS 200 METERS 5000 METERS Oakland Office of Parks and Recreation 1520 Lakeside Drive Oakland, CA 94612-4598 or call (415)273-3896

September, 1988



Gina Faust, 51, of Thousand Oaks, Calif., the featured runner in the Not Over The Hill 8K, Providence Point, Wash., July 17, leads the pack on her way to the women's first overall (32:17) in the

Hill Breaks Shot Record in Midwest Regionals

The Midwest Regional Masters Track and Field Championships, held in Elmhurst, Ill., on July 24, produced 60 All-American Standard of Excellence performances and an American age-group record.

In the shot put, Ed Hill broke Carl Wallin's M45-49 record of 53-7 with a 55-2 toss.

Archie Messenger, M65, registered his best times in four years with nearnational marks in the 800 (2:26.9) and 1500 (5:00.6).

Rachel Lyga, W50, had an outstanding day, including a 91-4 javelin mark and a 25-1/2 shot put.

Arling Pitcher, who has a pending world record of 5-4 for M85 pole vault,

National Masters Road Mile Championships

Rick Kleyman, M45, of Plymouth, Minn., recorded the best time (4:44.0) in the U.S. TAC National Masters Road Mile Championships in Hibbing, Minn., on July 23. Robert Wagner, M40, followed in 4:44.8 for second.

John Keston, 63, of Bemidji won the M60 race in 5:18.2, a course record. Ann Day, W40, of Willmar, Minn., was the first W40-and-over in 5:47.0.

Third Annual Not Over The Hill Run on July 17. The 1987 champion, Ray Hatton, 56, of Bend, Oregon again finished first with a 27:42, toppling the

ISSAOUAH, Wash. - Two national records fell at Providence Point's

course record of 28:10, which he set last year, and breaking the U.S. M55 8K record of 27:54, held by Jack Angel since 1982.

Gina Faust, the featured runner for the Not Over The Hill Run, set a course record for W50-54 with a 32:17, beating last year's record by 1:06. Faust, 51, was 21st of 255 finishers.


"I thought it was a challenging course," commented Hatton. "But my strength is on the downhill and that's where I pulled away from my competition."

Hatton and Faust each received \$500 for being the winners overall and \$75 for being division winners. More than \$3000 was awarded to forty runners.

Spokane resident June Machala, 57. was the winner of the W55 division. The winners of the 60-64 divisions were Boyce Jacques, 61, of Reno, and Billie Murphy, 61, of Tacoma. Jack Kerr, 65, of Bellingham, Wash., and Alyce Lindberg, 67, of Leavenworth, Wash., placed first in the 65-69 races.

The winners of the 70-74 contests were George Boulden, 72, of Spokane, and Josephine Hess, 70, of Selah, Wash. The two oldest participants won their 75-79 races: Mel Shine, 79, of Layayette, Calif., and Helen Stout, 78, of Seattle.

The theme of the Not Over The Hill Run is "Run for the Next Generation," and each year a children's non-profit organization receives the proceeds from the entry



Ray Hatton, 56, of Bend, Oreg., sails across the finish line of the 3rd Annual Not Over The Hill 8K, Providence Point, Wash., July 17, with a winning time of 27:42, an M55 U.S. record, in the 50 + event. Photo from The Fearey Group

fees. This year, nearly \$3000 was raised for Seattle's Ryther Child Center.

The race is sponsored by Providence Point, a senior adult community which promotes an active senior lifestyle. The race is the West Coast's largest sanctioned 8K for runners age 50-and-over. "There are many races which focus on masters but not necessarily older masters," said Hatton. "When the older masters runners get the attention, it makes is special."



equaled his official world best of 5-0.

runners achieved All-American status.

The best contest of the meet came in the M40 800, in which six of the seven

National Masters Championship



CALIFORNIA INTERNATIONAL MARATHON

DECEMBER 4, 1988



FOR ENTRY SEND SELF—ADDRESSED, STAMPED ENVELOPE TO CALIFORNIA INTERNATIONAL MARATHON . P.O. BOX 161149 . SACRAMENTO, CA 95816 PHONE: (916) 447-2786




PROFICE

The Reverend Howard Knox: Often on Sunday

oward Knox says he's competitive but not a competitor. At the same time, he runs for health and fitness but is not strictly a fitness or fun runner. "I'm a clock runner," says Knox, a 68-year-old semi-retired Lutheran minister from Kenosha, Wis. "I shoot for a certain time and try to maintain the pace necessary to do it. I want to do the best I can for the moment, but I'm not going to kill myself getting ready for it. It isn't that important."

Knox had just finished a 20:30 effort for a three-mile run in Mililani, Hawaii, leading all those 60 and over. After cooling down, he would be off to give a Sunday morning sermon in a nearby church where he was filling in for a vacationing pastor.

"I'm not a conservative theologian, one who takes the Bible literally," he responds when asked about running on the Sabbath. "I think a day of rest each week is essential for the body, but it doesn't have to be Sunday. It's common sense more than the Bible."



Reverend Howard Knox competes in a 3-mile run in Mililani, Hawaii. Knox was first M60+with a 20:30.

And, no, Knox doesn't feel that competition is contrary to his Christian teaching. "It's doing the best you can with your body and training. It's challenging yourself."

Knox hasn't always been a casual competitor. At the University of Wisconsin, he was a member of the cross-country and track teams from 1937-40. As captain of the cross-country team during his senior year, he finished 11th in the national championships in Lansing, Mich., and earned All-American honors. On the track, he recorded a 4:23 mile and a 9:25 two-mile, very respectable performances at that time.

"The big difference is that in those days we didn't think of distance as being distance as we do today," he says. "It wasn't until Peter Snell and the boys came along that things began to change. I often wonder what might have been had we used the training techniques and equipment available to runners today."

Knox recalls that the long run of the week was a six-mile jog on a golf course. The quality workout was three halves in 2:15-2:20 with a half-mile jog between each one. "We were seasonal runners — cross-country in the fall, mostly on golf courses, and the track during the spring," he continues. "We never ran on the roads."

After graduating with a degree in agriculture, Knox served with the Navy in the South Pacific during World War II. He then returned to Wisconsin as a 4-H Club agent before entering the seminary and being ordained at the age of 35.

"It wasn't popular to run back then," he says, "but I've always been a fit person. I did a lot of biking, walking, tennis, and golf. I didn't get into running again until 1978. My brother Merle suggested I try it, said it would give me better results than golf. I read (Dr. Kenneth) Cooper's book and the Canadian program, listened to them, listened to my own body, and came up

with a program that I have found good."

Knox's routine calls for running three to five miles every other day at about 7:45-mile pace. "I find that if I run two days in a row the recovery is not there. I need rest as much as I need work."

On that very limited training regimen, Knox has recent times of 20:48 for 5K and 43:20 for 10K and usually wins his age group in Milwaukee-Kenosha area races while representing the Kenosha Running Club. He considers 5K his best distance and feels 10K is a bit too long. He has no desire to attempt a marathon.

Asked if he has considered adding to his training load and logging perhaps 60-70 miles a week as some elite runners in his age division, Knox responds in the negative:

"I've been real thrilled the way it's been going over the nine years I've been running. I've been running the same speed and I'm really happy about that. I have annual physicals every year and come out so good that my doctor



Howard Knox

and I feel that what I'm doing is best for me.

"I'm a pastor, not a runner." □ — Mike Tymn

Gunner Linde Sets 3000-Meter Record

Gunnar Linde of Venice, Calif., who turned 60 on July 14, running in the open 3000 and cheered on by his Santa Monica TC teammates at a Los Angeles School District all-comers

meet at Santa Monica City College, July 29, broke the U.S. M60-64 record of 10:47, set by Bill Andberg in 1975, with a 10:41.6. □

Philadelphia Invitational Heats Up

by PETE TAYLOR

COLLEGEVILLE, Pa. July 16. Sprinters had all the heat they could want — and then some — while distance runners struggled as the Philadelpia Masters conducted their invitational today at Ursinus College under sweltering conditions (102 degree at the end of meet).

Ken Brinker, Jennifer Pinto, Jay Sponseller, and numerous other speedsters put on a show, while some of the throwers and jumpers posted good marks as well. The 41-year-old Brinker, from Flanders, N.J., clocked 14.9 in the high hurdles and followed that with a 51.0 in the 400 and a 22.7 in the 200.

Pinto, a 40-year-old from Brooklyn, N.Y., deadheated with Skipper Clark in the 100 (13.0) and won the 400 (1:03.4) and 200 (27.4). Ocean View, N.J., resident Jay Sponseller, 70, ripped off wins in the 100 (14.4), 200 (30.3) and 400 (1:08.0). Jay downed U.S. Senator Alan Cranston (D-California) in the shorter races, as the Senator ran 16.5 and 37.2.

Former national-level competitor

Bert Lancaster won the M60 100 in 13.0 and 200 in 27.2. Popular New Yorker Marilyn Mitchell, W45, was also quick, running 13.5 and 28.4, while Marilyn Fitzgerald, W50, turned in good times of 14.4, 30.6, and 1:12.9 in the dashes. Robert Williams, M45, was also impressive, running 11.7 and 23.6.

Steve Zander (1:58.9 in the M35 800) was one of several runners who were able to hold their speed for two laps—Adrian Sterrett won the M30 in 2:02.5; Sam Huckle, M45, in 2:06.2; Cliff Pauling, 2:19.1 in M50; Irwin Bernstein, 2:25.4 in M55; and Howie Ward, 3:47.8 in M75.

Several javelin throwers stood out: David Reiss, M40, threw 221-4, as Bob Sing led M35 with 213-3. Claude Hills threw 81-9½ in the M75. In the discus, 56-year-old Virginian Len Olson won M55 (1.5k) with 38.22 and then came back with the 1k implement to set an American single-age record of 45.62.

William Clark (16-8½ in M55) and Vivian Nelson (7-4 in W75) stood out in the long jump, as did William Corsey (20-0 in M35).

Oerter Throws 191-9

Rivadeneyra, Martin Top Athletes in Sri Chinmoy Meet

from BHIKSHUNI WEISBROT


The men's top athlete of the 4th Annual Sri Chinmoy Masters Games at Forest Hills, N.Y., July 23, was Raul Rivadeneyra, 60, of Whitestone, N.Y., with 22 points. Leading the women with 18 points was Jill Martin, 50, of Brooklyn.

Four-time Olympic gold medalist Al Oerter, 51, West Islip, N.Y., led the men's discus with a throw of 191-9 (58.44). His throw inaugurated the Sri Chinmoy Peace Discus throw circle donated by the Sri Chinmoy Marathon Team to the users of Victory Field, the site of the meet.

Other highlights included Dr. Roosevelt Weaver's winning 11.97 in the M50-59 100, and Marilyn Fitzgerald's sweep in the W50-59 division of the 100 (14.27), 200 (30.46), and 400 (1:10.2).

Indicative of the rising standard of athlete were the 16 meet records, including a 4:32 1500 by Witold Bialokur, 53, of Rego Park, N.Y.

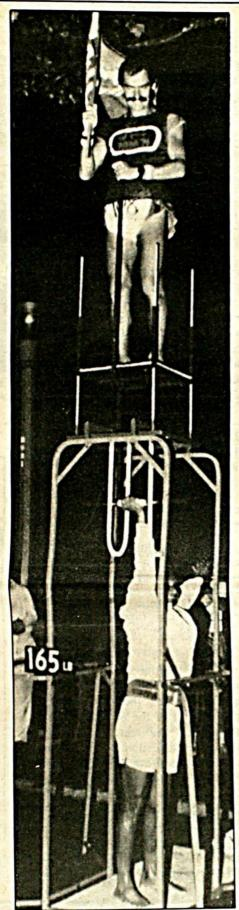
Entrants came from as far as Virginia and Florida.



Four-time Olympic gold medalist Al Oerter, 51, of West Islip, N.Y., displays winning form for a 191-9 discus throw, 4th Annual Sri Chinmoy Masters Games, Forest Hills, N.Y., July 23.

Photo by the Sri Chinmoy Marathon Team

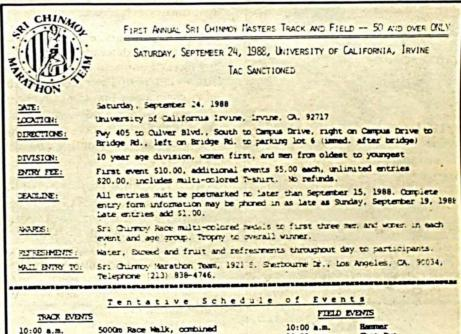




Sri Chinmoy and members of his international marathon team recently sponsored the longest running race in the world - a triple ultra-race event of 700, 1000 and 1300 miles held at New York City's Flushing Meadows Park over an 18-day period. To celebrate a new and phenomenal 1000-mile running record set by Yiannis Kouros of Tripolis, Greece, Sri Chinmoy lifted the champion on a platform to full extension using only his right arm! The total weight raised was 165 pounds, 17 pounds over the 57-year old lifter's bodyweight. Kouros ran the race — the official 1988 International Association of Ultramarathoners World Championships in a phenomenal time of 10 days, 10 hours, 30 minutes and 35 seconds, bettering the former record by one day and 10 hours! Sri Chinmoy, a worker for world peace and leader for peace meditations at the United Nations, lifts weights and sponsors ultra-events as a means of encouraging people to go beyond their own preconceived limits out in parto-1

ATHLETES WHO ENTER A NEW DIVISION THIS MONTH SEP. 1988

	AMULEME (DECIDENCE)	BIRTHDATE	AGE GROUP
	ATHLETE (RESIDENCE) DARLEEN ANDERSON (SPRINGFIELD, MO)	9-21-33	55-59
	HARRIETT BOYD (LAKE MARY, FL)	9- 5-23	
	RUTH CHRISTIAN (CORONA, CA)	9-24-23	65-69
	BETTY CONOVER (WESTFIELD, NJ)	9-25-48	40-44
	DIXIE GRIFFIN(OR)	9- 2-38	50-54
	MAL ANDREWS (CA)	9-11-33	55-59
	R. BAXTER(RALEIGH, NC)	9-15-38	50-54
	LEONARD BEACHLEY (AUS)	9-24-38	50-54
	ALAN BEARDALL (LAKE OSWEGO, ORE)	9-20-38	50-54
	CHARLES BEAUDRY (EDINBURG, TX)	9- 4-18	70-74
	WARREN BLANEY (LOS ANGELES)	9-10-03	85-89
	GEORGE BRACELAND (DREXEL HILL, PA)	9-22-13	75-79
	DON BRODIE (AUSTRALIA)	9- 4-28	60-64
1	HARRY BRYCE (LA JOLLA, CALIF)	9-16-08	80-84
	JOE BURGASSER (PALOS VERDES, CA)	9-13-38	50-54
50	BILL BURKE (SAN GABRIEL, CA)	9-23-18	70-74
	ED CHYNOWETH (INDIANOLA, CA)	9- 1-23	65-69
		9- 2-23	65-69
	ANDREW CRICHTON (MAMARONECK, NY)	9- 1-13	75-79
	RAY EDWARDS (US)	9-21-28	60-64
	CLEM FIELDS (GUY) DAVID FOWLER (SAN DIEGO, CALIF)	9-19-98	90-94
		9-19-98	75-79
	VINCENT GODFREY (LA MESA, CA)	9-22-13	75-79
1	LAWRENCE HARVEY (POTTSTOWN, PA)	9-21-13	75-79
	PHIL HENN (BLANCHARD, FL)	9-21-13	65-69
	KURT HERRMAN (WG)	9-17-23	50-54
CA	RON HILL(GB) ALFONS IDA(WG)	9-20-33	55-59
	BEN MOSTOW (SKOKIE, IL)	9- 5-03	95-99
	VANDOLPH PARISH (MENLO PARK, CA)	9-23-33	55-59
	ROBERT PETERS (CHAPEL HILL, NC)	9- 3-23	65-69
	CHARLES POLHAMUS (FITZGERALD, GA)	9- 1-43	45-49
	PHIL PRESBER (BELVEDERE, CA)	9-18-33	55-59
	WERNER SCHALLAU(WG)	9- 8-38	50-54
1	GEORGE SMITH (CAN)	9- 3-43	45-49
(1.1	PERCY STEPHENS (ESCONDIDO, CA)	9- 6-03	85-89
10	DAVID STEVENSON (PALO ALTO, CA)	9- 6-28	60-64
	TOIVO VIKMAN(FIN)	9-10-23	65-69
	JOHN WALL(BALTIMORE, MD)	9- 6-13	75-79
	HERBERT WORTMANN (WG)	9- 1-23	65-69
	Rudolph Benoit	9-28-32	EE EC
	Mudo i più beno i c	9-20-32	55-59
	Comment of the second of the s	LISZ BERTON	WIND THE COMPANY



TRACK EVENTS FIELD EVENTS					
10:00 a.m.	5000m Race Walk, combined	10:00 a.m.	Benner		
10:45 a.m.	80m Hurdles	10:00 a.m.	Shot Put		
11:00 a.m.	100m Hurdles	10:30 a.m.	Javelin		
11:15 a.m.	110m Hardles	12:00 moon	Discus		
11:45 a.m.	1500m Run, combined	1:00 p.m.			
12:15 p.E.	100m Run	1:15 p.a.	Pole Vault		
12:45 p.m.	Break	2:00 p.m.	Long Jump		
1:15 p.m.	400m Run	2:30 p.m.	Triple Jump		
2:00 p.m.	3000m Run, combined				
2:45 p.m.	200m Run	ALL DESCRIPTION OF THE PARTY OF	THE RESERVE OF STREET		
	OFFICIAL ENDRY FORM (Ple	and the formal street	de la company		
NWE: (Last)	10 Charles and the said	nse Print) (First)	SDATE: LIP:		
ADDRESS:	7 C	(First)	SIMIE: EIP:		
ACCRESS: SEX: P _ M _ T-SHIRT SIZE:	DATE OF BIRTH: S_M_L_EN-L_MOUNT ENCI	(First)	0: (opt.)		
ACORESS: SEX: F M T-SHIRT SIZE: HALL TO: SRI	DATE OF BIRTH:	(First) TY: AZ: DC OSD: \$ thourse Dr., Los Ange	f: (opt.) or EVENTS:		

Vernon Soars While Western Regionals Sizzle

by JERRY WOJCIK

The Western Regional Masters Track and Field Championships, held at California State University-Northridge in the San Fernando Valley area of Los Angeles, July 16-17, were marred by temperatures in the high 90s, heavy smog, and very high humidity. But for the most part, the event, sponsored by the Los Angeles Patriots T&F Organizing Committee under the directorship of Marvin Thompson, LAPOC president, went off well with the help

of quality TAC officials, a host of volunteers, and an "airy" schedule, which allowed competitors ample between events.

The highlight of the first day was a potential world record by Jim Vernon, M70, who pole vaulted 10-2, bettering his mark of 10-0, shared with Carol Johnston of the U.S. Herbert Schmidt of West Germany has a pending height of 10-10.

Earlier, on the first day, Jesus Orendain, M45, posted the day's best 5Km walk time of 27:33, with John Kelly, M55, three seconds back. Joann Nedelco, W45, was minutes ahead of the next woman walker with a 26:37.

In the hurdles, Annelies Steekelenburg, W40, ran the 80m in 13.7. Robert Hunt, M65, did the 100m in 18.67. Richard Katus, M40, decathlon bronze medalist for Poland in the 1972 Munich Olympics, won the 110m in 15:89.


Despite the heat, 800-meter entrants showed up in full force. Nolan Smith, M35, had the best submasters time (1:57.81). In the M45 race, George Cohen, 48, held off Harvey Franklin, 45, 2:02.53 to 2:02.89, in perhaps the best match of the meet. Cliff Bedel took the M50 race in 2:09.05. Robert Culling won from a tough W55 field in 2:21.79.

At the hammer area, Mike Deller, 39, threw a personal best 166-0 to top all throwers. Dan Aldrich, M70, won with a 140-10.

In the pentathlon, Frank Reilly, a new M40, scored 2499 points in between performing other meet chores.

In the 200, Stan Whitley, M40, scorched to a hot 22.91. Gene Harte won the M60 race easily in 27:52. Irene Obera, at the top of her age group at 54, ran 27.67. In the 400, Whitley ran another blazing time of 49.62, and Obera had the women's best of 1:05.87.


The site of the meet, although a popular venue for high school and college meets during the regular season, appeared not in the best of shape at this time of the year. The school's location, in a predominantly residential area, does not provide near-by amenities that out-of-town masters look for, such as reasonably-priced motels, eateries, shops, and places of interest. Beyond the track, there isn't much else. Even CSU-Northridge students recognize this and refer to the campus as "CSU-Nowhere."



Jim Vernon, after an M70 world record of 10-2 at the Western Regionals, Los Angeles, July 16. Photo by Jerry Wojcik



Jerry Siefert, M70, won his division in the Western Regionals, Los Angeles, July 17, with a Photo by Jerry Wojcik 111-3 javelin toss.



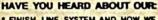
Chuck Coutts, M55, (bottom) emulates world-holder Larry Stuart, M50, in the Western Regionals, Los Angeles, July 17. Same Trojan Masters uniform, same cross-over style (Well, almost!), same check point. The difference? Eighty feet. Stuart finished with a 192-10; Coutts with a 114-5.

Photos by Jerry Wojcik



DECEMBER 10,1988





HAVE YOU HEARD ABOUT OUR:

FINISH LINE SYSTEM AND HOW WE TAKE CARE OF OUR FINISHERS

FLAT, FAST AND CERTIFIED COURSE - 74 FOOT MAX ELEVATION CHANGE

COMPUTERIZED PA SYSTEM - THE SPECTATORS KNOW WHO YOU ARE
WHEN YOU FINISH A MARATHON IN HUNTSVILLE

CARBO SUPPER, CLINIC, FUN RUN, MINI EXPO AND GABFEST ON FRIDAY

84 PAGE INFORMATION BOOK AND 40 PAGE RESULTS BOOK

UNIQUE SYSTEM THAT GETS YOUR FINISH PICTURE TO YOU BEFORE MOST
RACES CAN GET JUST THE PHOTO PROOF TO YOU

COURSE RECORDS: OPEN-2:12:21/2:32:22 AND MASTERS-2:19:37/2:49:34

SPECIAL MOTEL RATES AND FANTASTIC AIR FARE DISCOUNTS - UP TO 85%

AWARDS: SHIRT, CAP, MEDALLION AND CERTIFICATE TO ALL FINISHERS
AND MANY OTHER SPECIAL AWARDS AND PRIZE MONEY

POST RACE SNACK AND EXCITING AWARDS CEREMONY

RADIO, TV AND NEWSPAPER COVERAGE - FREE NEWSPAPER WITH ALL
RUNNERS LISTED, ARTICLES AND PICTURES FRIDAY AT GABFEST

SPECTATOR FLYER, ORIGINAL ART POSTER AND BOOSTER SIGN CONTEST

DID YOU KNOW THAT:

THE ROCKET CITY MARATHON HAS BEEN RATED MANY TIMES IN THE
TOP 10 MARATHONS AND TOP 25 ROAD RACES IN AMERICA

THE WORLD'S BIGGEST AND BEST SPACE CENTER MUSEUM IS IN HUNTSVILLE

THE ONLY MARATHON ON THE PRESTIGIOUS RACING SOUTH GRAND PRIX
HUNTSVILLE HAS BEEN RATED AS ONE OF THE TOP 25 RUNNING CITIES
IN AMERICA

THE HUNTSVILLE TRACK CLUB CONDUCTS THE COTTON ROW RUN 10K ON

MEMORIAL DAY, ANOTHER TOP 25 NATIONALLY RATED ROAD RACE

HUNTSYILLE TRACK CLUB MEMBERS HAVE WON MORE NATIONAL RRCA
SERVICE AWARDS THAN ANY OTHER CLUB IN THE NATION

WE USE MORE THAN ONE THOUSAND VOLUNTEERS TO SEE THAT YOU HAVE
A SAFE FAST AND EN LOYABLE FOR THE NATION TO THE NATION OF THOUSAND VOLUNTEERS TO SEE THAT YOU HAVE

A SAFE, FAST AND ENJOYABLE RACE

IF YOU DIDN'T KNOW THESE THINGS AND ARE CONSIDERING RUNNING A MARATHON YOU SHOULD WRITE US FOR AN ENTRY FORM. BETTER STILL, SEND \$5 AND WE WILL SEND YOU COPIES OF LAST YEAR'S TWO BOOKS, THE LATEST HTC NEWS, SPECTATOR FLYER AND OUR SPECIAL MARATHON TRAINING SCHEDULE.

HUNTSVILLE TRACK CLUB c/o HAROLD TINSLEY 8811 EDGEHILL DRIVE-HUNTSVILLE, AL 35802

OR CALL HAROLD OR LOUISE TINSLEY



\$15,000 PRIZE MONEY

OPEN MEN & WOMEN: 1/\$1,500;2/\$750; 3/\$500; 4-12/\$250 MASTERS MEN & WOMEN: 1/\$1,000;2/\$500; 3-6/\$250

\$3,000 COURSE RECORD BONUSES
OPEN-\$1,000 & MASTERS-\$500



International Scene

by CESARE BECCALLI, President of WAVA

Report From the President

fter the Council's survey and meeting at Eugene, Oregon, last May, many important things have happened; here is a quick review of our activities.

The VI European Championships took place in Verona, Italy, from June 25 to July 2. About 3000 competitors participated, including the largest number ever from Eastern-bloc countries — 50 from Czechoslovakia, 100 from Hungary, and smaller but important groups from Yugoslavia, Poland, and Bulgaria. Tatyanna Kazankina of the Soviet Union was expected, but personal problems at the last moment prevented her from competing.

We have been officially in touch with the USSR Federation, and, at last, we can affirm, that, thanks to the IAAF Secretariat, we have started a relationship. As for the African countries; we are working to organize the start of a Continental Association formed with three or four countries, which we are discussing now.

I am regularly in correspondence with Mr. Heung Rok Kim, who is responsible for the organization of the 21st IGAL World Championships in Kyongju, Korea, October 7-10. My work with Jacques Serruys, who has also been appointed co-opted member of the European Veterans Athletic Association for road races, is going very well. We have discovered that we have many reasons for a good relationship, even at a personal level, with previous problems being due to misunderstandings or disinformation.

The WAVA/IGAL meeting in Korea

should be a milestone in veterans athletics history. The aim is the unification of all veterans athletics activity. If it comes about, and I am convinced that it will, due to talks in Korea, we will proceed with our 1989 plans in a good position with cooperation from the IAAF. After this, we will not be in a hurry. We can proceed in our own manner, our own Council and Assemblies, and our own decisions about when, how, and where to hold our championships.

The cooperation of the IAAF could result in full integration, if and when honorable, reciprocal conditions are realized. Of course, we are working to facilitate this integration, which will benefit everybody interested in promoting veterans sports.

Many world records were broken in Verona. Indeed, looking at all of the performances, we wonder what the limits of veteran men and women, in each age group, really are.

6006 S 5510 S056 S016

Indonesian M60-69 sprinters after a recent meet in Bandung, from left: Rasidjan, from Jogyakarta; Sarbe Bupono, from Bandung; Salamoen, from Banyumas; Roesli Siahidiman, (gold medalist in the M65 100 and silver medalist in the 200 in the World Games in Melbourne); W. Th. Sigar, from Jakarta; and Soewarna, from Surabawa.

Chrimes Sets Three World Records in European Veterans Championships

by MARTIN DUFF of Athletics Weekly

The brilliant individual performances of the 6th European Veterans Championships in Verona, June 25-July 3, were marred by poor Italian organization and blatant attempts at "Evangelisti"-type manipulation. The best Italian distance specialists in each age group appeared to have been placed in the slow heats in order to run virtual time trials, and some gold medals were won from those positions; locals were grouped in heats or semis in order to assure Italian progress to the next rounds, and so on . . .

Former U.K. discus international Rosemary Chrimes (previously Payne) collected five gold medals and three world records, in the W55 high jump $(1.36/4-5\frac{1}{2})$, shot put $(11.74/38-6\frac{1}{4})$, and discus (35.84/117-7). The amazing West German Paula Schneiderhan took four golds in the W65 group, with her 100 (14.90) and 200 (31.47), easily world age-group records. In the men's field, the equally amazing Austrian Horst Mandl set two M50 world records: firstly a triple jump of 13.61/ 44-8 (the third best of all groups) and then 1.88/6-2 in the high jump, equalling the existing record.

The men's middle distances produced some exciting races with the Dutchman Ron Mercelina, as in Malmo two years ago, dominating the M40 class. He revealed to this writer that he actually set a world record in the Hengelo Grand Prix in July 1987 of 1:51:52 (easily verifiable), after he completely overran Britain's Ron Bell in both the 800 and 1500. His 1:56.0 in the 800 was very good, but the 1500

time of 4:01.7 was achieved with a 56-second last lap. Mercelina will be in Euguene next year and will certainly be one of the stars of the Games.

Ralph Conzelman of West Germany won the 1500, 5000, and 10,000 in the M55 group, depriving Britain's Tony Churchill of a win in the 1500, while Aldegalega of Portugal added the same distances in the M50 group.

Bruges 25K winner Francois Blommaerts of Belgium won a high quality M40 10,000 (30:51.9), where the writer's 31:24.8 was good enough for only fourth. Blommaerts then took second in the 5000 behind a thrusting Alun Roper of the U.K., before braving the Verona heat and traffic to win the marathon, which saw many runners adding 2K to their distance due to marshalling errors.

Another notable field world record came from Bulgarian Yordanka Blagoeva, who leaped over 1.70/5-7 in the W40 high jump.

The best javelin effort came from Frenchman Serge Leroy with a 66.64/218-8 in the M40 group.

This was the last major international veterans meeting to include a pentathlon, which was won by Britisher Mike Corden, M40, who is looking forward to Eugene and the decathlon, more his specialty.

The West Germans dominated the medals table finishing with over 100 golds, well ahead of Finland and Great Britain.



PRESIDENT: Cesare Beccalli Via Martinetti 7

Via Martinetti 7 20147 Milano, Italy

EXECUTIVE VICE PRESIDENT:

Peg Smith P.O. Box 67 Williamstown 3016 Victoria

VICE-PRESIDENT (Track & Field):

Bob Fine 4223 Palm Forest Drive Delray Beach, FL 33445 USA

VICE-PRESIDENT

(Distance Running): Clem Green 46 Hargreaves St. Wellington 2 New Zealand

SERVINIA OF PETERS

SECRETARY:

Alastair Lynn 161 Harrison Drive Newmarket, Ontario L3Y6B8 Canada

TREASURER:

Al Sheahen
P.O. Box 2372
Van Nuys, CA 91404

1

PAST-PRESIDENT:
Don Farquharson
269 Ridgewood Road
West Hill, Ontario
MIC 2x3 Canada

WOMEN'S DELEGATE:

Bridget Cushen 156 Mitcham Road West Croydon, Surrey, England

DELEGATE OF: NORTH AMERICA

David Pain 5643 Camponile Way San Diego, CA 92115 USA

SOUTH AMERICA

Juan H. Kulzer Estrada 3429 Olivos (1536) BUENOS AIRES Republica Argentina

ASIA:


Mr. Hariomataram Medan Medaka Selantan 10, Jakarta, Indonesia

EUROPE:

Hans Axmann
Eichendorrfstrasse 2
D-800 ANSBACH
Federal Republic of Germany

OCEANIA:

Jim Blair
P.O. Box 2910
Wellington, New Zealand
AFRICA:
Contact President



University Rooms Going Fast

et your room reservations in early." That's the word from Barbara Kousky, Executive Secretary of the VIII World Veterans Championships." We've already sold 2600 beds, mostly to the Europeans, and most of those are in the university residence halls."

All told, the University of Oregon has 2500 dormitory beds, which could well be sold out by the end of this month. Most of the motel/hotel rooms in the Eugene/Springfield area are being reserved by the World Championships' Committee.

The event will be held from Thursday, July 27 to Sunday, August 6, 1989. The competition schedule was published in the July issue of NMN. More than 5000 athletes from over 55 nations are expected to attend. Competition will be held in five-year age

groups, beginning at age 40 for men and 35 for women.

It's the first time the prestigious event has ever been held in the U.S.A. There are no qualifying standards; anyone who meets the age requirement is eligible to participate.

Many entrants are expected to compete in the U.S. TAC National Masters Track and Field Championships in San Diego, July 20-23, and then journey up the beautiful California coast, en route to Eugene.

In June, Eugene played host to the

U.S. National Collegiate Track & Field Championships. Track and Field News reported: "The new Hayward Field track, a yersion which features much wider turns than its predecessor — not to mention an unquestionably fast surface — helped cause a rash of new NCAA records."

In an editorial entitled "Eugene Is Back," T&F News wrote: "We can't imagine a better place in the whole country in which to have a meet when things are right, which they usually are. We know that pollen is often a problem for hay fever sufferers, but that can be controlled. And we're not ignoring the rain, but every major meet outside of Los Angeles gets that.

"We're also not saying the track is any better than anyone else's, although the times at the NCAA meet indicate it's ready to hold its own against anyone. But it's not the track itself which is the big plus. What still sells at the University of Oregon is the atmosphere. There are no fans anywhere in the country — and few in the world — who are more informed or more involved. The rhythmic clapping echoes in your mind for hours after a meet, continuing to evoke the most marvelous of memories."

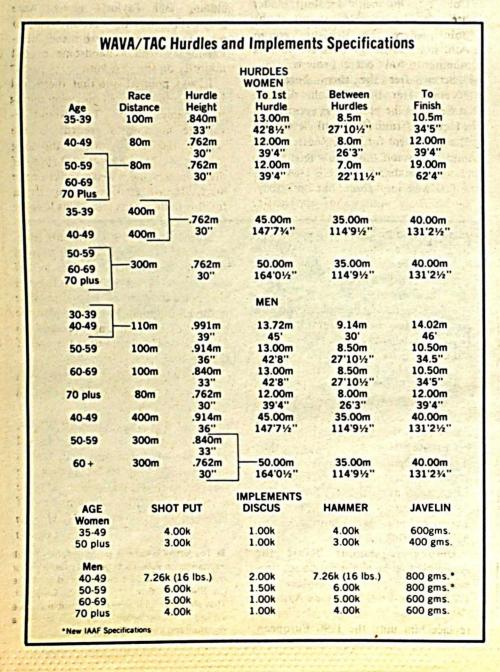
Eugene organizers, while acknowledging that it often rains in the winter,


fall and spring, confidently predict no rain for the World Veterans Championships. Indeed, as is shown in the adjacent chart, there was no rain this

EUGENE WEATHER - 1988							
Date		High	Low	Rain			
July	26	101	60	.00			
July	27	89-	50	.00			
July	28	89	51	.00			
July	29	89	54	.00			
July	30	91	53	.00			
July	31	81	52	.00			
Aug	1	78	48	.00			
Aug	2	86	48	.00			
AND DESCRIPTION OF THE PARTY OF	3	95	54	.00			
Aug	4	95	54	.00			
Aug	5	85	56	.00			
Aug	6	75	50	.00			
Aug	7	78	49	.00			

year during the Games' time slot of July 27 to August 6. The daytime temperatures ranged from a mild 78 to a hot 101, while the nighttime lows varied from 60 to a cool 48. In short, it was pleasant-to-hot in the daytime, and decidedly cool in the evening. Bring your sweater.

For more information, write P.O. Box 10825, Eugene, OR 97440, USA. Or call Barbara Kousky at (503) 687-9064.





Great Britain's Ron Bell and New Zealand's John Dixon fight for the lead in the special masters mile in Florida, August 6, at the U.S. Masters T&F Championships. Bell won in 4:12.58 as five men broke Bell's world masters mile record of 4:16.2. Dixon, the M40 1500 meter champion in Melbourne, placed fourth in 4:15.51, behind Byron Dyce (4:13.78) and Harry Nolan (4:15.38).

Photo by Sports Pix, Altamonte Springs, Fla.



Report from Britain

by ALASTAIR AITKEN

Despite the traditional Welsh inclement weather at Cwmbran Stadium on July 23-24, the National Veterans Track and Field Championships was the usual unqualified success, with a friendly and competitive atmosphere.

Rosemary Chrimes, who had a tenyear break from athletics after her international days (she won the Commonwealth Games discus in 1970 in Edinburgh), was back as keen, but less heavily trained, setting world bests for W55-59 in the discus (39.04/128-1), the shot (12.19/40-0), and hammer (35.10/115-2).

Two-time National Veterans crosscountry champion and this year's European 5000 champion Alun Roper outkicked Ron Bell in the 1500 in 4:00.7, and went on in the afternoon to easily win the 5000 (15:02.2), but Bell, who was unlucky to cramp up in the last few meters in the European 800, lead all the way at Cwmbran to win in 1:58.2.

Also in the M40 group, Dave Cowley, a teacher from Rugby, who came into veterans athletics last year with a win in the national decathlon in September (5122 points), was in fine form in blustery conditions, winning the 200, 400, 110H, 400H, and triple jump.

That outstanding character, 84-year-old Bill Baker, the father of Ken Baker, the middle-distance runner and actor who resides in the U.S., ran the 100 and 200, placing not very far behind 76-year-old Roy Evans, but semi-blind Scotsman Ernie Plinner, 70, was the fastest of the older sprinters, doing the 100 in 14.5. Dave Burton, M50, still looks impressive as he won

the 100 (12.4) and 200 (25.00).

Marjorie Hocknell, who will be in the W45 group next year and says that she will be faster next year, having only started athletics in 1982, won the W40 200 (27.9) and the 400H (69.3).


Pat McNab won four golds in the W45 age group.

Bernie Plain, fourth in the European Games marathon in 1974, had to wait for a year of competition to win his first major veterans title, going away from John Temperton and Pete Hamilton in the last three laps of the 10,000 to win in 32:37.5.

In other events, Roger Robinson, who was the first veteran in the 1984 New York Marathon and world 10K IGAL champion in Glasgow in 1980, was the veterans winner in the Ranelagh Half-Marathon, June 25, over an undulating course at Effingham. He was sixth overall in 70:54. The New Zealand literature professor, now 49, is married to Kathy Switzer, the first woman in the 1975 New York Marathon. Kathy went around the Ranelagh in a modest 1:41:33.

Paula Fudge, 35, who will represent the U.K. in the Olympics was third woman overall (71:37) in the Great North Run, July 24. Oxford City's Sheldon Cowles was the outright winner of the Harrogate Centre 10K, July 17, in 30:36.

Pete Jones, 40, keeping away from the veterans-only races and competing for his club in the British Open T&F League, ran the 5000 in the first two matches in 14:41 and 14:43, but he improved massively to 14:32 in the Southern Open.



Olympic legendary distance runner Emil Zatopek (I) visits with Jacques Serruys, organizer of the European IGAL 10K/25K Championships, Bruges, Belgium, June 18-19.

Write-On Continued from page 4

couple of other Philadelphia Masters were always sitting on one particular bench near the lobby of the hotel. I told them I didn't see their name on it and Don snapped back, "This is the Philly Bull Pen."

My prayers are with the family. He will be greatly missed as a good friend and masters athlete.

Burl Gist San Marcos, Calif.

TWO GENTLEMEN OF VERONA

In Verona, the scene of Romeo and Juliet, the stage was set.

We were half-way through the European Veteran Games and seats were being taken for the Regional Assembly. One looked forward eagerly to an interesting performance with lots of audience participation. Then things started to go wrong.

Even before the curtain rose, the leading man, Cesare Beccalli, was involved in a dramatic confrontation. He insisted that the audience would consist only of delegates and that observers would not be allowed to attend. No reason was given for this departure from tradition. It was, he claimed, a decision of the EVAA Council (although one Council member later said privately that he did not recall the Council taking such a decision). Under pressure, Beccalli relented just at the point where the British Veteran Athletics Federation were considering whether to walk out in protest.

Soon after the show began, it became clear that Beccalli did not understand the plot. He proposed that Jacques Serruys (Belgium) be created Vice-President for Road Races. He did not understand that the requisite proposed amendment to the EVAA Constitution had not been tabled properly. Nor did he understand, apparently, that even if such a proposed amendment were to be adopted, it would not have become effective until after the meeting. The first election for the post would therefore have been at the next Regional Assembly.

All of this had to be explained to him several times, with increasing impatience, by delegates from France, Portugal, Cyprus, and the United Kingdom. He also had to have it explained to him that the glaringly obvious expedient was for the Council simply to co-opt (include) Jacques. Eventually, this was agreed to by the Assembly. However, Beccalli then made no attempt to have the Assembly create the post of Vice-President for Road Races as a necessary preparation for an election in two-years time. Eyebrows began to be raised at the way he was fluffing his lines.

Despite suggestions before the Assembly that he might not do so, Beccalli did resign the Presidency of EVAA. Vice-President Hans Axmann (West Germany) won the election to replace him until the 1990 European

Championships, the venue of which will be Budapest.

Nothing had been heard until now from the chief supporting actor, EVAA Secretary Robert Wurch (France). Was he suffering from stage-fright, perhaps? Eventually he did move into the spotlight as a candidate for the Vice-Presidency being vacated by Hans Axmann. Had he resigned as Secretary, he was asked? He confirmed that he had indeed resigned two days earlier. This was a strange twist in the plot, particularly when Beccalli made no move to arrange any consequential election of a new Secretary. It appears that EVAA does not need one.

Beccalli prepared to distribute voting papers listing Robert Wurch and Torsten Carlius (Sweden) as candidates for the Vice-Presidency. Bill Taylor (United Kingdom), defeated earlier by Axmann for the Presidency, declared himself to be a third candidate. Beccalli rejected this declaration, claiming that Bill had not been nominated in time, until it was pointed out that the preparatory papers for the Assembly had failed to call for nominations for the Vice-Presidency.

The performance then suffered an unscheduled interval of some fifteen minutes while new voting papers, including Bill Taylor's name, were prepared. When the curtain went up once more, Tortsen won the Vice-Presidency with a handsome overall majority on the first vote.


It was pointed out that there had been no wind-gauge in operation during the Championships. This would invalidate any world records in the sprints, the sprint hurdles, the long jump, and triple jump. With a shrug of the shoulders and a weary shake of the head, Beccalli could offer no reason for this failure. One sensed his longing for the final curtain.

Indeed, following Axmann's election to the Presidency, Beccalli allowed Axmann to conduct what was left of the Assembly. Apparently, Beccalli was unaware that the normal practice is for an outgoing President, with the consent of the incoming President, to continue as Chairman until the end of the meeting.

By now, one would not have been surprised if Beccalli had fallen through a trap-door.

Beccalli has a duty under the WAVA
Constitution to chair the General
Assembly in Eugene next year. Unless
he gets his act together before then, the
General Assembly could turn out to be
a tragedy - albeit with elements of
farce.
Wilf Morgan

The letters column is an open forum for all viewpoints on subjects of general interest to our readers. Letters should be addressed to: Write On, NMN, P.O. Box 2372, Van Nuys, CA 91404. They should be kept as brief as possible and are subject to condensation. They must include a signature and a valid mailing address.



The Director's Corner

by DEAN REINKE

Masters Running '88 Available Soon

ASTERS RUNNING '88, the "official program annual" of the ICI/ USRA MASTERS CIRCUIT, will be released this month, and we are genuinely excited with the reception we have received all throughout the running community. Printed in a 4-color, perfect bound magazine format, the Annual will feature the most in-depth coverage ever compiled on masters running. The response has been so strong that we have increased it from 64 pages to a whopping 96 pages to provide a depth of coverage that has never been given to the masters runner.

Contained in the first edition of MASTERS RUNNING '88 will be profiles of the 13-city "ICI/USRA Masters Circuit" events; exclusive



"Legends" interviews, including Herb Elliott, Jack Foster, Doris Brown Heritage, and Arthur Lydiard; the "World Class 100" rankings of the top 1988 masters running events; injury Prevention Tips especially for masters; the "First Masters Race"; complete listing of masters road records by 5-year age groups; profiles of the masters stars of today and much more.

ICI/USRA MASTERS CIRCUIT POINT STANDINGS

(after 6 races including Azalea Trail Run, Cotton Row Run, Myrtle Beach

Classic, Hospital Hill Half	Marathon,	Utica Boilermaker 15K and TAC Masters
Track & Field "Mile/1500m")	Managhan and American	
THE ROBERT WAST, 251 JUNE W. C.	D. PER C	
Men 40-49:	DUNE	Women: 40-49:
1. Bob Schlau, SC (40)	29	1. Jane Hutchison, MO 43
2. Bill Rodgers, MA (40)	22 1/2	2. Ann Mansfield, NC (40) 18
3. Wes Wesseley, GA (40)	21	3. Gabriele Andersen, ID 15
4. Web Loudat, NM (41)	20	4. Kathy Brown, NY (40) 14
5. Mike Hurd, GBR (42)	19	5. Maureen Bixby, OK (45) 13 1/2
6. Carl Nicholson, AL (41)		6. Polly Roth, MO 12
7. Chris Chambers, CO (40) 7. Steve Lester, UT (45)	12	6. Kathy Hardy, LA (41) 12 8. Bobbi Rothman, FL (42) 11
9. Alan Rushmer, GB (43)	11	9. Priscilla Welch, GBR (43) 10
10. Barry Brown, FL (43)	10	9. Barb Filutze, PA (42) 10
To. Barry Brown, TE (43)	Sull's Control	9. Nancy Oshier, NY 10
months there if I author to the	alove .	walley baller, ki
Men 50-59:	And the later of	Women: 50-59:
1. Wm. Johnston, UT (50)	30	1. Mary Ann Woodring, KY (56) 18
2. Jim Larson, FL (52)	18	1. Marcia Herbst, GA (53) 18
3. Clyde Davison, KS	15	3. Patricia Bond, MO 15
4. Gerald Glass, MO	13 1/2	4. Susie Klutzz, NC (51) 14
5. Mel Yoder, KS	12	5. Jennifer Maloney, MO 13 1/2
5. Gerald Koch, TN (53)	12	
See and the second section of	THE STATE OF	
Men's 60 & Over:	W. C.	Women's 60 & Over:
1. Jim O'Neil, CA (63)	35	1. Mary Norckauer, LA 19
2. Jerry Morrison, MO	13 1/2	2. Mary Otte, MO
3. Logan McGinness, MO	12	3. Jean Benear, OK 13 1/2
4. Bill Hoffman, AR	10	4. Loretta Sheehan, NY 10
4. George Sheehan, NJ (69)	10	4. Pepper Davis, FL 10
Prize Money Structure:		
AND THE RESERVE OF THE PARTY OF		50-50
40-49 Men Women		50-59
1-1 03500 03500		lst 750 750
1st \$3500 \$3500		The state of the s
2nd 2500 1000	1 miles	2nd 250 100 3rd 100
3rd 1500 500		100
4th 750 250 5th 650 100	A MILES	60 & over
5th 650 100 6th 550		
7th 400		lst 500 500
8th 300		2nd 100
9th 200		
10th 100		
Market Services and the services of the		The state of the s
A \$750 bonus will be awarded	to the to	op "age-graded" performance of the year!
AND STREET STREE	The same of the sa	The state of the s



Runners in the ICI Legends Mile receive their instructions from the starter as the crowd waits in anticipation. Photo by Carl Simpson

Coordinating the project for the ICI/USRA MASTERS CIRCUIT is former Runner's World Special Projects Director Larry Eder. Eder has been the creative energy behind numerous innovative programs in the sport. He also served as the launch publisher of SportCare & Fitness magazine, a critically acclaimed sports medicine and fitness publication.

"We are very pleased to be a part of this exciting addition to the ICI/USRA Masters Circuit," spoke Bill Adams, General Manager of Public Affairs for title sponsor ICI, "The Circuit is designed for more than just the elite athlete and MASTERS RUNNING '88 provides an opportunity to reach masters runners of all ages and ability.'

MASTERS RUNNING '88 will feature a number of well-known writers in the sport. Managing Editor is Tom Voss, former editor of Prevention magazine, a Rodale Press publication. Included among the editorial staff are David Bumke, former editor of Runner's World magazine; former Ameriican record holder Dick Buerkle:

Athletics Magazine writer Brian Lenton; masters record holder Jim O'Neil; National Masters News editor Al Sheahen; noted West Coast medical writer Barbara Shaw; "Running Stats" editor Paul Christman; "RunCal" Editor Mark Winitz; "ICI/USRA Masters Report" editor Mike Davis; Running Times Senior Editor Alex Ayres; and former Runner's World magazine senior writer Jim Harmon.


MASTERS RUNNING '88 will be distributed free to over 50,000 runners through events on the ICI/USRA MASTERS CIRCUIT, other running events in major markets and key running stores around the country. If you too would like to receive a copy of the magazine, please send \$1 for handling to Masters Running '88, 33A Martine Ct., Newark, DE 19711. We hope you enjoy! [



United States Running Association Masters Circuit



Rabbit Phil Barker (10) sets the pace on the second lap, followed by Ron Bell (1), John Dixon (5). Photo by Carl Simpson



The "back of the pack" is only two seconds from the front. From right: Byron Dyce, Ken Sparks, Ron Jensen, Al Swenson (behind Jensen), Steve Ferraz, Web Loudat (behind Ferraz).

Photo by Carl Simpson

5 Smash World Masters Mile Record Continued from page 1

Also finishing under the previous world mark were World Veterans 1500-meter champion John Dixon, of New Zealand (4:15.81) and Ken Sparks (4:21.18) of Cleveland, Ohio. Dixon is the older brother of New York City Marathon Champion and New Zealand Olympian Rod Dixon, and coach of U.S. Olympic marathoner Nancy Ditz. He is the reigning World Veterans 1500 gold medalist, defeating Bell last November in Melbourne. The 43-year-old Sparks ran a 1:46 800 as an open runner when he was a teammate of Olympic champion Rick Wohlhuter on a world record-setting 2-mile relay team, a mark that still stands.

Rounding out the finest masters mile field ever assembled were Connecticut's Al Swenson (4:17.05), Albuquerque's Web Loudat (4:19.69), San Francisco's Steve Ferraz (4:20.34), and Ron Jensen (4:21.18) of Long Beach, Calif.

England's Phil Barker volunteered to be the rabbit and took the pack through a brisk 61.8 first quarter and hit the halfway point in 2:07.8. When Barker departed, Dixon surged to the front to maintain the world record pace.

"I had the strength, but I didn't think I had the speed," said Dixon, who left the dead of winter in New Zealand to run in the 88 degree, 95% humidity of Orlando. "I had to try to wear their speed out. I thought maybe I had done it when we were going down the backstretch on the last lap, but Ron and Byron shifted into a gear that I didn't have in me."

The winner had nothing but praise for Dixon.

"John played the hero's role on that third lap," Bell said. "I did the easy bit. He's as much responsible for the record as I am."

Crowd favorite Dyce, who turned 40 on March 27, is the one who forced the issue once Dixon had conceded. Dyce made his move in the final curve, pulled alongside Bell, but never quite overtook him.

"Hindsight is always better, I know, but, boy, was he strong," Dyce said. "I was on the outside of him, so I was having to run farther.

"But back in the good old days I was a 45-second quarter-miler," said Dyce, now a math professor and track coach at Santa Fe Community College in Gainesville, Fla. "I thought I was making the right move. But now I wish I would've waited a little longer."

Bell, too, originally thought Dyce had made the right move.

"There he goes, this one is for the home-boy.' That's what I was thinking when he pulled up beside me," Bell said. "It was even Steven all the way around the last curve. But he had farther to go. This was a great race to be in, no matter where you finished. You just never find this much quality in a masters meet."

Dean Reinke, director of the ICI/USRA Masters Circuit, was responsible for assembling the field.

"He took the bull by the horns and the boys all came to the party," Dixon said of Reinke.

Reinke was aglow after watching the show he put together.

"Just fantastic," he said. "There's no question that within a few years we're going to get a sub-four-minute mile in the masters division."

"I've been waiting for this for 40 years," Dyce said. "Although I was one who never quit training altogether, it's tough competing when you're running really well for a 36-year-old and still getting your butt beat. I think this is just fantastic."

It's doubtful that Dyce and the others in the ICI Legends Mile will have to wait too much longer. "Everything fell into place; the athletes, the crowd and media responded far beyond our wildest dreams," said meet director Nick Gailey, one of the organizers of the ICI Legends Mile. "Florida is on the threshold of national prominence in track & field, and we want to support future attempts at the classic mile distance."

ICI General Manager of Public Affairs, Bill Adams, agreed with Gailey. "There is a tremendous amount of energy out there for the 40-and-over athlete," he commented. "This unprecedented world-record breaking performance will cause us to take a serious look at the ICI Legends Mile becoming a 'sub-circuit' of the ICA/USRA Masters Circuit. The



United States Running Association Masters Circuit

sub-4 minute mile by a master will someday be a realty."

Bell's record-breaking performance earned him \$1000 from running apparel maker Sub-4 of California, supporting sponsor of the ICI Legends Mile. ICI/USRA Masters Circuit Executive Director Dean Reinke announced immediately following the race that plans are underway to organize a 6-10 event circuit of mile races including events on the track, indoors and outdoors, and on the roads. Discussions are being held with former American mile record holder Jim Ryun and other great masters milers worldwide to form such a circuit.


The ICI Legends Mile was the sixth event on the 13-city ICI/USRA Masters Circuit, where runners in six age-groups (40-49, 50-59 and 60-andover, men and women) earn grand-prix style points toward a season ending \$20,000 prize purse. Remaining events on the 13-city 1988 ICI/USRA Masters Circuit in August were the Asbury Park 10K Classic (August 13), and Crim Road Race 10 Mile in Flint, Mich., (August 27). Next are the Pittsburgh Great Race (September 25); Heartland Hustle 10K in Davenport, Iowa (October 1); Capital Trail Run in Raleigh (October 8), Stamford Classic Marathon (October 16); and Charlotte Observer 10K (January 7, 1989) in North Carolina.

Coupled with the \$20,000 grand prix style ICI/USRA Masters Circuit prize purse, the Circuit events individually combined will distribute over \$125,000 in total prize money. Negotiations are currently being held with a number of cities, including several on the West Coast, to expand the Circuit. In addition, an ICI/USRA Masters Circuit Championship is being planned for early 1989.

Championship January 14

Late-breaking news out of Naples, Fla., is that plans are being finalized for the first ever "ICI/USRA Masters Circuit National Championship" 8K to be held January 14, 1989. A \$10,000-15,000 masters purse is being discussed and one of the best-ever fields asembled is being put together. Any ties in final points standings will be "run-off" at the finals. A Satur-

day evening banquet, where the \$20,000 grand prix prize purse will be distributed, will cap a full weekend of activities in this scenic Gulf of Mexico location. Discussions are being held with Bill Rodgers, Priscilla Welch, Frank Shorter, Jim Ryun, and a host of other masters stars about running and participating in the weekend. More details will be presented next month.



John Dixon pushes the pace on the third lap as Ron Bell, Harry Nolan and Byron Dyce keep pace.

Photo by Sports Pix, Altamonte Springs, Fla.

possible fields . . . '87 road standout (and

-ICI/USRA Masters Circuit "Happenings"-

by DEAN REINKE

by JOE KACY

Californian Ron Jensen, 40, has only been running for seven years, but his 1:57 800 and 4:21.18 mile bests are among the fastest ever for American masters. Jensen trains with U.S. Olympian Regina Jacobs in Long Beach . . . Englishman and world masters mile record holder Ron Bell ran a 1:57 the week prior to his record-setting mile performance. He also holds the 800 world record at 1:53 . . . Plans are underway by the ICI/USRA Masters Circuit to form a "sub-circuit" for the Legends Mile. Discussions are being held with New York. Long Beach, Birmingham, Alabama, and several major indoor and outdoor track meets to form a circuit of 6-10 road, indoor and outdoor track miles that would bring together the world's best masters. One thought is to bring in the top 10 milers next April to Florida and let them go after the mile record one week and the 800 the next that was Byron Dyce's idea). Another 'record attempt' would occur at the TAC

Charleston, South Carlina's Bob

Schlau proved once again why he is the

hottest master on the roads this year

with a victory, July 10, at the Utica

Boilermaker 15K over Britain's Mike

Hurd and a stellar field. His victory

allowed him to dethrone Bill Rodgers

rom the top of the standings and open

Defending Boilermaker masters

champion and course record holder

Atlaw Belilgne of Staten Island (by

way of Ethiopia) chopped 16-seconds off his 1987 record time, but it didn't

make much difference as it was good

for only fifth in the strong ICI/USRA

Masters Circuit field. "I knew it was going to be tough," the 43-year-old

university professor said in admiration

Belilgne's 50:10 performance and his

'87 record of 50:26 were overwhelm-

ingly shattered by Schlau, the new kid

on the block who defeated Rodgers

earlier this summer at the Myrtle Beach

Classic and in the Los Angeles Marathon. Schlau's winning 48:32 effort over the challenging 15K course on a blazing hot and humid morning earned him a \$1000 top prize and a \$500 bonus for a new course record, and

netted him 18th overall.

for his opponents.

p a 61/2 point lead over the field.

Masters Track & Field Championships in San Diego followed by the World Veterans Games in Eugene next summer - stay tun-. Former University of Chicago Track Club half-miler and member of the still-existing world-record 2-mile relay team, Ken Sparks just happened to be at the National Championships when he was spotted by an ICI/USRA Masters Circuit official. Sparks informed the official that he was running again, "marathons and road racing," and that he was entered in the 1500 and 800. Sparks, teammate of Olympic champion Rick Wohlhuter, confessed he had started training again, motivated by the "Legends Mile" concept. Within 10 minutes, Sparks was entered in the Legends event, and by the end of the race, he had run the 5th fastest ever mile by a master (4:16.05) at age 43! . . . Barry Brown made the right choice scratching out of the Legends Mile after running a hard 10,000 two days prior to the Mile . . . Stamford Classic Marathon has confirmed a \$21,000

masters prize purse for its October 16 event, with points weighted 1.5 times toward the season-ending \$20,000 prize purse . . . Sub-4 awarded Ron Bell \$1000 for his world mile record and was primed with \$10,000 for a "sub-4 minute" mile. President Tom Steiner is interested in supporting the "Masters Mile" concept so you'll likely be hearing more in the near future . . . Circuit officials are very close to signing a deal with the Foundation 30K in Sacramento (formerly the Pepsi 20 Miler) to become the 14th city on the circuit. Points would be weighted 1.5 times like Stamford and Hospital Hill Half-Marathon . . . London, Bahamas and Barbados have expressed interest in hosting ICI/USRA Masters Circuit events . . . Bill Rodgers is confirmed for the Pittsburgh Great Race, September 25, the site of the 1989 National Masters 10K Road Championship . . . Discussions are taking place with the TAC Long Distance Running Committee to become more closely aligned with the ICI/USRA Masters Circuit With Asbury Park and Pittsburgh (1989) already serving as championships, and all of the Circuit races TAC-sanctioned, one thought is for Circuit events to serve as National TAC Championships to insure the best

with an impressive 3-minute victory over Brooklyn's Jill Martin, running 1:03:00.

Schlau Takes Lead with Boilermaker Victory

Hurd summed up the prevailing opinion of several of the top masters following the race. "There's no such thing as an easy masters race anymore," he commented while Belilgne stood by and nodded in agreement. Following Hurd across the line with a surprising effort was former Miami of Ohio runner and Canadian Dave Stewart (immediate post-Bob Schul era) in 49:31 while Massachusetts' Bernie Allen placed 4th, 10 seconds back. Great Britain's Alun Rushmer followed Belilgne by 28

Salt Lake City's William Johnston continued his domination of the 50-59 age group running 54:45 for a 40-second win over Connecticut's John Dugdale. San Diego's Jim O'Neil also cruised to a win in the 60-&-over category and also maintained a commanding lead in his ICI/USRA Masters Circuit age category as well.



Bell breaks the tape and the record in 4:12.58

professional squash player) Kirk Randall of Boston has been injured most of '88 and does not look like he'll return this year . . . "Bix Billy" (as they call him in Iowa) beat Frank Shorter at the 12,400-runner Bix 7, running 36:16 to Frank's 37:03 with Minnesota's Bruce Mortenson, former University of Oregon star, third in 37:22. Priscilla Welch won the women's masters handily and finished fourth overall in 40:09. She is currently nursing an injury although husband Dave says she should be ready for Seoul . . . Cilla, by the way, is knocking them dead in a Nike television ad spot now playing nationally . . . Billy and Frank will take their "match race" show to Charleston, W.Va., for the 17th running of the Charleston Distance Run, September 5. They'll join ICI/USRA Masters Circuit Executive Director Dean Reinke at the popular pre-race clinic . . . It was great seeing Dayton, Ohio's Bob Schul, the last American to win the Olympic 5000 (1964), finishing 3rd at age 52 in the 1500 at the TAC National Championships . . . CB Sports, owner of Frank Shorter Sports Apparel, and W.L. Gore are finalizing negotiations on a poster deal with the ICI/USRA Masters Circuit . . . Kudos to NMN publisher/editor Al Sheahen for his superb job on the microphone at the National Championships . . . Tom Jordan and his troops from the World Veterans Games in Eugene were in force promoting next summer's Championships . . . 1989 National TAC Championship meet director David Pain of San Diego spent seven hours after the Orlando meet reviewing details with 1988 Meet Director Nick Gailey . . . Following the meet, Gailey announced his plans to take over the Directorship of the successful Florida State Sunshine Games, which also includes his involvement with several major track meets coming to the Sunshine state . . . "Temperature Transition" award to New Zealand's John Dixon for traveling from New Zealand (nighttime lows in mid-30s) to Orlando (daytime highs of 95) . . . Myrtle Beach Classic very close to confirming April 8 as date for 1989 event - confirmation next issue . . . Discussions are being held with the Miami Grand Prix auto race to host an ICI/USRA Masters Circuit event (5K) on the speedway the weekend of the event March 5. More next month . . . Make that Barb Filutze (22:57) and Steve Cowley (20:12) on the victory stand at the 4-mile Buffalo Subaru Chase recently . . .



Photo by Sports Pix, Altamonte Springs, Fla.

Forty-two-year-old Barb Filutze, running her first '88 ICI/USRA Masters Circuit event this year, passed Circuit leader Jane Hutchison of Joplin, Mo., in the last half mile to eke out the win with a 57:05. Her time bettered Bobbi Rothman's course record, enabling Filutze to take \$1500 to her home in Erie, Pa. Hutchison netted \$500 for her 57:26 to finish ahead of Idaho's Gabriele Andersen (58:29) and Sherborne, Massachusetts' Fordie Madeira (58:56). Newly turned 40year-old Kathy Brown of Fairport, N.Y., impressed with her fifth place showing in 59:57. Diane Palmason of Canada captured the 50-59 category



From left: Dean Reinke, director of the ICI/USRA Masters Circuit, Ken Sparks (9), John Dixon (5), Harry Nolan (7), Ron Bell (1), Byron Dyce (2),

Ron Jensen (8), Steve Ferraz (6), Web Loudat (4), Al Swenson (3), Phil Barker (10), and Nick Gailey, meet director. Photo by Carl Simpson

The Athletics Congress of the USA

What is TAC? Americans usually call it track and field. But around the world when people say "Athletics," they're talking about track and field, crosscountry and race walking.

In 1888 the Amateur Athletic Union (AAU) was founded and athletics was the Union's principal activity. Ninety years later the Amateur Sports Act was passed by Congress and signed by President Carter, stripping the AAU of its governing powers over athletics. Two years later The Athletics Congress (TAC/USA) was formed. TAC is the new national governing body for "Athletics" in America and is a member of the world governing body, the International Amateur Athletics Federation (IAAF).

Most organizations in the United States that offer competition in track and field, crosscountry and race walking are members of TAC/USA, e.g. the NCAA and the National Federation of High School Associa-

TAC is divided into 14 geographic regions and 56 associations. Association and regional competitions are offered annually, particularly on the youth athletics level. National championships are held for youth, seniors and masters competitors.

An athlete pays \$7.00 to \$11.00 per year, depending on the association, to be a member of TAC. Besides being eligible for TAC events, such as the highly acclaimed Junior Olympics, membership provides medical insurance for all club practices and TAC sanctioned events. Marcia McChesney

Harry Koppel Dies

Harry Koppel, of Belmont, Calif., one of the finest masters sprinters in the world, unexpectedly died at age 75 on August 13 of a massive heart attack. The funeral was held August 16 with Payton Jordan, Koppel's long-time friend and training partner, delivering

Koppel, who turned 75 this year, had just set a new world age 75-79 record of 14.27 in the 100-meter dash in an allcomers meet the previous week. His

time broke Joe Packard's nine-year-old mark of 14.3.

Jordan, who had paced Koppel to the record, worked out with him two days before the attack.

"He complained of pain in both arms," Jordan said. "I told him not to work out, and he didn't."

Koppel had been taking medicine for high blood pressure.

"But it wasn't working," Jordan said. "He'd had the problem for years,

and just tried to keep it under control."

Koppel successfully fended off cancer of the throat several years ago, and once survived a near-fatal snake

"He was a courageous and a kind man," Jordan said. "He was in good spirits and really excited about turning 75 so he could go after some new agegroup records. The sport will miss

LATE FLASH

Larry Olsen was the first finisher in the National Masters 10K Road Racing Championships in Asbury Park, N.J., August 13, with a time of 31:34.

Olsen overtook the early leader, Mick Hurd, at the 41/2 mile point and beat him by seven

Bob Schlau was third (31:59), followed by Barry Brown (32:07) and Atlaw Belilgne (32:19).

Barbara Filutze won the W40 title in 36:07, defeating Laurie Binder (36:40), Gabriele Andersen (37:11), Angella Hearn (37:33) and Nancy Oshire (38:15).

Other division winners included: Mike Heffernan (M45, 33:26), Norm Green (M55, 34:43) and Ed Benham (M80, 46:35). For a complete list of winners, please see page 5.

The open men ran in one race; the masters men (1200) and all women (1300) ran separately. It was the seventh of the 13-city ICI Masters Circuit.

"The weather was brutal," said race director Phil Benson. "It was 90° with over 75% humidity. Everyone ran a minute or two slower."

Complete results, story and photos will appear in next month's issue.



M50-59 sprinters run the 100 together in the Tennessee/TAC Masters Meet, Knoxville, June 17-18, from left: John Poppell (M55, 13.07), Al Clark (M55, 14.00), Tom Vickers (M55, 15.03), Harold Herrington (M50, 27.37), Barry Bertram (13.95), Chuck Miller (M50, 12.26). Photo from Dean Waters

KANSAS BIG GUYS CLASSIC

October 22, 1988

WHEN: Kansas Univsersity, Lawrence, Kansas Weight Pentathalon-SP, DT, JT, HT, 35 #WT. Standard Pentathalon-HH, LJ, SP, HJ, 800 M. WHERE: WHAT:

Mens and Womens: Open, Sub-Master, Master

ENTRY FEE: \$15.00 for one or all events, University

and College \$10.00.

ENTRY DEADLINE: October 17, 1988. \$5.00 late fee.

AWARDS: Each entrant will receive 1-100% cotton Big Guys Shirt, and a water squeeze bottle.

OUTSTANDING COMPETITOR AWARD: (Elwyn Dees Award) will be given on a point system.

TEAM TROPHY: A traveling team trophy will be awarded on an NCAA 9 place system.

STARTING TIMES: Masters 9:30, Sub-Masters 10:00, Open 10:30.

IMPLEMENTS: Standard WAVA and IAAF Spec. Weight in: Will open one and one half hours before each starting event and will close to that group one hour before their starting time.

KANSAS TRACK AND FIELD: Does have a limited amount of implements, competitors are encouraged to supply their own.

TAC CARD: Required for all non-NCAA competitors.

DRESSING FACILITIES: With shower available before and after the meet.

TRAINERS: There will be one on site during the meet. TRANSPORTATION: Lawrence is 45 minutes west of Kansas City, Braniff seems to have the best fares in and out of Kansas City. Recommended Hotels: Travelodge (913) 842-5100, All Seasons (913) 843-9100 and the Holidome (913) 841-7077.

NOTICE: Meet management reserves the right to alter and set new schedules. In case of an overly large field, management reserves the right to limit the throws and jumps to four efforts.

FOR FURTHER INFO: Contact: Kansas University Track and Field Office (913) 864-3486 or Allen Field House Rm. 143 Lawrence, Kansas 66045. C/O: Gary England, Throws and Multi Event Coach.

Nationals Draw 920 to Florida

Continued from page 1

547 were from east of the Mississippi; 311 from west; and 38 from outside the

Nine athletes were age-80 or over, and 63 were over 70. The largest age group was M40-44, with 128 entrants. The median age was about 45.

Of the 920 participants, 17 percent (157) were women, compared to 19 percent last year.

At age 86, Colorado's Herb Anderson and Indiana's Arling Pitcher were the oldest competitors in the event.



Marilyn Mitchell, 45, of New York City, is happy after she won the 100 (13.97) and 200 (27.96) at the Nationals in Orlando.

Photo by Sports Pix, Altamonte Springs, Fla.

hill distriction	da de relicio	-			-
			NAL MA		
TRACI	K & F	TELD	CHAMP	ONSI	HIPS
FNED	TPC T	W ACT			
ENIR	LES E	or AGE	E-DIVIS	NOTE	
1	'88	'87		.88	'87
M30	96	93	W30	28	30
M35	109	109	W35	23	31
M40	Marie Control	154	W40	29	27
M45	98	109	W45	22	2000
M50	83	98	W50	17	27
M55	67	80	W55	8	11
M60	61	63	W60	16	. 5
M65 M70	43	33	W65	5	12
M75	18	21	W75	4	6
M80	6	13	W80	0	5
M85	3	i	W85	ŏ	ō
		SPANIE F		All the last	77.34
	743	825		153	184
				88	'87
Total	pre	-entr	ies:	896	1009
				24	39
Total	ent	ries:		920	1048

Competition was available in 26 fiveyear age divisions for men and women from 30-34 to 90+, with gold, silver, and bronze national championship medals awarded to the top three Americans in each group. Ribbons were presented to each 4th, 5th and 6th place finisher. Per TAC Masters rules, foreigners who placed in the top three were also awarded an identical championship medal.

The quality of the competition was high, as usual, with 12 world and an. additional nine American age-group records bettered.

The meet was directed by Nick Gailey with the aid of the Florida Athletics Congress. There were the usual administrative problems, but competitors generally praised the facilities and the officials, and agreed it was one of the best national meets ever held. (See separate story).

The highlight of the four-day event was the special ICI Legends Mile on Saturday evening. A star-studded field of 10 invited masters runners went after the world over-40 mile record of 4:16.2. With the crowd of over 1000 cheering them on, five runners broke the record with Ron Bell of Great Britain leading the pack in 4:12.58. (See separate story).

The performances were outstanding. Eighty-one-year-old Ed Benham of Maryland broke two of his own age 80-84 world records in the 5000 (21:57.88) and 10,000 (44:29.26).

Oregon's Dan Bulkley set two M70 world marks in the 300 hurdles (52.50) and 2000 steeplechase (8:38.17). New York's Patricia Peterson set a W60 WR of 71.74 in the 300 hurdles as the first W60 woman ever to attempt the event. She added two American W60 marks in the 80H (20.78) and high jump (3-8).

Other world marks were set in the 300H by Richard Rizzo (M50, 43.16), Bill Clark (M55, 45.60), and Claude Hills (M75, 61.13); in the 200 by Konrad Boas (M85, 38.30); and in the pole vault by 1987's U.S. female masters track and field athlete-of-theyear, Phil Raschker of Atlanta, who became the first over-40 woman ever to attempt the pole vault in competition. She automatically set a new world W40 standard - 8-1/2. Raschker won eight individual gold medals and one relay gold to again rank as the outstanding female athlete of the meet.

After Raschker's nine firsts came Peterson (6 in W60), Christel Miller (6 in W50), Anderson (5 in M85), and Carol Peebles (5 in W65).

There were dozens of outstanding performances. Among them:

• Ellis Liddell, 30, of Marietta, Ga.,



With 150 meters to go, Graeme Shirley kicks and draws out to win the prestigious M40 1500-meter run in 4:03.93 at the U.S. Nationals. Wally Herrala (4:06.80) and Dennis Tracy (4:07.54) trail. Photo by Carl Simpson

made a dramatic entrance into submasters competition with four impressive wins in the 200 (21.72), 400 (48.71), 110H (14.58) and 400H (53.10).

- · Jerry McCorkle, 31, of Charlotte, N.C., captured the 100 (11.19) and long jump (23-01/4). Kent Burno blazed to quick wins in the 800 (1:55.74) and 1500 (4:00.09), while Baltimore's Scott Bull garnered the discus (130-8) and javelin (166-11).
- Jim Heiring, 32, of Racine, Wisc., took the 5000 (21:43) and 20K (1:43:20) walks.
- The relays were popular, with eight teams in the 4 x 100, four in the 4 x 400, and 5 in the 4 x 800. The Hurricane Sports Club, Greater Rochester TC, and East Cobb Striders were the respective winners.

- At age 38, Marion McCoy of Los Angeles, a three-time national sprint champion in his early 30s, outraced defending champion Bill Collins in the 100 (10.85 to 10.90), and then bested Texas champ Willard Thompson in the 200 (22.57 to 22.72). TAC's Masters Southwest Regional Chairman, Danny Thiel, won the 400 in
- Luis Isaac, 37, of San Juan, P.R., impressed with a triple-win in the 800 (2:00.01), 1500 (4:09.93), and 5000 (15:58).
- Stan Druckrey of Wisconsin lost his high hurdle title to Oklahoma's Colin Williams (14.24), but won the intermediates in 54 00
- New Jersey's Ray Funkhouser suc-

U.S. TAC NATIONAL MASTERS TRACK & FIELD CHAMPIONSHIPS ENTRIES BY STATE OH AL MA 14 OK MD AR ME PA 15 MI 20 10 CA 122 PR CO MO 15 SC SD MS DE 11 FL 194 40 TX 56 UT ND HI 0 18 IA NV VI NH WA IL NM WV NY 44 WY KY AUS 1 CAN DC CHI MEX 12 GBR PHI TRI Total pre-entries: 896 Total late entries 24 Total entries 920

cessfully defended his walk crowns in 22:18 (5000) and 1:43:17 (20K).

- The undisputed star of this division was Alta Loma, California's Stan Whitley, 42, who successfully defended his 1987 titles in the 100 (11.05), 200 (22.20) and 400 (49.30), and added a fourth gold medal with a 22-11/2 long jump.
- Two other Californians turned in career races: George Mason, 44, of El Cerrito, led down the backstretch of the 800 but dropped back to third as Washington's Richard Continued on page 25



A.U. Ricciardi of Reno wins the M65 javelin with a 95-10 heave

Photo by Sports Pix, Altamonte Springs, Fla:

Geo and i thern with steeple • Ea

-C

Tu

to

go

pa

Tu

the

up

rac

Ca

of

and

me

rala

Cal

ecst

ship

train

Am

(2:1:

31:4

M40

the

Florid Kans. with t John ! (5000)

differe

Rader

• Th Valley 45.44 ir ed the s 3:32.31

Nationals Draw 920 to Florida

Continued from page 24

Tucker and then California's Don Parker took the lead. With less than 50 meters to go, Mason dug down deep to find more and passed the tiring leaders to win in 1:58.39. Tucker (1:58.73) and Parker (1:58.97) took the silver and bronze.

- San Diego's Graeme Shirley, 42, passed up the 800 to focus on the 1500, and ran the race of his masters career. Following fellow Californian Jim Hampton's pace for much of the race, Shirley kicked at the 200 mark and left everyone behind to win by 25 meters in 4:03.93. Michigan's Wally Herrala got up for second (4:06.80) with California's Dennis Tracy third (4:07.54), and Hampton fourth (4:08.91). Shirley was ecstatic with his first national championship. "It was worth the eight months of training for this moment," he exclaimed.
- · Florida's Barry Brown, still the American M40 marathon record-holder (2:15) won the 10,000 in an excellent 31:41 in the high humidity.
- Michigan's Peter Hallop, the national M40-44 15K and 5K road champion, won the 5000 in 15:58.
- New Jersey's Ken Brinker (14.99) and Georgia's Mike Kelly (57.24) took the high and intermediate hurdles.
- · Phil Barker, a policeman from northern England, spiced his U.S. vacation with a fast 9:49.31 win in the 3000 steeplechase.
- Each field event gold medal went to a different athlete, with California's Charlie Rader taking the high jump (6-11/2) and Florida's Bob Neutzling pole vaulting 13-6.
- · Edwin Morland of Westmoreland, Kans., set a new U.S. M40 record of 201-7 with the new IAAF javelin, while Florida's John Fredericks won both walks in 23:42 (5000) and 1:50:10 (20K).
- The Dallas Masters nosed out the West Valley TC of Northern California, 45.43 to 45.44 in the 4 x 100 relay, but WVTC evened the score with a close win in the 4 x 400, 3:32.31 to 3:33.50.



"I'm beat," says Ellen Amirkhan, 32, of Dallas, after winning two bronze (100 and 400) and a silver (200) medal in the U.S. Nationals in Florida, August 4-7.

Photo by Sports Pix, Altamonte Springs, Fla

- · Altadena, California's Frank Little turned 45 the day before the meet, and took advantage of his good luck by winning two out of three from Glennie Johnson, 45, of Detroit. Little took the 100 (11.55 to 11.59) and 200 (23.12 to 23.18), while Johnson won the one-lapper at 50.99, with Canada's Harold Morioka second (51.49) and Little third (52.38). Morioka won the 400 hurdles in 59.33.
- · Harvey Franklin, 45, of Oakland upset George Cohen, 48, in the 800 (2:02.20 to 2:04.80), reversing their finish in the Western Regionals.
- Cohen took another silver behind Mike Holbrook, 45, of Fair Oaks, Calif., in the 1500 (4:14.83 to 4:16.15).
- · Kentucky's Don Coffman and Oregon's Mike Heffernan exchanged wins in the long distance runs; Coffman took the 5000 (15:41 to 15:47), while Heffernan took the 10,000 (32:44 to 32:56).
- Theo Viltz of Long Beach, Calif., picked off the 110 highs (14.89), while Virginia's Lew Faxon, 48, easily won the 3000 steeplechase in a good 10:29.
- · Lloyd Higgins of Azusa, Calif., won the discus (168-4) and hammer (154-10), while George Reynolds, 45, of Media, Pa., set a new U.S. M45 AR of 172-0 with the new javelin.

- · Seattle's Bob Miller, 51, made his national debut with two strong wins over Nick Newton, 54, in the 100 (12.07) and 200 (24.47). Newton leaped 5-73/4 for a high iump win.
- Richard Rizzo, 51, of Mastic, N.J., surprised a good 400 field with a fast 54.56, and set a new world M50 record of 43.16 in Continued on page 26



Atlanta's Phil Raschker won nine gold medals in the U.S. National Masters Track & Field Championships in Winter Park, Fla. Here she hurdles to a 12.79 in the 80-meter event.

Photo by Sports Pix, Altamonte Springs, Fla.

COMING **NEXT MONTH:**

- •1987 Rankings for Shot Put and Hurdles
- •1987 Rankings for 8K, 15K and Half-marathon
- National 10K Results


Photos From Nationals

Photos from the National Masters Track & Field Championships are available. Contact Sports Pix, 745 Orienta Ave., Suite 1161, Altamonte Springs, FL 32701. 407/260-9229.



Sheila Carpenter, 32, of El Toro, Calif., throws the hammer 94-0 to win a gold medal in the

Photo by Sports Pix, Altamonte Springs, Fla.



Berry in the M30 1500. Cobb finished 6th in 4:21.03; Berry was 7th in 4:22.06. Kent Burno won in 4:00.09

Photo by Sports Pix, Altamonte Springs, Fla

		AUGUST	4-7, 1988	HIPS -		
			WOR-LD RI	col	RDS	
		New			014	
Event	Age		Name	State	Control of the Control	Held by
Mile	M40	4:12.58	Ron Bell	GBR .		Ron Bell
5000	M80	21:57.88	Ed Benham	MD	22:31.82	Ed Benham
10000	M80	44:29.26	Ed Benham	MD	45:49.4	Ed Benham
300H	M50	43.16	Richard Rizzo	NY	44.63	Charley Miller
300H	M55	45.60	William Clark	NJ		Phil Mulkey
300H	M70	. 52.50	Dan Bulkley	OR	53.84	Dan Bulkley
2K-SC			Dan Bulkley	OR	8:52.74	Eugene Keller
300H	M75	61.13	Claude Hills	PA	61.75	Claude Hills
300H	W60	71.74	Pat Peterson	NY	None	
PV	W40	2.45	Phil Raschker	GA	None	
200	M85	38.30	Konrad Boas	NY	40.83	Herb Anderson
400	M85	1:35.52	Konrad Boas	NY	1:42.2	Josef Galia
		A M	ERICAN I	ECC	RDS .	
Mile	M40	4:13.78	Byron Dyce	FL	4:20.9	Web Loudat
JAV	M40	61.44	Edwin Morland	KS	None	
JAV	M45	52.44	George Reynolds	PA	None	
JAV	M55	45.96	Jack Shields	GA	None	
80H	W60	20.78	Pat Peterson	NY	None .	
HJ	W60	1.12	Pat Peterson	NY	1.12	Pat Peterson
TJ	W55	8.41	Magdalena Kuehne	CA	7.96	Magdalena Kuehn
TJ	W60	6.97	Bernice Holland	OH	4.42	Mary Holbert
5K-RW	W60	32:11	Ruth Leff	WI	32:51	Ruth Leff

C

B

sh

29

Go

rec

tea

100

wh

in

10,

ow

300

trip

Nationals Draw 920 to Florida

Continued from page 25

the 300 hurdles, upsetting world 400H champion Gary Miller.

- · Cliff Bedell, 50, of Scottsdale, Ariz., capping a brilliant year, won both the 800 and 1500 over the tough Pete Richardson, 53, of Manteca, Calif., 2:08.39 to 2:09.46 and 4:23.93 to 4:29.23.
- · Joe Fodor, 50, of Akron, Ohio captured the 5000 (16:44) and 10,000 (33:59).
- · Al Henry, of Carson, Calif., won his second straight M50 hurdle title, winning the new 100-meter distance in 14.89 over Charley Miller of Saginaw, Texas (14.98), and added a long jump gold at 19-31/2.
- · Bob Humphries, 52, of Camarillo, Calif., heaved the discus (163-0) and hammer (151-2), while world M50 javelin record-holder (215-9), Larry Stuart, of El Toro, Calif., threw 194-6.
- The Arizona Masters won both the 4 x 100 and 4 x 400 relays. The Southern California Striders took the 4 x 800.

M55-59

Bruce Springbett, 56, of Los Gatos,

Calif., the National Masters Outdoor Coordinator, looked magnificent in winning the 100 (12.09) and 200 (24.63) by Florence Griffith-style margins.

- Oregon's Harold Hitt took the 400 (58.00), while Seattle's Ralph Miller, 56, repeated his front-running victory of 1987 with a 61-68 = 2:09.64 in the 800. Jim Sutton, 57, of Reading, Pa., tried to stay with Miller on the first lap, but faded to a 2:19.85, still good for second.
- Sutton successfully defended his 1500-meter crown, however, with a convincing win over Louisiana's Jimmie Tennison, 4:42.05 to 4:46.01.
- · Atlanta's Phil Mulkey, 55, the U.S. M55 decathlon champion, won four close personal battles to top off a big year with four gold medals, three silvers and a bronze. In the 100H, he outleaned Larry Pratt, 15.53 to 15.67. In the pole vault, he dethroned U.S. and world champion, Jerry Donley, 12-0 to 11-6. "Beating Jerry made my week," Mulkey said. "He's so tough, I've only beaten him a couple of times in 36 tries." In his last long jump attempt,

Mulkey bested defending champion, Dave Jackson, 18-11/4 to 17-41/4. His shot put win was perhaps the most dramatic. The shot was scheduled at the same time as the vault, so Mulkey missed the first four rounds. He finished his vault, raced to the shot put ring, and found there were two rounds left. With a leading throw of 43-5, Virginia's Len Olsen probably felt he had the event won, but he couldn't match Mulkey's final toss of 44-21/2.

- · One of Mulkey's silvers came in the 300H, where he couldn't catch New Jersey's Bill Clark, who set a new world M55 record of 45.60.
- Dave Jackson again won the triple jump (39-111/4) and Atlanta's Jack Shields established a new U.S. M55 record of 150-9 with the new IAAF javelin.
- Tom White, 56, of St. Petersburg, Fla., shocked defending champion, Max Green, of Taylor, Mich., in the 5000 walk, 27:11 to 27:12. But Green evened the score with a win in the 20K walk, 1:57:12 to 1:58:49.

- The sprints were divided between Florida's Ed Schuler (100, 12.87), North Carolina's Jim Law (200, 26.16) and Alabama's Gordon Siefert (400, 60.34).
- · Gunnar Linde, 60, of Venice, Calif., won the 800 (2:24.57) and 1500 (5:04).
- Jim O'Neil, 63, of La Jolla, Calif., kept his 10,000 title in 37:36 (possibly one lap short), but withdrew because of an injury from the 5000, which Georgia's Dick Benson handled in 20:05. It was the 21st consecutive appearance for O'Neil — the only athlete to have competed in all 21 national championships.
- Alabama's Buck Bradberry notched the 100H (15.60), long jump (17-41/2) and triple jump (33-51/4), while Phil Brusca, 61, of St. Louis, annexed the shot (47-0), discus (143-3) and javelin (129-8).
- Bob Mimm, 63, of New Jersey, walked to easy wins in the 5000 (27:22) and 20K (1:59:35).
- Gene Harte (61.3) and Bob Watanabe (60.6) each made up about 40 meters on other runners in their 3rd and 4th legs to dramatically win the 4 x 400 relay. Dallas T&F Club won the 4 x 100, while Birmingham TC took the 4 x 800.

M65-69

- Floyd Simmons, 65, of Charlotte, N.C., dominated the throws with three victories in the shot (38-8), discus (114-11) and javelin (139-0).
- There were five double winners, including John Alexander, who edged fellow Texan and 100-meter champ, Tim Murphy, in the 200, 27.75 to 27.80, and easily won the one-lapper in 63.19.
- · Archie Messenger of Campton, N.H., was impressive with big wins in the 800 (2:29.94) and 1500 (5:03.53).
- Bart Ross of Florida couldn't keep up with Messenger in the 1500, but rolled to solid wins in the 5000 (19:55) and 10,000
- World Games gold medalist, Bob Hunt, of Anaheim, Calif., won both hurdles in 18.52 and 51.33.

It's In The Genes

Three generations in one family competed in the same events in the 1988 TAC National Masters Championships: Uncle: Burt DeGroot, 81, San Clemente, Calif.; Niece: Sally DeGroot Polk, 58, Albuquerque, N.M., and Grand Niece: Linn (DeGroot) Polk Dunton, 31, San Diego, Calif. (Linn is Sally's daughter.)

All three competed in the weight events, and, collectively, they won eight gold and three silver medals.

Sally won all four weight events in the 55-59 division. Burt set a new American record for age 81 in the discus, to go with his U.S. 80-84 division discus record. Linn won two firsts and two seconds in the 30-34 age divi-


Remarkably, Sally has been practicing the weight events for only the past three months prior to the Nationals. She formerly competed in masters swimming at the national level. She is the daughter of the late Dud DeGroot, Stanford University football captain and All American, 1922, and member of the U.S. Olympic Rugby team which won the gold medal in the Olympics in Paris, 1924. -

Burt is a former Stanford pole vaulter, selected to the NCAA Track and Field Honor Roll,

There must be something to "athletic genes" being inherited.

- 1948 Olympian Boo Morcom, now living in Wilmot Flat, N.H., edged California's Dave Brown in both the high jump (4-4 for both) and pole vault (10-4 to 9-0).
- Colorado's Harold Wright captured both walks in 30:31 and 2:14:43.

- In the absence of Payton Jordan, Rocky River, Ohio's Bill Weinacht, 71, won the 100 (14.12), 200 (28.72), and 400 (67.99). It was the second straight national 400 title for the world M70 400 gold medalist.
- · Dan Bulkley, 71, of Phoenix, Oreg., who had won four gold medals in Melbourne, won the same four events in Orlando and set two world M70 records in the 300H (52.64) and 2000-meter steeplechase (8:38:17). He also won the 800 in a close, come-from-behind victory over Florida's Jay Sponseller, 2:36.30 to 2:37.90, and added the 1500 in 5:29.63. He was upset in the 80-meter hurdles by California's Al Guidet, 15.00 to 15.16.
- The field events were closely contested, with only Tom McDermott, now living in Continued on page 27



New Jersey's Bob Mimm, 63 (1339), wins the M60 5000-meter racewalk in 27:21.9, at the U.S. National Masters Track & Field Championships in Winter Park, Fla.

Photo by Sports Pix, Altamonte Springs, Fla.

Nationals Draw 920 to Florida

Continued from page 26

Bradenton, Fla., able to win two, in the shot (38-9½) and hammer (139-0).

- Max Gould, 71, of Toronto, won both walks over New Jersey's Don Johnson, 29:46 to 32:12, and 2:11:49 to 2:17:00. Both Gould and Johnson (as first American) received two gold medals.
- The West Florida Runners was the only team to contest all three relays.

M75-79

- California's Bert Morrow notched the 100 (15.68), 200 (32.64) and 80H (16.62), while New York's Bill Brobston took golds in the 1500 (6:27.76), 5000 (22:52), and 10,000 (46:10).
- Pennsylvania's Claude Hills lowered his own world M75 record with a 61.13 in the 300H. He also won the high jump (4-0) and triple jump (25-3½).
 - · California's Jim York won two gold


medals with a 101-8 hammer throw and a 37-7 shot put.

M80-84

- As mentioned above, Benham was the star of this division with his two world records, and four gold medals, but Byron Fike, 80, of Tallmadge, Ohio wasn't chopped liver with three wins in the 100 (16.04), 200 (34.26), and 400 (80.35). Fike challenged the great Benham in the middle-distances, but Benham prevailed in both the 800 (3:09 to 3:42) and 1500 (6:10 to 8:02).
- Burt DeGroot, 81, of San Clemente, Calif., won the discus (85-5) and hammer (56-0).

M85-89

 Once again, three of the most remarkable athletes on the planet put on quite a show. Colorado's Herb Anderson, 86; New York's Konrad Boas, 85; and Indiana's Arling Pitcher, 86; went head-to-Continued on page 28



Atlanta's Phil Mulkey, 55, goes over the bar at 12-0 to win one of four gold medals in the U.S. Nationals in Orlando.

Photo by Sports Pix, Altamonte Springs, Fla.

1988 U.S. NATIONAL MASTERS TRACK & FIELD CHAMPIONS — ORLANDO, FLORIDA — AUGUST 4-7 M35 M40 M45 M50 M55 M60 M65 M70 M75 MBO MAS 100 McCorkle McCoy Whitley Little Miller B Springbett Schuler Murphy Weinacht Morrow Fike Anderson Liddell Whitley 200 McCoy Little Miller B Springbett Law Alexander Weinacht Morrow Fike #Boas Liddell Whitley 400 Thiel Johnson Rizzo Hitt Seifert Alexander Weinacht White Fike #Boas 800 Burno Isaac Mason Franklin Bede11 Miller R Linde Messenger Bulkley Zekitamer Benham Shirley Benham 1500 Burno Isaac Holbrook Bedel1 Sutton Linde Messenger Bulkley Brobston #Benham Quakenbos 5000 Avita Isaac Hallop Coffman Fodor Tennison Benson Ross Woods Brobston #Benham Fodor 10000 Heffernan Cohen Banning Brown B Mulkey Guidet Bradberry Hunt Brinker Viltz Williams HH Liddell Henry #Bulkley #Hills Morioka #Clark Watanabe Hunt Liddell. Kelly #Rizzo IH Druckrey Espy #Bulkley Everhart Slocumb Culling Bryant Granby Merville Barker Faxon SC MorningstarHills Pitcher Gillchrist Morcom Winters Richardson Newton HJ Howard Haynie Pitcher Vernon Johnston Mulkey Grosh Morcom Neutzling Holmes Miller G PV Wilson Rogers Gonzalez Anderson Bradberry Johnson J Broadbent Mulkey Whitley Wener Henry McCorkle Kruse Kennell Bradberry Hills Anderson Jackson Kelly J Woolfolk Lucci Winters TJ Turner G Garthune Anderson McDermott York Brusca Simmons Klehm Bolton Mulkey Silvers Kamla Neville SP Aldrich Joslin DeGroot Anderson Simmons Brusca DT Bull Umshler TruckenbrodHiggins Humphreys Gonzalez McDermott *York DeGroot Bergenback Ricciardi England Martinez Higgins Humphreys HT Collins P Daniels Colon Wood Coleman Brusca Morland * Reynolds Stuart *Shields JAV Bull Sing Gould Nellis Wright Funkhouser Fredericks Skinner White Mimm 5K-W Heiring Gould Wright Funkhouser Fredericks Knifton Oliver Green Mimm 20K-W Heiring West Florida Runners Dallas T&F Club Arizona Masters Hurricane Sports Club Dallas Masters 4x100 Los Angeles Valley TC West Florida Runners West Valley TC Arizona Masters Greater Rochester TC 4X400 West Florida Runners Birmingham TC So. Calif. Striders East Cobb Striders St. Louis Masters 4X800 W70 W75 WBC W65 W60 W35 W40 W45 WSO W55 W30 Peebles Smith M Mitchell Obera Kuehne Drumgole Raschker 100 Bryant Stiegelme'rPeterson Peebles Smith M Obera Bryant 200 Farster-G Raschker Mitchell Peebles Jacobs MacDonald Obera Stieg'meierPeterson 400 Bryant Searcy Pinto Mehl Granstrom Peebles Hoagland St'gelmeierDavis Houlton Upton 800 Corr Shafer Davis Peebles Mehl Cavicchi Cleveland Hoagland 1500 Sedwick Shafer Oshier Pembroke Granstrom Mehl Davis Cullen Dameron 5000 Green Greer Vogt Davis Meh 1 Hodges 10000 Vogt Brown Cullen *Peterson Miller C нн Raschker Carter A #Peterson IH Raschker *Peterson Miller C Raschker Primmer HJ #Raschker PV Sullivan *Obera Kuehne Carter A Raschker Ы Thompson Farster-G * Holland Miller 3 * Kuehne Carter A TJ Raschker Holland Miller C Polk Hilliard Struppeck SP Dunton Searcy Holland Miller C Polk Hilliard Green L Struppeck DT Dunton Polk HT Carpenter Holland Miller C Polk Green L Struppeck JAV Carpenter HottensmithJacobs -Leff Smith S Peare Sedlak Kroesen 5K-W Henry Hottensmith--Smith S Sedlak Kroesen 20K-W Atlanta TC 4X100 Track Shack 4X400 Track Shack Track Shack 4X800 *Pending American Age-Group Record *Pending World Age-Group Record

Graeme Shirley's 243 Seconds to Glory

by DAVID PAIN

The two years since Graeme Shirley turned 40 have proved extremely frustrating, as well as disappointing, for this dedicated San Diego Track Club member.

Graeme, on becoming a master, had looked forward to making a mark in his division in the 800 and 1500 and had the performance in local competition to justify his high expectations.

He had trained hard to lead a very disciplined and competition-oriented life in anticipation of winning a national championship at the TAC National Masters Track and Field Championships to be held on Long Island, N.Y., in the summer of 1986.

Graeme settled on the 800 as his objective and believed a 1:57 or 1:58 effort could win. That year, no preliminaries were held. The race was to be decided on two timed sections, and, as luck would have it, Graeme got seeded into the slow section. He protested but the officials were adamant and refused to seed him to the faster section. In his frustration, he blazed through the first 400 in approximately 58 seconds, and had 20 meters on the rest of the field. He held on and finished in a creditable 1:59.05 and tied George Mason, who ran in the prior race, for third. Bill Stewart won the fast heat in 1:58.80 and second place was 1:58.83. Clearly, had Graeme been properly seeded, he could have improved by .25 of a second and won the gold medal.

Shirley's luck was no better at Eugene last year in both the 800 and 1500, where he placed 10th and 12th, respectively.

This year, at age 42 in Orlando, was a different story, however, as he pointed for the 1500, well-trained, fit, and very determined. Due to the problems experienced in 1986 it had been decided the 800 and 1500 would no

longer be run in timed sections and the meet was extended from 3 to 4 days, giving an extra day's rest for those contesting these events.

In the semi, Graeme ran an extremely disciplined 1500, placing himself comfortably in the pack, holding back and finishing 2nd at 4:11, which was faster than the winning time in the other heat. In all, 27 runners, age 40-44, entered, with 12 making the final.

Graeme had run a 4:03 only 2 weeks earlier which could be good enough for a medal.

The weather in Florida, as expected, had been very hot and humid with intermittent torrential rains. Saturday evening, however, the night was relatively cool and windless. An earlier threat of rain had subsided. (It had rained every day but non fell during the major competition hours.)

In the final, on the gun, Graeme got good position in the leading group but was forced to run off the shoulder of his competition. He went through the first 3 laps in 64.4, 66.7, and 66.8, running with his usual quick stride and economic but flowing and effortless style. He appeared confident and moved up to the leader in the final lap, taking the lead with approximately 200 to the finish. At that point, he kicked and knew he had the race in hand. He won with about 10 meters on the second place finisher. He did 60 or 61 seconds for the last quarter for a final time of 4:03.9.

On crossing the finish line, Graeme threw his hands into the air over his head in a gesture of victory, disbelief and final achievement of a goal long sought. Thus did he, in 243 seconds gain his moment of glory in the toughest running event and age division of the National Masters Championships.

Nationals Draw 920 to Florida

Continued from page 27

head in nearly every event. When the dust had cleared, Anderson left Showalter Field with five gold medals; Boas had two world M85 records; and Pitcher had two golds and a fistful of silvers. Anderson won the 100 (18.94) in a close contest over the other two. Both Boas and Anderson broke Herb's M80 200 mark of 40.83; Boas clocking a fast 38.30 to Anderson's 40.82. Boas clocked 1:35.52 in the 400 to break Josef Galia's world standard by seven seconds. Anderson went on to take the shot, discus, long, and triple jumps, while Pitcher was best in the high jump and pole vault.

W30-34

- Rosalyn Bryant, 32, a national class open runner from Los Angeles, was outstanding with easy wins in the 100 (12.50), 200 (24.92), and 400 (56.48).
- Double winners were Houston's Rebecca Vogt, 32, in the 5000 (20:14) and 10,000 (39:22); San Diego's Linn Dunton, 31, in the shot (37-3) and discus (127-7); El Toro, Calif., resident, Sheila Carpenter, 32, in the hammer (94-0) and javelin (165-10); and Kathy Nelson, 33, of Rapid City, S.D., in the walks (5000, 32:28 and 20K, 2:21:41).

W35-39

- Penny Farster-Gilkey, 36, of Rogue River, Ore., lost her national 100 title to Georgia's Donnis Drumgole (13.08 to 13.27), but won the 200 (27.50) and long jump (15-1).
- Betty Searcy, 37, of the Bronx, N.Y., took a tough 400 in 61.86 and added the shot (31-1/4) for an unusual double.
- Nancy Shafer, 37, of Bowling Green, Ohio, unleashed a tremendous kick to defeat the world W35 champion, Debbie Anderson, of Terre Haute, Ind., 2:19.83 to 2:24.35. Shafer added the 1500 in 4:42.86 for an eight-second win over Georgette Green, 39, of Texas, who won the 5000 in a fast 17:26.
- Colorado's Lorraine Green copped the discus (74-8) and javelin (73-4½).
- Viisha Sedlak, 39, of Boulder, Colo., who won both walks in the World Games in Melbourne, was an easy winner in the 5000 (26:00.9) and 20K (1:55:21). "I turn 40 next

month and am looking forward to repeating in Eugene next year," she said.

W40-44

- Phil Raschker was the star of this division, again, with wins in the 100 (12.81), 200 (26.04), 80H (12.79), 400H (75.03), HJ (4-9¾), PV (WR 8-½), LJ (14-7¼), and TJ (33-1). Her ninth gold medal came as the anchor leg of the Atlanta TC's 4x100 relay (55.00).
- Lurline Struppeck, 41, of Baton Rouge, La., won the shot (34-0), discus (98-11) and javelin (133-1), while Linda Kroesen, 43, of Van Nuys, Calif., took both walks.
- Tough competition in other events prevented any other multiple winners: Jennifer Pinto of Brooklyn, N.Y., bested Atlanta's Susan Houlton in the 400, 64.12 to 65.58; Houlton nosed out New York's Nancy Oshier in the 800, 2:28.24 to 2:28.56; Oshier defeated Orlando's Judy Greer in the 1500, 4:57 to 5:11; Greer topped New York's Kathy Brown in the 5000, 18:23 to 18:39; and Brown ran a strong 10,000 in 38:13.

W45-49

- New York City's Marilyn Mitchell bested Mary Luker, of Austin, Texas, in the 100 (12.81 to 13.73) and 200 (27.96 to 29.59).
- Houston's Mary Cullen garnered the 5000 (22:08) and 10,000 (45:07), while Florida's Vanessa Hilliard took the shot (33-2) and discus (90-7).
- Georgia's Ann Carter won three golds in the 80H (18.03), long jump (11-1/2) and triple jump (22-1/4), and Michigan's Jeanne Bocci repeated in the walks (30:03 and 2:05:33).

W50-54

- Christel Miller's six wins came in the 80H (15.46), high jump (4-1¼), triple jump (27-2½), shot (31-3¾), discus (78-7), and javelin (96-4). Despite the six triumphs, Miller only asked for one gold medal. "One is all I need," she said. "What would I do with six? I compete for the fun of it, not for medals."
- As usual, the other star of this division was Irene Obera of Fremont, Calif. At age 54, she's at the end of her age-group, but Obera repeated as national champion (she's also the world champion) in the 100 (13.48), 200 (28.43) and 400 (67.09), beating a competitive Marilyn Fitzgerald, Yardley, Pa., in each.

of

da

tic

ho

fa

VO

ev

TH

ch

of.

pr

co

an the

Fi

thi

dis

Scl

- Jeanne Hoagland, 51, of Los Angeles, who's been running less than two years and who set the W50 mile record (5:29.39) in Australia last December, attempted to break Gretchen Snyder's W50 800 mark of 2:33.0. She came up short, but still won handily in 2:30.30, and added the 1500 in 5:24.81.
- Another Angelino, Sheila Smith, 52, won both walks in 29:47 (5000) and 2:10:29 (20K).

W55-5

• Sally Polk, 58, of Sandia Park, N.M., won all four throws, while Sally Stiegelmeier of Berea, Ohio, and Magdalena Kuehne of Tujunga, Calif., each won three. Kuehne edged Stiegelmeier in the 100 (16.47 to 16.51); Stiegelmeier got Continued on page 29



Some of the masters athletes, now in their 60s, 70s and 80s, who competed in Balboa Stadium's first track meet in 1968 and their 20-year-reunion meet in San Diego are, from left, Joe Maclaughlin, Hal Wallace, Ray Gil,

Merle Hamilton, Avery Bryant, Dave Pain, Augie Escamilla, Bob Tetrick, Sing Lum, Charles McMahon, Jerry Seifert and Pete Mundle.

-Reflections on the Nationals-

After the exciting ICI Legends Mile at the 1988 National Masters Track and Field Championships, Ron Bell, who broke his own world M40 mark of 4:16.2 with a blistering 61-second last lap to hold off Florida's Byron Dyce and win in 4:12.58, said he was pleased he didn't disappoint the crowd and the organizers of the event.

"We didn't want a tactical race," he said. "We wanted a fast time."

Bell said he got together with Phil Barker, a fellow Englishman who was vacationing in the states and who won the M40 steeplechase on Friday.

"Phil agreed to take it out in 63-63,"
Bell said. (Barker's actual splits were 62-65). Then John (Dixon) and I agreed one of us would push the pace on the third lap."

Dixon took over after Barker's 2:07, and pushed a 64-second third lap to hit the bell lap at 3:11. Meanwhile, Harry Nolan was running a strong third.

With 300 to go, Bell moved to the front, as Dyce moved up.

"I had something left," Bell said, "and I had to use it when Dyce came up on my shoulder around the turn."

Nolan passed a tiring Dixon for third in perhaps the best race (4:15.38) of his masters career.

"It was an honor to beat Dyce," Bell said. "I had to go fast to dull his kick."

Web Loudat, despite finishing seventh, was ecstatic. "My feet never left the ground the whole race," he said.

The conditions turned out to be ideal for the race. "We were worried about rain," meet director Nick Gailey said. "In fact, it was raining two miles away, but it stopped before it got to us. We were lucky."

The weather was cooperative during the entire meet. The heat and humidity of a Florida summer is legendary. And while the heat (95 degrees during the day) and the humidity (usually more than 90%) lived up to their reputations, the rain stayed away except for a couple of brief flourishes in the offhours. Tornado warnings were flashed, but the powerhouse Florida storms

Gailey assembled more than 250 volunteers, some of whom worked every day from 7 a.m. to midnight. The more than 60 officials, led by chairman Brian McEachran and clerk-of-the-course, Herman Mancini, were praised for their professionalism and courtesy.

failed to materialize.

The Bob Mosher track was first rate and Mosher, himself, was on hand for the opening ceremonies.

The field event facilities at Showalter Field were exceptional. Four long/triple jump pits, double high jump pits, three javelin and shot areas, and two discus areas provided smooth, onschedule competition.

"The pole vault was handled better than any masters meet I've been in," said Altanta's Phil Mulkey.

Medical, first aid, and massage facilities were available at no cost. There was rarely a long line for a massage, as three or four masseuses were on duty.

Newspaper and TV coverage of the meet was well above average, The Orlando Sentinel printed results on Saturday and Monday, and ran a halfpage story and photo on Sunday of the masters mile and related action. Two TV stations covered the meet and reportedly broadcast favorable stories.

Spectators paid a \$2 fee to enter, and organizers took in \$2000 from this source.

The no-false-start rule was strictly enforced; about four sprinters were disqualified for false-starting.

To appeal an official's ruling, a \$25 was required (refundable if the appeal was granted). No appeals were filed.

Some areas, however, were not up to

"We didn't do as well as I'd hoped," said Gailey, a perfectionist. "This was our fourth national championship meet this summer, and it was too much. Our officials were exhausted. We had 178 officials signed up, but only 65 showed up. It put a strain on those who came. By the last day, all they wanted to do was go home."

Gailey said he lost a couple of key people just before the meet began. As a result, the flow of paper-work backed up. Results were delayed, were often incorrect, and were not as readily available as Gailey's pre-meet plan had forecast.

The lap-counting in the 10,000 and 5000 was ragged.

"I'm frankly embarrassed," Gailey said, after learning that several 10,000 runners ran a lap short. "I have no excuse. The lap-counters have been doing this for years with no mistakes, but they just weren't used to a masters meet (where runners frequently lap and are lapped by others)."

The javelin runway was criticized. "It wasn't tartan and it wasn't grass," complained Christel Miller. "You just couldn't get any run-up on it."

The idea of scheduling heats in the 1500 and 800 on Thursday and Friday, and the finals on Saturday and Sunday, looked good on paper. But with the 1500 late on Saturday night and the 800 early on Sunday morning, many runners either scratched from one or ran sub-par.

The competition started at 7 a.m. each day, went to about 11 a.m., adjourned to wait out the heat until about 4 p.m., then went until midnight. That generally worked well, except for complaints about having to get out of bed at 5 a.m. The meet kept on schedule,

except for Saturday night. A few complained they didn't get word of the 800s being moved up an hour on Sun-

The relays, normally held on closing day, were run on Friday and Saturday nights, causing some problems. Gene Harte and Bob Watanabe of the Los Angeles Valley TC each made up 40 meters on their rivals to win the 60-69 4x400 relays, clocking 61.3 and 60.6, respectively, in a marvelous effort. But the next day, they had nothing left for their individual 400 races.


The hotel locations dimmed the ambiance of the meet. Instead of one central hotel, there were three head-quarters hotels, separated by over a mile, and many late registrants couldn't get into any of the three. Shuttle buses ran regularly from the three hotels to the track, but it was a 25-40 minute ride, depending on traffic, which was often heavy. And there

was no shuttle service between the hotels. People were all spread out.

The ideal location for a major masters meet is at a university with on-campus residence halls and a central cafeteria, all close to the track. Such will be the case next July 20-23, when the 1989 nationals will be held on the campus of San Diego State University.

Many participants and their families added to their enjoyment of the meet by visiting famed Disney World and Epcot Center. Some drove to the Kennedy Space Center. The Orlando area is already a major tourist attraction, with dozens of Disney World imitations dotting the landscape. Money is flowing into the state at a rapid rate, and building proliferates. If it isn't already, Orlando will be a mandatory stop on any foreign tourist's agenda within five years.

-Al Sheahen



M45 100 runners strain for the finish, Southwest Regional Championships, May 28, New Orleans.

Nationals Draw 920 to Florida

Continued from page 28

revenge in the 200 (33.39 to 33.99) and easily won the 400 (76.29) and 800 (3:16). Kuehne was rewarded in the LJ (12-0) and TJ (27-7).

W60-64

- Pat Peterson's six wins came in the 100 (16.84), 200 (35.49), 400 (87.24), 80H (AR 20.78), 300H (WR 71.74), and HJ (AR 3-9).
- Bernice Holland of Cleveland, Ohio, who won two golds and a bronze in Melbourne, annexed four events, including a U.S. W60 triple jump record of 22-10½, along with the shot (30-11¼), discus (90-0) and javelin (83-2).
- A record-high six women entered the jayelin and discus.

W65-69

• Only five women entered this division, so Carol Peebles, 67, of Fond du Lac, Wisc., made the most of her opportunities with five wins in the 100 (19.78), 200 (41.39), 400 (96.12), 800 (3:58.10) and 1500 (7:59.75).

• Three of those five entered the 5000 walk, won by Ohio's Lavonne Hottensmith (35:06), who also captured the 20K in 2:36:55.

W70-74

- Boulder, Colorado's Pearl Mehl, 74, defended her titles in the 800, 1500, 5000 and 10,000, but lost her 400 crown to fellow Coloradan, Velma Jacobs of Greeley. In a terrific three-way battle, Jacobs (1:43.00) outleaned Brooklyn's Marjorie Smith (1:43.80) and Mehl (1:45.90).
- Smith won the 100 in 20.00 over Jacobs (20.60) and Mehl (21.70), and the 200 in 43.90 over Mehl (45.60) in the closet competition this division has ever seen.

W75.79

• Only one athlete signed up for this division: Ivy Granstrom, 76, of Vancouver, B.C. Granstrom is blind, and runs accompanied by her guide, Paul Hoeberigs. She won the 800 (4:21) and 5000 (31:33).

CLUBS

Below is a partial list of masters track & field and long distance running clubs arranged by region. Some offer workout facilities. Most have social programs and annual awards. If you'd like to find out more about what's going on in your area, contact one. To have your club listed, please send the necessary information to National Masters News, P.O. Box 2372, Van Nuys, CA 91404.

EAST

Greater Boston Track Club P.O. Box 236 West Newton Village MA 02165 617/969-9808

Liberty AC 14 Rutland St. Cambridge, MA 02138

Syracuse Chargers Track Club c/o N.E. White 18 Foxcroft Drive Fayetteville, NY 13066

N.Y. Masters Sports Club 363 Edgecombe Ave. #54 New York, NY 10031

Atalanta TC c/o Bob Glover 236 E. 78th, Box 6 New York, NY 10021

Annapolis Striders P.O. Box 187 Annapolis, MD 21404

Potomac Valley Seniors TC Lynda Durfee 250 S. Whiting St.-315 Alexandria, VA 22304 703/370-5646

West Pennsylvania TC 1245 Alamae Rd. Washington, PA 15301

Shore Athletic Club Sanford Kalb 438 Addison Road Howell, NJ 07731

The Achilles Heel (for disabled) 9 East 89th St. New York, NY 10128 212/398-0348

Greater Rochester TC P.O. Box 258 Brockport, NY 14420 Dick Withrow, Pres. 716/637-8151

North Jersey Masters P.O. Box 56 Ridgewood, NJ 07450

Cambridge Sports Union Lisa Doucet 158 Hillside Rd. Watertown, MA 02172

Boston Athletic Assoc. RC 15 Mt. Ash Rd. Hyde Park, MA 02136

Merrill Lynch Athletic Club 517 Highway 33 Englishtown, NJ 07726

New Jersey Striders P.O. Box 742 Madison, NJ 07940

Central Park TC 945 Fifth Ave., #3A New York, NY 10021

New York Pioneer Masters c/o G. Shane 2400 Sedgwick Ave., Suite 25C Bronx, NY 10468 212/733-8767 Tri-State Masters T&F Club c/o Wayne Vaughn 734 W. Franklin St. Hagertown, MD 21740 301/733-6076

Buffalo Belles and Brawn 266 Puritan Rd. Tonawanda, NY 14150

Taconic RRC P.O. Box 99 Baldwin Place, NY 10505 212/370-7577

Sugarloaf Mountain AC P.O. Box 659 Amherst, MA 01002 Mr. Don Grant 413/584-7725

Philadelphia Masters Track Assoc. c/o Peter Taylor 3120 Schoolhouse Lane (J-A9) Philadelphia, PA 19144 215/842-3807

SOUTHEAST

Central Florida Masters P.O. Box 1824 Deland, FL 32721 904/736-0002

Richmond T&F Club P.O. Box 6701 Richmond, VA 23230 Attn: Bill Cole

Virginia Track Club P.O. Box 5696 Charlottesville, VA 22905

Huntsville TC 8811 Edgehill Dr. Huntsville, AL 35802

Atlanta TC 3097 E. Shadowlawn Ave. NE Atlanta, GA 30305

Memphis Runners TC P.O. Box 17981 Memphis, TN 38187-0981 901/683-MRTC

Port City Pacers P.O. Box 16907 Mobile, AL 36616 Star City Striders P.O. Box 8331

Roanoke, VA 24014

Spartanburg StrYders
266 South Pine Street

266 South Pine Street Spartanburg, SC 29302 Attn: Becky Littlefield

South Carolina Masters TC c/o CPT John Roehr 3rd Region, USACIDC Fort Jackson, SC 29207 803/751-5129/7664

Greenville Track Club P.O. Box 16262 Greenville, SC 29607 Jack Gillmore: 803/242-6600

Nashville TC 2709 Linmar Ave. #5 Nashville, TN 37215

Palm Beach T&F Assoc. 6301 Dockside Circle Greenacres City, FL 33463 407/968-7171

North Carolina RRC P.O. Box 26761 Raleigh, NC 27611 919/876-8347

MIDWEST

Midwest Masters Wendell Miller 351 Birkdale Ave. Lake Bluff, IL 60044

Miami U TC Rich Ceronie Millet Hall Athletic Dept. Oxford, OH 45056

Legend Harriers Roger Toothman 6543 Beecher Rd. Granville, OH 43023

Hoosier Track Club 305 South Barton Indianapolis, IN 46241 317/241-5446

Dayton Masters Track Club Inc. Robert Jones 4867 Germantown Pike Dayton, OH 45418 513/268-7341

Over The Hill TC 4173 Wilmington Rd. South Euclid, OH 44121

Wisconsin United AC Jerry Robinson 1205 Manhasset Pl. Madison, WI 53711 608/271-6725

Fitness Track Club c/o Stan Allen & Presley Yates 12954 Asbury Pk. Detroit, MI 48221

Cleveland Masters TC, Inc. Clarence Johnson 14806 Judson Dr. Cleveland, OH 44128 216/295-0826

Wolfpack Track Club Jim Pearce 2449 Southway Dr. Columbus, OH 43221 614/294-4606 (days)

Ann Arbor Track Club P.O. Box 7551 Ann Arbor, MI 48107 Don Sleeman 313/426-5430

Indianapolis TC c/o Mark Daly 901 W. New York St. Indianapolis, In 46223 317/274-6780

Ohio River RRC 933 Kenosha Kettering, OH 45429 513/299-7461

MID AMERICA

Mid-America Masters P.O. Box 14668 Lenexa, KS 66215

Lawrence TC P.O. Box 3743 Jayhawk Station Lawrence, KA 66044

Lincoln TC 2900 John Ave. Lincoln, NE 68502

Prairie Striders Box 267 Brookings, SD 57006 St. Louis TC 6611 Clayton Rd., No 200 St. Louis, MO 63117 314/862-SLTC

St. Louis Metro Masters T&F Assoc. Jim Irwin 536 Windsor Mill Dr. Ballwin, MO 63011 314/394-4166

SOUTH WEST

Tulsa Running Club P.O. Box 300 Tulsa, OK 74102

Space City Masters
John Hartfield
15106 Chasehill Dr.
Missouri City, TX 77087
713/721-9388

Houston Masters Sports Assoc. Tom McBrayer 7733 Moline Houston, TX 77087

Dallas Masters T&F Club Joe Murphy 4308 N.C. Expressway, S-206 Dallas, TX 75206 214/824-3800

West Texas Masters P.O. Box 1584 Ozona, TX 76943 915/392-3773

King of the Hill TC Charles Wimberley 48 Chateau Haut Brion Kenner, LA 70065 504/467-1197

Sante Fe Striders P.O. Box 1818 Sante Fe, NM 87501

Oklahoma City Running Club 2408 N.W. 112th Terrace Oklahoma City, OK 405/752-9097

Louisiana Lightning TC Dan Thiel 1459 Verna St. New Orleans, LA 70119 504/486-8066

New Orleans TC, Inc. P.O. Box 52003 New Orleans, LA 70152-2003 504/482-6682

WEST

Tahoe T&F Club c/o Joan Stratton P.O. Box 9089 South Lake Tahoe, CA 95731

Valley Isle RRA P.O. Box 330099 Kahului, HI 96733 242-6042

Los Gatos Athletic Assoc. P.O. Box 1328 Los Gatos, CA 95031

Seniors TC c/o Hal Winton 24409 S. Meyler St. Harbor City, CA 90710

L.A. Patriots
Marvin Thompson
P.O. Box 2981
Beverly Hills, CA 90213-2981
213/388-9689

San Diego Track Club P.O. Box 7853 San Diego, CA 92107 619/270-SDTC Southern California Striders John White 200 Costa Court Fullerton, CA 92631 714/871-6532

San Diego Athletic Assoc. P.O. Box 829 Del Mar, CA 92014 619/755-3658

West Valley TC P.O. Box 459 San Carlos, CA 94070

West Valley Joggers & Striders
1124 Kennington Ave.
Sunnyvale, CA 94087
408/246-2651
Golden Gate Race Walkers
106 Sanchez St. #17
San Francisco, CA 94114
Empire Runners
4700 Fougler Dr.
Santa Rosa, CA 95405
Northern California Seniors TC

2766 Summit Dr. Hillsborough, CA 94010 Runners For Christ 28681 Rochelle Ave. Hayward, CA 94544 415/537-2706

Fresno Joggers 846 N. Harrison Fresno, CA 93728 209/237-4718 River City TC P.O. Box 255131 Sacramento, CA 95865

916/482-7881

Trojan Masters TC 1404 Wilson Ave. San Marino, CA 91108

Walkers Club of L.A. Membership Chairman 610 Woodward Blvd. Pasadena, CA 91107 818/792-4573

All-American TC Frank Reilly 8307 Joan Lane West Hills, CA 91304 818/716-7280

Hawaii Masters TC P.O. Box 15763 Honolulu, HI 96830-5763

Club West George H. Adams P.O. Box K Goleta, CA 93116 805/687-6323

Corona Del Mar TC David F. Brown 10208 Hamage Ave. Whittier, CA 90604 213/ 941-9968

Nike Coast Dave Rodda 3315 Ladoga Ave. Long Beach, CA 90808 213/421-8334

Easy Striders Walking Club 2718 Monogram Ave. Long Beach, CA 90815 213/429-5739

Gardena Valley Runners Daniel Ashimine 1345 W. 168th St. Gardena, CA 90247 213/327-6960

Loeschhorn's Running Club Dave Reynolds 10810 Warner Ave. Fountain Valley, CA 92708 714/964-4567 L.A. Valley Athletic Club George Simon 15355 Mulholland Drive Los Angeles, CA 90077 818/784-0496

Olympic City Sprinters Willie Martin 2710 Oregon Ave. Long Beach, CA 90806 213/427-8633

Pegasus USA Masters TC Wayne Douglas 52671/2 Village Green Los Angeles, CA 90016 213/295-9497

Pico Rivera Athletic Club 9502 Reichling Lane Pico Rivera, CA 90660 213/942-8774

Point Fermin Flyers Jeffrey Dobra 1454 W. 25th St. San Pedro, CA 90732 213/548-6865

A Running Experience Bob Brown P.O. Box 3209 Long Beach, CA 90803 213/433-7722

San Fernando Valley TC Laurie Kulchin 10631 Lindley Ave. #220 Northridge, CA 91326 818/780-7719

So. Calif. Corporate Athletics Assoc. Kevin Browning 20839 Marshall Way Saugus, CA 91350 818/847-8076 (work) 805/251-7572 (eve.)

Active 5 William K. Sumner P.O. Box 7132 Newport Beach, CA 92660 714/722-9465

NORTHWEST

South Sound Striders c/o Rick Baggett 9807 S. 248 B6 Kent, WA 98031 206/852-8645

Idaho Mountain Masters 10271 Ardyce St. Boise, ID 83704 208/322-6048

Bigfoot Masters c/o Duane Hartman Spokane Community College N. 1810 Greene St. MS-2050 Spokane, WA 99207-5399

Snohomish TC 4261 S. 184th Seattle, WA 98188

Portland Masters Track Club Art Afremow 4185 SW 83rd Portland, OR 97225

Oregon Track Club Masters P.O. Box 11364 Eugene, OR 97440

Phidippides Running Club c/o R.G. Andersen-Wyckoff P.O. Box 2315 Salem, OR 97308 503/399-7057

July


MASTERS SCENE

NATIONAL

• The 6th Annual Road Race Management Race Director's Meeting and Trade Exhibit is scheduled for November 11-13 in Washington, DC. Keynote luncheon speaker will be John B. Holt, General Secretary of the IAAF. For a program schedule, write to Jeff Darman, RR Management, 1201 S. Eads St., Suite 2, Arlington, VA 22202. 703/979-4366.

EAST

- Masters winners didn't hide their talents in the 9th Annual Shelter Island 10K, Long Island, NY, June 4. Jim Crawford (31:50) finished 21st of 1500 runners, and Judy Pickert (39:11) was 17th woman. Don MacKenzie won the M60+ section in 39:33. Winners overall were Zak Barie (29:19) and Christine McMiken (33:44).
- Susan Weisbrod, 44, of Skillman, NJ, steamed to a seven-second 40-and-over win and 20th overall in the heat-plagued (90°) 8th Annual Catch The Sun Run, the largest women's 5-miler in the U.S., on July 17, Westfield, NJ. Second 40+, Irene Jackson, 41, of NYC, was 21st of the 1000+ runners. Jill Martin, 50, of Brooklyn won the 50-54 race with an excellent 32:56 to place 36th.
- Ken Skelly, 42, Barrington, RI, was outright winner (31:31) in the Sharon Independence Day 10K, Sharon, MA, in early July. Ken



Gary Kelmenson, 38, of Santa Cruz, CA, pictured at the Western Regionals, Los Angeles, July 16, wearing his Foothill Community College track uniform that he wore last season as the team's top hammer thrower.

Photo by Jerry Wojcik

Mueller, 51, Bellingham, MA, won the M50 race in 34:05. Ginny Paper, 41, Norwood, MA, was first W40+ in 39:21.

- Masters winners in the Empire National Securities, Inc. (ENSI)/Checkers AC Classic 8K, Buffalo, NY, July 30, were Ken Tocha (28:16) and Joan Zirkelbach (31:37). \$2000 was distributed among the open and masters divisions.
- In a town with a population of 713, it's quite a feat to put on a race where 457 runners show up. What's even better is when Barbara Filutze shows up and sets a new W40 5K record. That is what happened on August 5 at the Fredonia, PA, Fireman's 5K, a TAC-certified, out-and-back, slightly-hilly course where the overall winners ran 15:00 and 17:26. Open runner Diane East was the only one who beat second-female-overall Filutze's 17:40 AR.
- Masters winners in the Jim Latz 5 Mile Beach Run at Twilight in Ventnor, NJ, July 23, were Bill Moreland (41, 29:09) and Debbie Sykes (40, 32:38).

SOUTHEAST

- Buddy Halle, an M60 shot putter and discus thrower, reportedly passed away on July 19. No further information was available at time of publication.
- Vicki Johnson (44, 21:26) was the overall female winner in the Old Dominion 100-Miler, Arlington, June 3. The masters male winner was Dennis Herr (41, 19:27) better known as "The Animal." The Old Dominion is known as an "easy" 100-miler because of the high number of finishers (71 out of 98 this year).
- Masters winners in the Florida Racewalkers Handicap 5K, DeLand, FL., July 16, were Ed Feslenfeld (50, 37:49 with a six-minute handicap) and Goldie Shapiro (60, 42:17 with a four-minute handicap).
- Phil Raschker, 41, was the only female masters athlete competing in the 1988 Olympic Trials in Indianapolis in July. The Atlanta resident leaped 10.90 (35-9) in the triple jump.

MID AMERICA

- New masters runner Ken Feigenbutz continued his domination of St. Louis masters with a 22-second win in 34:09 in the Coca-Cola/Community Federal 10K, July 3. Larry Patterson continued his hold on the M70+ division with a 49:45. Carol Bellora held off Joy Gilbert to take the W40+ title in 41:43. Both masters winners received cash awards.
- On a hot (82°) and windy day (15-20 mph headwinds) in Duluth, Kjell-Erik Stahl managed a ninth-overall 2:25:14 in the June 11 Grandma's Marathon. Surprisingly, Stahl wasn't far ahead of second master Bruce Mortenson (2:26:49). At 38, Jacqueline Gareau was overall female winner with a 2:43:27. In the W40-49 division, Patricia Palmer-Case barely out-did Dorie Quam, 3:23:05/3:23:38.
- At the Longest Day Marathon Weekend in Brookings, SD, July 9-10, masters winners were: marathon: Gary Schmidt (51, 3:18:21) and Sharon Hunger (47, 5:41:45); 10K: Bert Moore (45, 38:34); 5K: Elwood Vetos (45, 18:40) and Maxine Swanson (41, 22:38); 5K Racewalk; Glen Peterson (59, 31:11) and Pat Farrar (56, 33:33).
- On a perfect July 17th, 1733 runners lined the start of the Colorado Springs 10K, the second race in the "Triple Crown of Running" held in the area each year. The first in the series

Binder, Obera Smash Records in Berkeley

by JOSEPHINE F. KOLDA

Under the friendly directorship of Jim Johnson (with the help of all of his family), masters athletes enjoyed competing in the ideal climate of Berkeley on July 30, at Edwards Field, University of California, in the Northern California Seniors T&F Classic. Although some of the contestants who usually compete at this meet were already on their way to Florida, 158 entrants chose to take this opportunity to sharpen up before the Nationals, or to have their own West Coast "nationals."

Laurie Binder set a new 3000 W40-44

American record of 9:58.2, bettering Miki Gorman's previous record of 10:04. Irene Obera long jumped 14-6½ in the W50-54 age group, bettering the 13-3 American record held by Christel Miller.

Another creditable effort was Harry Koppel's M75 100 dash of 14.4, just one tenth off the world record of 14.3 set by Josiah Packard in 1979. Included in exciting competition at the meet was the M40-44 800, with George Mason and Ron Jensen going head to head for the last 150, Mason getting the nod at the wire, and both with a time of 1:59.5.

was the Garden of the Gods 10-Mile in June, where Rosalia Gehling and John Swartz were top masters. Gehling managed to top the masters women again with a 41:39, but Swartz took a back seat to Tom Burnett, 33:35/34:08. Marty Froelich (31:10) and J'ne Day (35:23) were overall winners on the slightly hilly, scenic course. The third leg in the Triple Crown was a choice of the Pikes Peak Ascent on August 20, or the Pikes Peak Marathon. August 21.

• Although Marysville, Kansas is a town of only 4000, its annual Blue River Valley Track Meet always draws a good masters field, reports Bob Everoski. Ken Winters won the M40 high (5-10) and triple (38-0) jumps; Gary Martin won the M30 100 (11.59) and 200 (23.08). Burton Smith, 73, was the oldest participant, while Diana Schultz, W40, won five events.

SOUTH WEST

• Ultra-event walker Al Cruzado, 48, of El Paso placed 12th, defeating half the field, in the Weston Memorial 6 Day Race in New Jersey on Memorial Day weekend, finishing with 312 miles. Never involved with sports in his life, Cruzado began racewalking competitively two years ago. Because there are no racewalking ultras, he competes in ultra-running events, and has never been beaten by a walker in an ultra. In January 1986, Cruzado weighed in at 211, on a 5-7 frame. In September 1986, after a 1000-calorie-a-day diet, walking, and cycling, he weighed 151.

WEST


- . Physically, Gary Kelmenson, 38, of Santa Cruz, CA, doesn't bare much resemblance to Walter Mitty, and also unlike Thurber's Mitty, he was able to fulfill a whimsical daydream during the '88 track season. Kelmenson, a San Jose State grad, who has been an active submaster thrower for several years, never used any track eligibility at his alma mater. So, last year he met necessary credit requirements for athletic competition at Foothill College in Los Altos, CA, and went out for the t&f team. The results were the hammer championship in the Coast Conference finals, a first place in the junior college hammer division in the Bruce Jenner Classic, and a school record (151-1). His other season bests included a 131-4 discus and a 38-71/2 shot put. Kelmenson, tongue in cheek, says that unless he is offered a full athletic scholarship at a fouryear university while he works on a post-grad degree, he'll be competing for Foothill next year because he says, "I've never had so damned much fun in my life."
- Collie Green set a U.S. age-62 record for the 10K walk with a 1:08:25 in the 2nd Annual Tournament of Walkers, Pasadena, CA, July 9.
- West Coast M50-54 middle-distance runners will be saddened to hear that Mel Elliot

reached the half-century mark in July, and John Cosgrove followed suit early in August.

 Mel Shine was first in the M75 division of the Stanford 50+ 5-Miler with a 40:23.

INTERNATIONAL

• Sylvester Stein and Wilf Morgan stood down as President and Secretary, respectively, of the British Veterans Athletics Federation on July 23. New officers are chairman: Bill Taylor; vice chair: Ruth Alcock; secretary: Martin Duff. Keith Whittaker stays on as treasurer.



Jacqueline Gareau (38, 2:43:27) of Canada was overall womens winner in the Grandma's Marathon, Duluth, Minn., June 11.

schedule

Track and field events feature competition for men and women over 30 unless otherwise noted. Long distance events generally are open to all age groups with the exception of national masters championships, which may be limited to men and women over age 40. Entry blanks for national and regional championships will generally be printed in the newspaper 30-60 days prior to the event. Please send any additions or corrections to NMN, P.O. Box 2372, Van Nuys, CA 91404.



TRACK & FIELD NATIONAL

April 1-2. U.S. TAC National Masters Indoor Championships, Columbus, Ohio.

June 2425. U.S. TAC National Masters Decathlon/Heptathlon Championships, Thomasville, N.C.

July 20-23. 22nd U.S. TAC National Masters Championships, San Diego, Calif.

EAST

September 4. Potomac Valley Games, Washington, D.C. area. Sal Corrallo, 3446 Roberts Ln., N. Arlington, VA 22207. 703/243-1290.

September 23-24. Senior Games of New Jersey, Jersey City. 55+. State residents only. Tina DiRienzo, coordinator, Harborside Financial Financial Center, Plaza 3, 2nd Floor, Jersey City, NJ 07302. 201/432-5530.

September 29 October 1. Maryland Senior Olympics, Towson State U, Baltimore. 55+. State residents only. Robert Zeigler, coordinator, Towson State U, Baltimore, MD 21204. 301/321-3163.

October 8. 2nd Annual NY Masters Weight Pentathlon, NYC. Pre-entry only. Jai Singh, 254-24 75 Ave., Glen Oaks, NY 11004. 718/347-1903.

SOUTHEAST

September 3. 13th Annual Blue Cross/Blue Shield Virginia Masters Championships, U. of Virginia, Charlottesville. Karen Beaver, 311 Westminster Rd., Charlottesville, VA 22901.

September 22-25. North Carolina Senior Games, Raleigh. 55+. State residents only. Margot Raynor, coordinator, P.O. Box 33590, Raleigh, NC 27606. 919/851-5456. September 24-25. 4th Annual Thomasville Fall Masters Decathlon, Thomasville, N.C. Bill Busby, 105 Pineywood Rd., Thomasville, NC 27360. 919/474-0851-w;

September 30-October 1. Georgia Golden Olympics, Atlanta. 55+. Vicki Pilgrim, coordinator, Division of Health, 878 Peachtree St., NE No. 102, Atlanta, GA 30309, 404/894-4451.

MIDWEST

September 11. Ohio TAC 2-Hour Track Run, Worthington H.S. Columbus. John White, 4865 Arthur Place, Columbus, OH 43220. 614/459-2547; 424-7011.

September 11. Wolfpack Throwing Classic, Worthington H.S., Columbus, Ohio. Jim Pearce, 2244 Neil Ave., Columbus, OH 43201. 614/294-4606.

September 22-25. Illinois Senior Olympics,

Springfield. 55+. Annette Fuchs, coordinator, 1415 N. Grand Ave. E. Springfield, IL 62702. 217/789-2284.

MID-AMERICA

September 3-4. Rocky Mountain Games, U. of Colorado, Boulder. Jim Weed, 11672 E. 2nd Ave., Aurora, CO 80010. 303/342-2980.

September 9-10. South Dakota Senior Olympics, Pierre. 55+. Jaci Casanova, coordinator, 700 Governor's Dr., Pierre, SD 57501, 605/773-3656.

October 22. Kansas Big Guys Classic Weight Pentathlon and Pentathlon. Open, submasters, and masters. Gary England, Kansas U. Track Office, Allen Field House, Lawrence KS 66045. 913/864-5635.

SOUTHWEST

September 21-25. Oklahoma Senior Olympics, Tulsa. 55+. Craig Thompson, coordinator, Parks & Recr., 707 S. Houston, Ste. 201, Tulsa, OK 74127. 918/592-7877.

WEST

September 3. 4th Annual Patriots Summer Relays '88, Rancho Cienega Sports Center, Jackie Robinson Stadium, Los Angeles. Marvin Thompson, P.O. Box 2981, Beverly Hills, CA 90213-2981. (o) 213/666-7341; (h) 213/388-9689.

September 17. Northern California Senior Games T&F Meet, Edwards Stadium, UC-Berkeley. 50+. 5-yr. age groups. NCSG, c/o Oakland Office of Parks & Recr., 1520 Lakeside Dr., Oakland, CA 94612. 415/273-3091.

September 24. Seniors (50+) Meet, UC Irvine, Sri Chinmoy Marathon Team, Bigalita Egger, 213/838-4746.

October 1. Club West Masters Meet, Santa Barbara Community College, Calif. George Adams, 16128 Village 16, Camarillo, CA 93010.

October 22 November 5. World Corporate Games, San Francisco. Limited T&F/LDR events, individual & relay. World Corporate Games, Shaklee Terraces, 444 Market St., San Francisco, CA 94111. 415/781-1988.

NORTHWEST

October 18-22. Senior Games, St. George, Utah. 50+. Sylvia Wunderli, 1291 S. Wasatch Dr., Salt Lake City, UT 84108. 801/583-6231.

INTERNATIONAL

September 17-18. San Juan Annual International Masters Meet, Sixto Escobar Stadium, San Juan, Puerto Rico. Gilberto Gonzalez, P.O. Box 11074, Caparra, San Juan, PR 00922. 809/765-5702.

Juan, PR 00922. 809/765-5702.

September 17 - October 2. XXIV Olympic Games, Seoul, Korea. T&F News, Box 296, Los Altos, CA 94023. 415/948-8188.

October 8.9. South American Champion-

ships, Arequipa, Peru. Power Shoe Co., Jose Luis Lozano, Casilla 65, Lima 100, Peru. Phone: 350343. Telex: 25304.

October 15-16. International Veterans Meet, Hong Kong, 35+. Mrs. M. Brooke, Hon. Secretary, AVOHK, GPO Box 10368, Central, Hong Kong.

October 15-25. Central Australian Masters Games, Alice Springs, Northern Territory. P.O. Box 1095, Alice Springs, NT 5750. Tel (089) 528222.

October 29-November 2. IV Oceania Veterans Track and Field Championships, Noumea, New Caledonia. Entry deadline: October 4. 4th Oceania Veteran Games, B.P. 1075, Noumea, New Caledonia. (Postponed from June, 1988).

December 3.5. 1988 Asian Veterans Athletics Championships, Tainan, Taiwan. M40+, W35+. Ms. Chi Cheng, Secretary General, Chinese-Taipei T&F Assn., P.O. Box 81-611. Taipei, Taiwan.

July 27-August 6, 1989. VIII World Veterans Championships, Eugene, Oregon, USA. Men 40+, women 35+. No qualifying standards. World Veterans Games, P.O. Box 10825, Eugene, OR 97440. Barbara Kousky: 503/687-9064; Tom Jordan: 503/683-5635

LONG DISTANCE RUNNING NATIONAL

January 1-December 31, 1988. Shore Athletic Club One-Hour Postal Racewalk. Not a TAC national championship. Don Henry, Postal Racewalk Coordinator, 24 Fairview Ave., Bricktown, NJ 08724.

September 11. U.S. TAC National Masters 25K Championships, Eugene, Oregon. Marcia McChesney, 4965 W. Hillside Dr., Eugene, OR 97404. 503/344-8106.

September 24.25. U.S. TAC National Masters 24-Hour Run Championships, Atlanta, Ga. Larry Robbins, 4654 Latimer Ct., Kennesaw, GA 30144. 404/529-7196.

October 22. U.S. TAC National Masters 100K Championships, Duluth, Minn. William Wenmark, 1829 Portland Ave. So., Minneapolis, MN 55402. 612/593-9041.

November 13. U.S. TAC National Masters 30K Championships, Clarksburg, Calif. Skip Sebeck, P.O. Box 20, Clarksburg, CA 95612. 916/665-1712.

November 20. U.S. TAC National Masters 10K Cross-Country Championships, Holmdel, N.J. Ron Salvio, Box 116A, Hwy. 33, Englishtown, NJ 07726. 201/446-4959.

November 25. U.S. TAC National Masters 5K Cross-Country Championships, Raleigh, N.C. Bob Baxter, 800 Purdue, Raleigh, NC 27609. 919/876-5674.

November 27. U.S. TAC National Masters 15K Cross-Country Championships, Agoura (L.A. suburb), Calif. Bruce Robinson, 6322 Eileen Ave., Los Angeles, CA 90043. 213/291-4045.

November 27. U.S. TAC National Masters 20K Championships, East Meadow, N.Y. Jack Dowling, 25-47 Beech St., East Meadow, NJ 11554. 516/579-7466.

December 3. U.S. TAC National Masters 8K Championships, Phoenix, Ariz. Mike Copeland, 115 W. Echo Lane, Phoenix, AZ 85021. 602/997-6494.

December 4. U.S. TAC National Masters Marathon Championships, Sacramento, Calif. \$28,200 masters prize money. John Mansoor, 10513 Fair Oaks Blvd., No. J, Fair Oaks, CA 95628. 916/966-6185.

December 10. U.S. TAC National Masters Half-Marathon Championships, Orlando, Fla. John Boyle, P.O. Box 1824, DeLand, FL 32721, 904/736-0002.



Festival 5K, July 16, San Luis Obispo, Calif.
Werbel, who competed in the World Games in
Melbourne, also ran the first SLO WDF race in
1980. Photo by Elaine Rosenfield

EAST

September 15. 8th Annual Nike Capital Challenge 3 Mile, Washington, D.C. Jeff Darman, director.

September 18. Philadelphia Distance Half-Marathon, Philadelphia. Betsy Jacobs, 1421 Arch St., Philadelphia, PA 19102. 215/557-0082.

September 18. Colombian Select 5K & Women's Half-Marathon, Central Park, NYC. SASE to NYRRC, 9 E. 89th St., New York, NY 10128. 212/860-4455.

September 24. Footlocker Partners 8K, Washington, D.C. Sal Corrallo, 3466 Roberts Ln., Arlington, VA 22207. 703/243-1290.

September 25. The Great Race 10K, Pittsburgh, Pa. Mike Radley, 419 C y County Bldg., Pittsburgh, PA 15219. 412/255-2493.

September 25. New York City Marathon Tune-Up 25K, Central Park, NYC. SASE to NYRRC, 9 E. 89th St., New York, NY 10128. 212/860-4455.

October 2. New York Woman 4 Miler, Central Park, NYC. SASE to NYRRC, 9 E. 89th St., New York, NY 10128. 212/860-4455.

October 9. Taylor Wineglass Marathon. Corning, N.Y. Divisions: M & W 60 + TW Marathon, P.O. Box 98, Corning, NY 14830-0900. 607/937-8371.

October 10 (Monday). Tufts 10K For Women, Boston. Sue Smith or Dan Salera, 250 Summer St., Boston, MA 02210.

Continued on page 33

Continued from page 32

October 15. Mercedes Mile on Fifth Avenue, NYC. Invitation or qualifying only. NYRRC, 9 E. 89th St., New York, NY 10128, 212/860-4455.

October 16. Stamford Classic Marathon, Stamford, Conn. Masters money. Art Layton, Stamford Marathon, 880 Canal St., Stamford, CT 06902. 203/359-1248.

October 16. Army 10-Miler, Washington, D.C. SASE to: HQ Army Recreation, P.O. Box 46594, Washington, DC 20050-6594.

October 23. Maryland Marathon, Baltimore. Len Kinion, 1363 Halstead Rd., Baltimore, MD 21239. 301/882-5455.

October 23. Freihofer's Syracuse 10K For Women Syracuse, N.Y. c/o Kristen Hartnett, 4382 Stonington Circle, Syracuse, NY 13215

November 6. New York City Marathon, NYC. Applications (by first-come, first-served and by lottery) processed in mid-May. Fred Lebow, 8 E. 89th St., New York, NY 10128. 212/860-4455.

November 6. Marine Corps Marathon, Washington, D.C. Lt. Andy Caldwell, P.O. Box 188, Quantico, VA 22134. 703/640-2225 or 2720.

November 27. Philadelphia Independence Marathon, Philadelphia. Chris Tatreau, Memorial Hall, Philadelphia, PA 19131.

SOUTHEAST

September 24. Virginia 10 Miler, Lynchburg, Va. Marilyn Reynolds-Straub, 3020 Cranehill Dr., Lynchburg, VA 24503. 804/384-1692; 384-6816.

October 8. Capital Trail Run 10 Mile, Raleigh, N.C. 919/876-8347.


October 8. RRCA National 10 Mile Championships, Raleigh, N.C. Jim Young, P.O. Box 26761, Raleigh, NC 27611. North Carolina RRC.

October 15. RRCA National 15K Championships, Peachtree City, Ga. Bob Weed, P.O. Box 2377, Peachtree City, GA 30269. Peachtree RC.

November 13. Old Reliable 10K, Raleigh, N.C. Butch Robertson, P.O. Box 1229, Raleigh, NC 27602-1229. 919/829-4843.

MIDWEST

September 15. (Thursday). Golden 5 Mile Run/Mile Walk, Chicago, Ill. Divisions M&W thru 90+. Suzy Pai, 2437 N. Southport, Chicago, IL 60014. 312/248-9300.



Chuck Miller, M50, ran the new 100mH in 14.4 at the Southwest Regional Championships, May 28, New Orleans. Photo from Danny Thiel

September 18. Eriesistible Marathon, Erie, Pa. \$1700 masters money last year. First National Bank Eriesistible Marathon, Mark Dobrowski, 717 State St., Erie, PA 16566. 814/871-3680.

September 24. Al's Run 5 Mile, Milwaukee. Mark Sebljek, P.O. Box 661, Milwaukee, WI 53201. 414/224-2427.

October 1. The Ultimate Runner (10K, 400, 100m, mile, marathon), Jackson, Mich. Masters money. 125 total entry limit. SASE to U.R., Jackson Comm. Coll., 2111 Emmons Rd., Jackson, MI 49201.

October 2. Oktoberfast 12K and 5K, Itasca, III. Rick Staback, 500 Park Blvd., Itasca, II. 60143.

October 9. Milwaukee Lakefront Marathon & Marathon Relay, Milwaukee, Wisc. Divisions: M thru 60+; W thru 50+. Lakefront Marathon, c/o Hallmark Building Supplies, Inc., 6050 N. 77th St., Milwaukee, WI 53218. 414/464-9990.

October 16. Detroit Free Press Marathon, Detroit, Dr. Edward Kozloff, 321 W. Lafayette, Detroit, MI 48231. 313/222-6676.

October 30. Ohio TAC 20K/50K Championships, Columbus. John White, 4865 Arthur Place, Columbus, OH 43220. 614/459-2547 (h); 424-7011 (w).

October 30. Old Style Marathon/Chicago, Chicago, Ill. Sheri Johnson, 223 W. Erie, Chicago, IL 60610. 312/951-0660.

November 13. 9th Annual Columbus Marathon, Columbus, Ohio. Michael L. Collins, 6290 Busch Blvd., Suite 20, Columbus, OH 43229. 614/433-0395.

MID-AMERICA

September 11. RRCA National 25K Championships, Minneapolis. Mpls Park & Recr., 310-4th Ave. S, Minneapolis, MN 55415. 612/348-2226.

October 1. Heartland Hustle 10K, Davenport, Iowa. Heartland Holdings, 3737 W. River Drive, Davenport, IA 52808. Ed Froehlich, 319/359-9197.

October 2. Twin Cities Marathon, Minneapolis. TWM, P.O. Box 24193, Minneapolis, MN 55424. 612/929-8646.

October 9. 29th Annual Heart of America Marathon, Columbia, Mo. Joe Duncan, 2980 Maple Bluff Dr., Columbia, MO 65203

October 30. Omaha Riverfront Marathon, Omaha, Nebr. John Thomas, 502 W. 40th St., Omaha, NE 68131. 402/444-7086.

November 20. St. Louis Marathon, St. Louis, Mo. St. Louis TC, 6611 Clayton Rd., No. 200, St. Louis, MO 63117. 314/862-7582.

SOUTH WEST

October 1. Myriad Gardens 10K, Oklahoma City. Masters money: M-\$1600; W-\$1100. SASE to Myriad Gardens Run 88, P.O. Box 24065, OKC, OK 73124. 405/232-1199.

October 8. Del Webb Memorial Hospital Masters 10K, Sun City West, Ariz. Peggy Sheedy, 10522 W. Royal Palm, Peoria, AZ. 85345. 602/974-9458.

October 8. El Paso-Juarez International 15K, El Paso, Texas. Ted Jablonsky, 4105 Rio Bravo St., El Paso, TX 79902. 915-533-8387.

October 29. Tulsa 15K, Tulsa, Okla. Masters money. Al Frampton, P.O. Box 2400, Tulsa, OK 74102. 918/588-2850.

November 6. New Times Phoenix 10K, Phoenix, Ariz. Harvey Beller, 3625 N. 16th St., Phoenix, AZ 85016. 602/241-0995.

WEST

September 1, 3, 10, 24. Legg Lake Runs, S. El Monte, Calif. A. Martinez, 9502 Reichling Ln., Pico Rivera, CA 90660. 213/949-0394.

October 8. Run For The Homeless 5/10K, Griffith Park, Los Angeles. 8:30 a.m. Preenter or race day entry. John Dillon, 702 S. San Pedro St., Los Angeles, CA 90014. 213/623-2932.

October 8. West Coast University 50-Miler, SCA/TAC Championships, 12-hr. time limit. Lee Preble, WCU, 550 S. Main St., Orange, CA 92668. 714/952-2700(w); 213/532-5043(h).

October 29. 8th Annual Bellflower 5K/10K, Bellflower, Calif. George Sturtz, 16600 Civic Center Dr., Bellflower, CA 90706-5494. 213/804-1424 x262.

October 29. Alhambra Moonlight 8K (Open Women's TAC Championships), Alhambra, Calif. Judy Feuer, PR Director, City of Alhambra, 111 S. First St., Alhambra, CA 91801. 818/570-5012.

NORTHWEST

September 11. Nike/Oregon TC 25K, Eugene, Oregon. Oregon TC, P.O. Box 1107, Eugene, OR 97440. Pete Gribskov, 503/342-8082.

September 17. Steve Prefontaine Memorial 10K, Coos Bay, Oregon. Bob Huggins, P.O. Box 1380, Coos Bay, OR 97420. 503/269-1103.

September 25. Portland Marathon, Beaverton, Oregon. Les Smith, P.O. Box D, Beaverton, OR 97075. 503/226-1111.

October 1. St. George Marathon, St. George, Utah. Kent Perkins, 86 S. Main, St. George, UT 84770. 801/634-5860.
October 29. Idaho Mountain Masters 4 Mile, Boise, Idaho. Gary Senry, 10271 Ardyce St., Boise, ID 83704. 208/322-6048.

CANADA

September 20. Metro Toronto Wang Marathon, Toronto, Ontario. MTWM, 1220 Sheppard Ave. East, Willowdale, Ontario, M2K 2X1, Canada.

INTERNATIONAL

October 7-10. 21st World Veterans (IGAL) 5K/10K/Marathon Championships, Kyongju, Korea. Heung Rok Kim, Executive Director, 21st World Veterans Championships, Korean Assn. of Veteran Athletes, 701-3 Yeoksam Dong, Kangnam Ku, Seoul, Korea 135. Tel. 02/553-8474. October 9. Berlin Marathon, Berlin, W. Germany. Sport-Club Charlottenburg e.V.—BERLIN-MARATHON—Meinekes-

trasse 13, D-1000 Berlin 15.

November 27-December 4. International Running Tour of Israel 1988. Includes 5K in Jerusalem and Tiberias Marathon. Barry Shaw, International Running Tour of Israel, 6 Shmuel Hanatziv St., Netanya 42281, Israel. Tel: 053-381343. Telex: 341929 SHAR IL.

RACE WALKING NATIONAL

September 11. U.S. TAC National Masters 40K Walk Championships, Ft. Monmouth, N.J. Elliot Denman, 28 N. Locust Ave., W. Long Branch, NJ 07764. 201/221-9213. October 16. U.S. TAC National Masters 30K Walk Championships, E. Meadow, N.Y. Gary Westerfield, P.O. Box 440, Smithtown, NY 11787. 516/979-9603. December 18. U.S. TAC National Masters 100K Walk Championships, Research Triangle Park, N.C. Carl Birk, 8915 Broadway, #9262, Houston, TX 77061. 713/645-3917.

ON TAP FOR SEPTEMBER

TRACK & FIELD

The masters track world did not come to an end after the Nationals in Orlando. September finds meets in almost every region. The East offers the Potomac Valley Senior Games on the 4th, and the Southeast has Virginia's 13th Annual Blue Cross/Blue Shield Championships on the 3rd, and the Thomasville Fall Decathlon in North Carolina on the 24th-25th.

In the Midwest, Ohio hosts a two-hour track run and the Wolfpack Throwing Classic on the 11th. The Rocky Mountain Games in Boulder are set for 3rd-4th. The West lists a full schedule, with the 4th Annual Patriots Summer Relays in Los Angeles on the 3rd, the Northern California Senior Games at Berkeley on the 17th, and the Sri Chinmoy Meet at UC-Irvine in Orange County on the 24th.

Throughout the U.S., Senior Olympics meets continue through the. month. Sixto Escobar Stadium is the site of the San Juan Annual International Meet, the 17th-18th.

LONG DISTANCE RUNNING

Two TAC National Masters Championships take place: the 25K in Eugene on the 11th, and the 24-Hour Run in Atlanta on the 24-25th. Major races include the Philadelphia Half-Marathon and Colombian Select races for women in NYC on the 18th; the Footlocker Partners 8K in DC, and the Virginia 10 Miler in Lynchburg on the 24th; and Pittsburgh's Great Race 10K and Oregon's Portland Marathon on the 25th.

RACE WALKING

The National Masters 10K Championships return to last year's locale, Ft. Monmouth, N.J., on the 11th.

OLYMPICS

If none of the above whets your appetite, pull up a chair and feast on the XXIV Olympic Games, September 17-October 2, from Seoul, Korea.

SOUTHEAST

September 10. Tradewinds Park 5K Handicap Racewalk, Broward County, Fla. Broward Co. Parks & Recr., 950 N.W. 38th St., Oakland Park, FL 33309. 305/357-8100.

NORTHWEST

September 17-18. 50 & 100 Mile Walks, Billings, Mont. Carl McCoun, Box 576, Columbus, MT 59019. 406/322-5690 (after 6 p.m.) U.S.

event 30-

200m

400/300mH

RECIPIENTS OF CERTIFICATES AS ALL-AMERICANS FOR ACHIEVING U.S. STANDARDS OF EXCELLENCE ALL-AMERICAN ACHIEVERS FOR AUGUST, 1988

The state of the Control of the State of the	Annual Control of the	and the same of th
NAME	EVENT	MARK
M30-34		
		A STATE OF THE STA
ROBERT HARTMANN	Hammer	52.78 Meters
M35-39		
RUSS REABOLD	Discus	143'10"
TOM THOMPSON	100 Meters	10.88
TOM THOMPSON	200 Meters	22.14
TOM THOMPSON	Long Jump	21'0"
M40-44		
LEE FITZ GERALD	800 Meters	2-06
LARRY NORRIS	800 Meters	2:05.5
LARRY NORRIS	3000 Steeple	11:08.98
M45-49		
MICHAEL AKERMAN	High Jump	5'6"
RONALD AUGUST	Triple Jump	36'0"
THOMAS BALCOM	3000 Steeple	11:25.29
JOHN E. JAMES	Pentathlon	2365 points
RON JENSEN	400 Meters	54.7
JOE A. JOHNSON	Long Jump	17'75"
JEFF LOUBET BOB STEEL	Long Jump 100 Meters	5.62 Meters 12.0
BOB STEEL	100 Meters	12.0
M50-54		
GORDON BOBELL	Hammer	161'34"
DENNIS G. RIETZ	Discus	41.42 Meters
JEROME L. WILLS .	100 Meters	12.3
JEROME L. WILLS	200 Meters	26.3
M55-59		
IRWIN F. BERNSTEIN	:800 Meters	2:27.1
CHARLES E. LEVERONE		5'0"
CHARLES E. LEVERONE		4.66 Meters
THE RESIDENCE OF THE PARTY OF T	A STATE OF THE PARTY OF THE PAR	

M60-64		
	Decathlon	6157 point
JOCK JOCCY	Decathlon Long Jump	6305 point
JOCK JOCCY	Pentathlon	3118 point
	Decathlon	6374 point
JAMES K. MCSHANE	Long Jump	13'7"
CHUCK OLSON		15'1"
CHUCK OLSON	Triple Jump	32'6"
DR. CHESTER STUDDARD		13'84"
M65-69	200 Mcters	28.3
J. WALKER PIERSON	110 High Hurdles	
		29.67
M75-79	Javelin	130.1.
ANTHONY DE NARDIS	200 Meters	34.84
HARRY KOFFEL	100 Meters	14.2
HARRY KOFFEL	200 Meters	30.0
RAY WYLIE	High Jump	3.8.



WOMEN	Contract of Contract of	
NAME	EVENT	MARK
W35-39	STEED WIND	150
NANCY OLIVEIRA W40-44	Discus	92'6"
SHARON HUDDLESTON W45-49	Javelin	94'1"
BECKY SISLEY BECKY SISLEY BECKY SISLEY W50-54	High Jump Triple Jump Javelin	4'0" 27'1" 82'3"
JANE DODS W55-59	800 Meters	2:52
SHARON SAHONCHIK SHARON SAHONCHIK W65-69	Shot Put Javelin	26'3" 73'14"
IMOGENE WATKINS	5000 Race Walk	36:50



VERO	NE Hig	h Jump		5'0" 4.66		f the		1		1	新		ALL	AMERICAN	STANDA	RDS FOR MA	ASTERS RACE	WALKERS	T to the same
										One said		MEN	5km	10km	20km	WOMEN	5km	10km	20km
	-		- Trading	The Section of		1-4-0-14-140						M40	24:30	51:00	1:45	W40	29:00	1:00	2:04
. M	AST	ERS	STA	NDA	RDS	OF E	XCE	LLE	NCE			M45	26:00	54:00	1:52	W45	31:00	1:04	2:12
	NAME OF TAXABLE	ckessa	250 - VI - V	THE R. P. LEWIS CO., LANSING, MICH.		THE RESERVE AND A				The state of the s		M50	27:30	57:00	1:58	W50	33:00	1:08	2:20
		4.4	FUI	KWL	MEN	180						M55	29:00	1:00	2:04	W55	35:00	1:12	2:28
0-34	35-39	40-44	45-49	50-54	55-59	60-64	65-69	70-74	75-79	80-84	EX AME	M60	30:30	1:03	2:10	W60	38:00	1:18	2:40
2 0	14.2	14.6	15.0	15.6	16.3	16.9	17.5	18.8	20.0	21.2	3.5	M65	32:00	1:06	2:16	W65	41:00	1:24	2:52
3.0	14.2	14.0	15.0	15.0	10.3	10.9	17.5	10.5	20.0	21.2	4- 542	M70	34:00	1:10	2:24	W70	44:00	1:30	3:04
8.0	29.2	30.3	31.4	32.5	34.2	35.7	37.3	40.5	43.8	48.7	A STORE	M75	36:00	1:14	2:32	W75	47:00	1:36	3:16
			15,00 mg 5	Berter 1	THE DAY	A CREATE	A A RES	Charles of	Charles !	-		M80	38;00	1:18	2:40	W80	50:00	1:42	3:28
53.5	66.5	67.5	69.5	71.5	73.5	78.5	83.7	90.0	95.0	103.3		M85+	40.00	1222	2:.48	W85+	53:00	1:48	3:40
2:32	2:35	2:40	2:45	2:54	3:07	3:17	3:27	3:34	3:49	4:02			THE THE	Contract to	12122618	THE STATE OF	Code a service	Tr. California	
5:13	5:15	5:19	5:39	5:50	6:15	6:45	7:16	7:45	8:19	8:49	200		Quel mirror	Art on the chap	and paper of	- Taylor Securi	ar Language State	National State of the Land of	Ad should be be still
20:40	20:56	21:36	22:16	23:12	24:16	26:08	28:08	30:08	32:21	34:26		U.S	. MAS	TERS			OF EXC	ELLEN	CE
11.00	42.40	44.40	47.00	40.20	E2.00	EC.00	60.00		75 00	06.00			ANTONIO SE		F	OR MEN	January B.		

4.8 4.5 ½ 4.2 3.11 3.7½ 3.6½ 3.4½ 3.2½ 3.0½ 2.11 2.9 LJ 5.0m 4.60 4.30 3.90 3.55 3.20 2.85 2.60 2.35 2.10 2.0 TJ 9.03 8.61 8.12 7.63 7.14 6.40 6.23 5.74 5.00 4.25 4.00 29.7½ 28.3 26.73/4 25½ 23.5½ 22.73/4 20.5½ 18.10 16.5 13.11½ 13.11½ SP 10.30 9.30 8.20 7.20 8.90 8.30 7.70 7.30 6.90 6.60 6.30 Javelin 39.50 33.50 27.50 21.50 25.0 19.0 18.0 16.0 15.0 14.0 13.50 Discus 30.0 27.8 26.0 24.0 22.0 20.0 18.0 16.0 15.0 14.0 13.50

100/80mH 17.0 18.6 16.1 17.1 18.1 19.1 20.1 21.1 28.0 32.0 37.0

1.42 1.35 1.27 1.19 1.10 1.07 1.02 0.97 0.92 0.89 0.84

NAME:	PHONE:
ADDRESS:	AGE GROUP:
EVENT:	MARK:
MEET:	WEIGHT OF IMPLEMENT
DATE OF MEET:	HURDLE HEIGHT

	U.S	5. MA	STE	RS S				F EX	CEL	LEN	CE	igilia.
200		-			F	OR MI	EN	ish.				
event	30-34	35-39	40-44	45-49	50-54	55-59	60-64	65-69	70-74	75-79	80-84	85-85
100m	11.0	11.33	11.67	12.0	12.5	13.0	13.5	14.0	15.0	16.0	17.0	18.0
200m	22.4	23.3	24.2	25.1	26.0	27.3	28.5	29.8	32.4	35.0	38.9	42.8
400m	51.0	52.5	54.0	55.5	57.5	59.0	62,5	67.0	72.0	76.0	82.5	87.6
800m	2:01	2:04	2:08	2:12	2:19	2:29	2:37	2:45	2:54	3:03	3:13	3:24
1500m	4:11	4:12	4:15	4:31	4:40	5:00	5:24	5:49	6:12	6:39	7:03	7:30
5000m	15:30	15:42	16.12	16:42	17:24	18:12	19:36	21:06	22:36	24.16	25:50	27.30
10000	33:00	34:00	35:00	36:00	37:00	38:30	40:30	44:30	48:30	54:30	60:30	68:30
SC 3K	10:00	10:20	11:10	11:50	12:30	13:20	13:50	14:40	17:30	20:00		
SC 2K				N.C.			9:30	10:30	12:45	14:00		Note the last
110mHP!	15.0	16.4	17.75	18.75	19.14	20.25	20.57	21.65	22.60	26.0	29.8	33.7
100mHH				No. of Parties			18.0	20.0				1
80mHH									18.0	21.0		
300mLH	2					101	57.0	62.0	66.0	71.0	75.0	81.0
400 IMH	57.6	59.6	62.0	64.4	68.2	72.0	76.0	82.0	88.0	94.0	100.0	106.0
J.	1.94	1.85	1.76	1.68	1.59	1.50	1.41	1.32	1.23	1.12	1.02	.92
300	6'45"	6'3/4"	5'94"	5'6"	5'25"	4'11"	4'75"	4'4"	4'5"	3'8"	3'4"	
L.J.	6.50	6.10	5.70	5.30	4.90	4.50	4.12	3.72	3.35	2.90	2.55	2.15
	21'4"	20'%"	18.87.	17'45"	16'3/4	"14'9"	13'64"	12'25"	10'11"	9'64"	8'44"	7'5"
P.V.	4.11	3.89	3.66	3.43	3.20	2.97	2.74	2.44	2.13	1.83		and the same
	13'6"	12'9"	12'0"	11'3"	10.6.	9'9"	9'0"	8'0"	7'0"	6'0"		1
T.J.	12.90	12.30	11.60	10.90	10.20	9.55	8.90	8.20	7.50	6.80	6.10	5.50
	42'4"	40'41."	38'3/4	"35'94"	33'55"	31'4"	29'25"	26'11"	24'74"	22'35"	20"4"	18'4"
Discus		42.65	40.60	38.00	40.00	36.40	42.00	36.80	31.60	26.40	21.40	16.00
	147'	139'9	133'2	124'8	131'3	119'5	137'9	120'9	103'8	86'7	70'25	52'6
Javelin	62.00	57.00	52.00	48.00	43.00	38.50	40.00	35.00	29.00	24.00	19.00	15.00
West.	203'5	187'0	170'7	157'6	141'1	126'4	131'3	114'10	95'2	78'9	62'4	49'25
Hammer		44.20	41.14	38.10	38.40	32.50	36.00	30.50	25.00	20.00	15.00	1 .00
	155'0	145'0	135'0	125'0	126'0	106'8	118'1	100'1	82'0	65'75	49'25	35'45
S.P.	15.20	14.10	13.00	12.00	13.00	11.80	13.00	11.80	16.70	9.50	8.40	7.20
PEN	49'105	46'3	42'8	39'47	42'8	38,87	42'8	38'85	35'14	31'2	27'65	23'75
	5500	5250	5000	2200 4750	2000 4500	1800 4250	3000 6000	3000 5500	3000 5000	2500 4000	2000 2000	1000
notes: 1	100 st	andards	are for	r auto +	imo: II-					100	2000	1500
		hurdles urdles:	. 30-4	7; 37;	20-29:	36": 6	0-69: 3	3"; 70	cor hand	time		1
4)	Shot p	ut:	30-49	9: 36"; 9: 160;	50-59: 50-59:	33"; 6	0+: 30" 0+: 80					4
	Discus Javeli	throw:	30-49	9: 2kg; 9: 800g;	50-59:	1 6kg.		kg	14.3			1
7)	Hammer	- Abel	30-49	. 164.	50-50.	124. 60	+: 80		The sec	V. Ti	Top:	4
8)	WILL LO	neighti	and di	stances	are the	e standa	rd; fee	t and ir	iches li	sted for	conven	ience

Heat 3 Ken Brinker

TRACK & FIELD RESULTS

Please send masters meet results to NATIONAL MASTERS NEWS, PO BOX 2372 VAN NUYS CA 91404. If possible, please type single space with minimum of white space.

NATIONAL

U.S. TAC National Masters Championships Orlando, Florida

			August 4-7
	emi-finals		I Heat 2 Date Was
M30-34 Heat 1	Reg Turnbore	11.99	Heat 2 Bob Keegar John Poppe
	Foots Williams	12.61	Huel Washi
Heat 2	T J Lester	11.56	Tony Nasra
	J McCorkle	11.63	Doug McFet
	Cal Saulsberry Tom Bloxon	11.90	E McLean
	Tom Rewolinski	11.96	Richard Ha
Months -	Joe Wilson	12.46	M65-69
	STATE BY LESS	Friday.	Heat 1 Max Golds
M35-39		11 66	Tom Kennel Ross Waltz
neat I	Steve Foster Randy Kruse	11.65	David Robe
	Al Woods	12.43	Richard Ca
	Earl Bryant	12.50	Heat 2 Tim Murphy
Unah 3	Joe Greenberg	12.91	Bob Hunt
neat 2	Bill Collins Tom Thompson	11.57	Angelo Oli Don Hull
	Glen Johnson	11.68	Jim Stephe
A STATE OF	Danny Thiel	11.73	Control of the same of the
	Rich Finnie	12.11	100m Finals
	Frank Demby	12.57	M30-34
Heat 3	Rick Thoman Will Thompson	12.63	Jerry McCorkle T J Lester
	M Blueford	11.82	Reg Turnbore
	Jerry Woolf	12.12	Tom Rewolinski
	Pershing Reid	12.16	Cal Saulsberry
	Bob Hahn Bill Bracken	12.26	Tom Bloxon Joe Wilson
Heat 4	Marion McCoy	12.73	Foots Williams
A CONTRACTOR OF THE PARTY OF TH	Steve Slavens	11.69	M35-39
	Bob Bowen	11.85	Marion McCoy
M40-44	Jeff Stevens	12.51	Bill Collins Willard Thompson
	Thad Bell	11.45	Steve Foster
	R L Mitchell	11.73	Tom Thompson
		12.24	Morris Blueford
4-9-2-73-18	Tyrone Carlis J P Davis	12.40	Steve Slavens Randy Kruse
	David Lee	12.56	M40-44
Heat 2	Stan Whitley	11.47	Stan Whitley
- Carelan	Mike Fray	11.49	Thad Bell Robert Mitchell
1 75	Charles Allie Ken Morris	11.91	Charles Allie
	Ray Yeck	12.41	Jim Vicks
A 12	Wilfredo Rivera	12.67	Greg Marshall
	Roddy Michele	12.82	John Battaglia M45-49
Heat 3	Ron Pinard John Battaglia	21.00	Frank Little
near 3	Greg Marshall	12.26	Glennie Johnson
11889	H Lightbourne	12.31	Roy Turner
	Kent Dickinson	12.46	Scott Tyler
	Ralph Wallace	12.47	Jim Puckett Wm Patrick
* 9.0C	J A Topliss John Stiehl	12.57	Larry Gunn
	Joe Johnston	13.11	M50-54
M45-49	With the second	Water !	Bob Miller
Heat 1		11.97	Milt Newton
	Scott Tyler Jim Puckett	12.05	Chas Dudley Charley Miller
		12.50	Dawson Pratt
	Dave Dreifurst		Norb Wedepohl
Heat 2	Glennie Johnson	12.00	Norman Mosley
	Roy Turner	12.23	M55-59 Bruce Springbett
	Paul Dorsey	12.56	Bob Keegan
	Mike Smith	12.99	John Poppell
	Leroy McLain Jack Karbens	13.64	Harold Hitt
	Doug Brown	15.73	Huel Washington
Heat 3	Bill Patrick	12.82	Tony Nasralla Dick Marlin
	Larry Gunn Steve Ireland	12.83	Al Clark
	James Hurd	12.84	<u>M60</u>
7 100	Emil Paulik	13.27	Ed Schuler
The state of	Jim Shoaf	13.77	Bob Watanabe (
M50-54			Vernon Regier
Heat 1	Chas Dudley	12.37	Buck Bradberry (
- ARYST	Hector Cisneros Harold Creson		Barney Phillips
1		13.82	Manny Herscher
Heat 2	Milt Newton	12.52	Billy Davis
	Dawson Pratt	12.67	M65-69
	Norm Mosley	12.68	Tim Murphy
77,50	Murray Ralls	13.19	David Rowena Tom Kennell
Heat 3	Myke Burr Bob Miller	12.26	Max Goldsmith
1	Charley Miller	12.61	Ross Waltzer
	Morb Wedephol	12.85	Bob Hunt
	Jim Muxen	13.21	Don Hull Angelo Oliver
	N Delaneuville Ray Graves	13.38	The state of the s
M55-59	waves		M70-74 Bill Weinzcht
	Bruce Sprinbett		Francisco Colon
100	Harold Hitt	12.97	Jeff Bloomfield
The total	Dick Marlin	13.22	Nate Heard
	Al Clark	13.47	Al Guidet
1-88-15	Ted Sjogren Jesse Johnson	13.49	Milo Lightfoot Bill Collins
Francis Co	E Mehmedbasich		Bob Hans
27111	17 147 17555	mile of	111111111111111
riches	11.1.1.1.1.1.1.1.1.1.1.1.1.1.1.1.1.1.1.1	alik	edition in

August 4-7, 1988	
August 4-7, 1900	The resemble of
Heat 2 Bob Keegan 12.64	M75-79
John Poppell 12.75	Bert Morrow CA 15.68
Huel Washington 13.14 Tony Nasralla 13.15	Gil Gonzalez FL 15.87 Fred White TX 15.95
Doug McFetters 13.38	Fred White TX 15.95 Claude Hills PA 15.96
E McLean 14.05	Mehmet Zekitamer FL 18.03
Richard Hauge 15.27	M80-84
M65-69	Byron Fike OH 16.04
Heat 1 Max Goldsmith 14.59	Sing Lum CA 19.75 M85-89
Tom Kennell 14.60	Herb Anderson CO 18.94
Ross Waltzer 14.74	Konrad Boas NY 19.20
David Robena 14.75 Richard Cavicchi14.89	Arling Pitcher IN 20.13
Heat 2 Tim Murphy 13.85	W30-34
Bob Hunt 14.55	Rosalyn Bryant CA 12.50
Angelo Oliver 14.68	Ellen Amirkhan TX 13.18 Irene Thompson NY 13.22
Don Hull 15.17 Jim Stephenson 20.37	Cathy Seeley OR 13.28
September 20:37	Vickie Heierman KY 13.67
100m Finals	Sheila Carpenter CA 14.16
M30-34	Theresa Dudley OH 14.54 C Mehmedbasich CA 15.78
Jerry McCorkle NC 11.19 T J Lester TX 11.47	W35-39
T J Lester TX 11.47 Reg Turnbore NY 11.66	Donnis Drumgole GA 13.08
Tom Rewolinski WI 11.74	P Farster-Gilkey OR 13.27
Cal Saulsberry TN 11.79	Lou Bloxom TX 14.57 Marian Furst CO 14.93
Tom Bloxon TX 11.84	Marian Furst CO 14.93 Susan Burr FL 16.13
Joe Wilson OH 12.23 Foots Williams CA 12.73	W40-44
M35-39	Phil Raschker GA 12.81
Marion McCoy CA 10.85	Jennifer Pinto NY 13.73 Linda Sikes TX 14.63
Bill Collins TX 10.90 Willard Thompson TX 11.23	Hassie Cherry FL 15.05
Steve Foster GA 11.47	Carol Rhodes FL 15.68
Tom Thompson TX 11.47	W45-49 Marilyn Mitchell NY 13.97
Morris Blueford FL 11.49 Steve Slavens WA 11.52	Mary Luker TX 14.43 Joy MacDonald FL 14.67
Randy Kruse OR 24.00	Joy MacDonald FL 14.67 Anne Draper FL 14.83
M40-44	Anne Draper FL 14.83 Cathy Primmer IN 16.02
Stan Whitley CA 11.05 Thad Bell SC 11.16	W50-54
Robert Mitchell TX 11.34	Irene Obera CA 13.48 Marilyn Fitzgerald PA 14.58
Charles Allie PA 11.64	Essie Kea OH 15.80
Jim Vicks TX 11.74 Greg Marshall VA 11.76	Louise Mead TricardFL 15.84
John Battaglia NM 11.93	Marti Thielman WA 16.10
M45-49	Magdalena Kuehne CA 16.37
Frank Little CA 11.55 Glennie Johnson MI 11.59	S Stiegelmeier OH 16.41
Roy Turner TX 11.91	Marj Moore CA 17.44
Scott Tyler CAN 12.12	Betty Sjogren FL 20.34 M A Cavicchi OH 24.68
Jim Puckett OR 12.48	W60-64
Wm Patrick FL 12.53 Larry Gunn IO 12.88	Pat Peterson NY 16.84
M50-54	S Dietderich CA 17.30
Bob Miller WA 12.07	Jos Sullivan SC 18.00 M N Munoz 19.42
Milt Newton CA 12.17	W65-69
Chas Dudley OH 12.42 Charley Miller TX 12.45	Carol Peebles WI 19.78
Dawson Pratt NJ 12.46	W70-74
Norb Wedepohl AZ 12.76	Marjorie Smith NY 20.00 Velma Jacobs CO 20.60
Norman Mosley NJ 12.80 M55-59	Pearl Mehl © 21.70
Bruce Springbett CA 12.09	and pales of the Land of the
Bob Keegan PA 12.43	THE REPORT OF THE PARTY OF
John Poppell VA 12.66	
Harold Hitt OR 12.80 Huel Washington CA 13.12	The state of
Tony Nasralla CA 13.22	200- 6-1 61-1
Dick Marlin CA 13.23	200m Semi-finals M30-34
Al Clark GA 13.78 M60	Heat 1 Daryl Bovell 23.10
Ed Schuler FL 12.87	Reg Turnbore 23.39
Bob Watanabe CA 12.92	Cal Saulsberry 23.54
Jim Law NC 13.09	Chris Downs 24.09 J Kirkpatrick 24.64
Vernon Regier CA 13.17 Buck Bradberry CA 13.54	K McMillian 25.15
Barney Phillips CA 13.93	Foots Williams 25.37
Manny Herscher NY 14.45	Heat 2 E Liddell 23.10 J McCorkle 23.39
Billy Davis KY 15.17	T J Lester 23.54
M65-69	Tom Rewolinski 24.09

	A TOTAL PROPERTY.	The s
	CHE WALL	1700
Te and		
Port (S)	The Control of the Co	
- Park		A = 1
Title !		
	emi-finals	
M30-34		
Heat 1		23.10
	Reg Turnbore	23.39
	Cal Saulsberry	23.54
	Chris Downs	24.09
	J Kirkpatrick	24.64
	K McMillian	25.15
	Foots Williams	25.37
Heat 2		23.10
	J McCorkle	23.39
	T J Lester	23.54
1	Tom Rewolinski	24.09
	T Bloxom	24.64
	Rod Atherton	25.15
	C Smith	25.37
M35-39		
Heat 1	B Collins	23.00
	Marion McCoy	23.02
	Steven Foster	23.06
**	Steve Slavens	23.46
	Rick Thoman	24.76
	Jeff Stevens	25.51
Heat 2		22.89
	M Blueford	23.40
	Hob Bowen	23.43
	A Gibson	24.61
	W Curry	24.66
	P Reid	24.70
	A Woods	24.84

TX 13.86 PR 14.37 FL 14.43 TX 14.57 OK 14.71 CA 14.76 FL 15.63 RI 16.22

OH 14.12 PR 14.60 TX 14.91 HA 15.11 CA 15.15 IN 16.06 FL 16.45 OH 17.05

<u> </u>	asters News	
	Heat 3 T Thompson	23.24
h	D Thiel G Johnson	23.38
	R Hahn	23.42 24.36
	F Demby E Bryant	24.76 24.77
ì	B Bracken	25.65
	M40-44 Heat 1 Stan Whitley	23.77
	H Lightbourne	24.30
	T Bell J Davis	24.37
	T Carlis Heat 2 K Brinker	25.23
	G Marshall	23.63 23.46
	R Wallace D Lee	24.89 24.91
	J Stiehl	25.89
1	C Frederickson Heat 3 R Mitchell	23.21
١	D Parker	23.48
١	J Vicks J Topliss	24.23 24.39
١	R Yeck J Rodney	24.47
ı	M45-49	25.03
ı	Heat 1 Frank Little	23.83
١	H Morioka H Tolliver	23.90 24.83
١	W Patrick	26.09
١	M Smith Heat 2 G Johnson	27.36 24.23
	R Turner	24.47
١	J Puckett J Karbens	25.53 26.97
١	C Espenship	27.68
	R Hill Heat 3 M Brooks	45.00
1	D Duffy	24.19
١	J Theilman	24.72 24.83
1	L Gunn L McClain	25.82
1	M50-54	26.99
1	Heat 1 J Mathis M Newton	25.36 25.59
1	C Dudley	26.03
١	N Wedephol H Cisneros	26.23 26.47
١	J Muxen	27.76 25.15
ı	Heat 2 R Miller B Lida	25.15 25.63
ı	P Williams	25.75
ı	N Mosley M Ralls	25.83 26.36
1	N Delaneuville E Mege	27.00 29.26
1	M55-59	responsible
-	B Keegan	26.46
١	Al Clark H Washington	27.81 28.07
١	E Mehmedbasich H Oliver	29.07 30.01
ı	Heat 2 John Poppell	26.47
1	Harold Hitt T Nasralla	26.76 27.35
	W Robinson E McLean	28.38 29.37
١	The same of the sa	Tree !
١	200m Finals M30-34	135
١	Ellis Liddell GA Daryl Bovell NY	21.72 22.62 22.93
ı	Jerry McCorkle NC	22.93
ı	Reginald Turnbore NY T J Lester TX	23.22 23.33
۱	Tom Rewolinski WI	23.41
1	M35-39	23.42
1	Marion McCoy CA	22.57
1	Tom Thompson TX	23.04
1	Steve Foster GA Danny Thiel LA	23.06 23.18
1	M Blueford FL	23.27
1	G C Johnson CA M40-44	23.28
1	Stan Whitley CA	22.20
1	Ken Brinker NJ Don Parker CA	22.72 22.77
1	Robert Mitchell TX	22.86
	Jim Vicks 24	22.99
1	Herm Lightbourne WI	24.43
1	The state of the s	24.93
	Frank Little CA	23.12
1	Glennie Johnson MI Mel Brooks CA	23.18
1	Harold Morioka CAN	23.47
1	Roy Turner TX Dennis Duffy CA	23.87
1	Steve Ireland TX	24.27
1	Harry Tolliver OH	25.05
1	M50	
1	Bob Miller WA Nick Newton CA	24.47
1	Jim Mathis TN	24.94
1	Paul Williams OH Charles Dudley OH	25.67 25.69
1	Bob Lida KS	25.77
1	Norm Mosely NH Norb Wedepohl AZ	25.90 25.98
	the particular south	1400
1	M55 Bruce Springbett CA	24.63
١	Harold Hitt CA John Popell VA	25.55 25.83
į	Total Topell	23.03

23.38 23.42 24.36 24.77 25.65 23.77 24.30 24.37 24.81 25.23 23.63 24.89 24.91 25.89 R 23.21 R 24.89 24.91 25.89 R 23.21 R 24.89 R R 25.89 R R R R R R R R R R R R R R R R R R R	ron Fike ng Lum 5 nrad Boas rb Anderson ling Pitcher 0-34 osalyn Bryant atherine Seel llen Amirkhan ickie Heiermai rene Thompson heresa Dudley Mehmedbasich eslie Bogart 5 Farster-Gilke tty Searcy dy Murray u Bloxom rian Furst	NC CA	26.77 27.42 27.46 29.88 32.37 33.72 27.50 28.38 28.43 29.54
23.38 23.42 24.36 24.77 25.65 23.77 24.30 24.37 24.81 25.23 23.63 24.89 24.91 25.89 R 23.21 R 24.89 24.91 25.89 R 23.21 R 24.89 R R 25.89 R R R R R R R R R R R R R R R R R R R	Will Robinson Alvin Clark Huel Washingto M60 Jim Law Bob Watanabe Gene Harte Vernon Regier Gordon Siefert Ray Armstrong Richard Klein Manny Herscher M65 John Alexander City Stephenson Constant Cavicc Constant Cavicc Constant Cavicc Constant Cavicc Constant Cavic Constant Cavi	CA GA GA OR CA	27.14 27.32 27.57 26.16 26.59 26.84 27.05 27.28 28.55 29.61 29.70 27.75 27.80 28.46 30.62 31.73 42.68 28.72 29.45 29.45 29.39 30.57 31.08 32.48 32.64 33.65 35.98 37.03 34.26 42.40 38.30** 40.82 42.16 24.92 26.55 26.77 27.42 27.46 29.88 30.82 31.73 32.84 33.85 33.85 35.98 37.03
23.42 24.36 24.77 25.65 23.77 24.30 24.37 24.43 24.37 24.81 25.23 23.63 23.46 24.89 24.91 25.89 24.91 25.89 24.91 25.89 24.91 25.89 24.91 25.89 24.91 25.89 24.91 25.89 24.91 25.89 24.91 25.89 24.91 25.89 24.91 25.89 24.91 25.89 24.91 25.89 24.47 25.03 24.39 24.47 25.03 26.97 27.68 48.30 26.97 27.68 49.20 26.97 27.68 49.20 26.97 27.68 49.20 26.97 27.68 49.20 26.97 27.68 49.20 26.97 27.68 49.20 26.97 27.68 49.20 26.97 27.68 49.20 26.97 27.68 49.20 26.97 27.68 49.20 26.97 27.68 49.20 26.97 27.68 49.20 26.99 40.20 26.47 26.76 40.20	Alvin Clark Huel Washingto M60 Jim Law Bob Watanabe Gene Harte Vernon Regier Gordon Siefert Ray Armstrong Richard Klein Manny Herscher 165 165 165 165 167 170 171 170 171 170 170 171 170 170 17	CA NC CA CA CA CA CA CA CA CA TX TX TX FR OR OH CA TX TX TX TX TX TX TX TX TX T	27.32 27.57 26.16 26.59 26.84 27.05 27.28 28.55 29.61 29.70 27.75 27.80 28.46 30.62 31.73 42.68 28.72 29.45 29.39 30.57 31.08 32.48 32.64 33.65 35.98 37.03 34.26 42.40 38.30** 40.82 42.16 24.92 26.55 26.77 27.42 27.46 29.88 32.37 33.72 27.50 28.38 32.37 33.72
24.36 24.76 24.77 25.65 23.77 24.30 24.37 24.81 25.23 23.63 23.46 24.89 24.91 25.89 R 23.21 23.48 24.23 24.47 25.03 J J 23.83 A 24.47 25.03 J J 23.83 A 24.47 25.03 J J 23.83 A A 24.47 25.03 J J 24.49 A B C C C C C C C C C C C C C C C C C C	Huel Washington M60 Jim Law Bob Watanabe Gene Harte Vernon Regier Gordon Siefert Ray Armstrong Richard Klein Manny Herscher John Alexander John Stephenson John St	NC CA CA CA CA CA CA AL FL CA NY OK HI OH CA OH CA OH CA IN CA NY CO IN CA PA PA PA PA PA NY CO IN CA PA PT FL FL CA NY CO IN TX TX PR OK HI OH CA TX TX PR OK HI OH CA TX TX PR OK HI OH CA TX TX TX PR OK HI OH CA TX TX TX TX PR OK HI OH CA TX	27.57 26.16 26.59 26.84 27.05 27.28 28.55 29.61 29.70 27.75 27.80 28.46 30.62 31.73 42.68 28.72 29.45 29.39 30.57 31.08 32.48 32.64 33.65 35.98 37.03 34.26 42.40 38.30** 40.82 42.16 24.92 26.55 26.77 27.42 27.46 29.88 32.37 33.72 27.50 28.88 28.78 29.54
24.76 24.77 25.65 23.77 24.81 25.23 23.63 23.46 24.89 24.91 25.23 23.48 24.23 24.39 24.47 25.03 24.39 24.47 25.03 24.39 24.47 25.03 24.83 86 24.23 24.39 24.47 25.03 BB 24.23 24.39 24.47 25.03 BB 24.23 24.83 BB 26.09 27.36 BB 88 80 24.83 BB 80 25.53 BB 80 80 80 80 80 80 80 80 80 80 80 80 80	M60 Jim Law Bob Watanabe Gene Harte Vernon Regier Gordon Siefert Ray Armstrong Richard Klein Manny Herschet 165 John Alexander 161 John	NC CA	26.16 26.59 26.84 27.05 27.28 28.55 29.61 29.70 27.75 27.80 28.46 30.62 31.73 42.68 28.72 29.45 29.45 29.59 30.57 31.08 32.48 32.64 33.65 35.98 37.03 34.26 42.40 38.30** 40.82 42.16 24.92 26.55 26.77 27.42 27.46 29.88 32.37 33.72 27.50 28.38 28.37 33.72
24.77 25.65 23.77 24.30 24.37 24.81 25.23 23.63 23.46 24.89 24.91 25.89 R 23.21 R 24.23 24.39 R 24.23 24.39 R 24.47 25.03 L 23.83 R 24.99 27.36 R 88 24.23 24.89 R 80 24.89 R 80 24.89 R 80 R	Jim Law Bob Watanabe Gene Harte Vernon Regier Gordon Siefert Ray Armstrong Richard Klein Hanny Herschet 65 In Murphy Lavid Rohena Loss Waltzer Lichard Cavicc Lim Stephenson 70 Ill Weinacht eff Bloomfield ay Sponseller at Heard I Guidet Ill Lightfoot 75 Lett Morrow Laude Hills Lender Lacey Long Long Long Long Long Long Long Long	CA C	26.59 26.84 27.05 27.28 28.55 29.61 29.70 27.75 27.80 28.46 30.62 31.73 42.68 28.72 29.45 29.45 29.39 30.57 31.08 32.48 32.64 33.65 35.98 37.03 34.26 42.40 38.30** 40.82 42.16 24.92 26.55 26.77 27.42 27.46 22.65 26.77 27.42 27.46 28.38 32.37 33.72
25.65 23.77 24.30 24.37 24.38 23.63 23.46 24.89 24.91 25.89 24.91 25.89 24.23 24.39 24.47 25.03 J 23.83 A 23.90 A 24.83 24.47 25.03 J 23.83 A 23.90 A 24.83 E 24.47 C 25.53 B 26.09 27.36 M 24.23 24.47 25.03 M 24.83 E 26.97 27.68 45.00 23.51 24.19 24.72 24.83 26.97 27.68 45.00 23.51 24.19 24.72 24.83 26.97 27.68 45.00 25.53 68 W3 25.82 26.97 27.68 45.00 25.55 B W3 25.82 26.97 27.68 45.00 25.15 26.36 27.00 P 25.63 26.37 27.00 P 28.26 29.26 B W3 29.26 B W3 29.26 B W3 26.36 W3 27.00 P B W44 28.07 P P B W44 28.07 P B W44 29.07 B W44 29.07 A C C C C C C C C C C C C	Jim Law Bob Watanabe Gene Harte Vernon Regier Gordon Siefert Ray Armstrong Richard Klein Hanny Herschet 65 In Murphy Lavid Rohena Loss Waltzer Lichard Cavicc Lim Stephenson 70 Ill Weinacht eff Bloomfield ay Sponseller at Heard I Guidet Ill Lightfoot 75 Lett Morrow Laude Hills Lender Lacey Long Long Long Long Long Long Long Long	CA C	26.59 26.84 27.05 27.28 28.55 29.61 29.70 27.75 27.80 28.46 30.62 31.73 42.68 28.72 29.45 29.45 29.39 30.57 31.08 32.48 32.64 33.65 35.98 37.03 34.26 42.40 38.30** 40.82 42.16 24.92 26.55 26.77 27.42 27.46 22.65 26.77 27.42 27.46 28.38 32.37 33.72
23.77 24.30 24.37 24.81 25.23 23.63 23.46 24.89 22.89 24.49 25.89 24.47 25.03 24.39 24.47 25.03 24.83 24.83 26.09 27.36 24.83 26.97 27.68 45.00 23.51 24.19 25.53 26.97 27.68 45.00 23.51 24.19 25.53 26.97 27.68 45.00 23.51 24.19 25.53 26.97 27.68 45.00 23.51 24.19 25.53 26.97 27.68 45.00 23.51 24.19 25.53 26.97 27.68 45.00 23.51 24.19 25.53 26.97 27.76 27.76 28.70 28.70 28.70 29.28 26.38 26.29 28.83 26.29 28.83	Bob Watanabe Gene Harte Vernon Regier Gordon Siefert Ray Armstrong Richard Klein Manny Herschet 165 John Alexander Tim Murphy Javid Rohena Joss Waltzer Jichard Cavicc Im Stephenson To Till Weinacht eff Bloomfield ay Sponseller at Heard I Guidet Lightfoot To	CA C	26.59 26.84 27.05 27.28 28.55 29.61 29.70 27.75 27.80 28.46 30.62 31.73 42.68 28.72 29.45 29.45 29.39 30.57 31.08 32.48 32.64 33.65 35.98 37.03 34.26 42.40 38.30** 40.82 42.16 24.92 26.55 26.77 27.42 27.46 22.65 26.77 27.42 27.46 28.38 32.37 33.72
23.77 24.30 24.37 24.81 25.23 23.63 23.46 24.89 24.91 25.89 R 23.21 R 24.23 24.39 R 24.23 24.39 R 24.47 25.03 L 23.83 R 24.90 27.36 R R R R R R R R R R R R R R R R R R R	Gene Harte Vernon Regier Gordon Siefert Ray Armstrong Richard Klein Hanny Herscher 65 John Alexander Im Murphy Javid Rohena Joss Waltzer Jichard Cavice Im Stephenson To Til Weinacht eff Bloomfield ay Sponseller at Heard I Guidet Lightfoot To	CA C	26.84 27.05 27.28 28.55 29.61 29.70 27.75 27.80 28.46 30.62 31.73 42.68 28.72 29.45 29.45 29.39 30.57 31.08 32.48 32.64 33.65 35.98 37.03 34.26 42.40 38.30** 40.82 42.16 24.92 26.55 26.77 27.42 27.46 29.88 32.37 33.72 27.50 28.38 28.37 27.50 28.37 29.59
24.30 24.37 24.437 24.481 25.23 23.63 23.46 24.89 24.91 25.89 24.91 25.89 24.23 24.39 24.47 25.03 J 23.83 A 23.90 A 24.83 24.47 25.53 A 26.97 27.68 42.23 26.47 27.76 A 24.83 A A 25.82 A A A C C B B B C C C C C C C C C C C C	Vernon Regier Gordon Siefert Ray Armstrong Richard Klein Manny Herscher 165 165 165 165 165 165 165 165 165 165	CA AL CA AL CA AL CA NY TX TX PR OH CA OH TX FL CA IN CA PA IN CA IN CA PA IN CA IN	27.05 27.28 28.55 29.61 29.70 27.75 27.80 28.46 30.62 31.73 42.68 28.72 29.45 29.39 30.57 31.08 32.48 32.64 33.65 35.98 37.03 34.26 42.40 38.30** 40.82 42.16 24.92 26.55 26.77 27.42 27.46 29.88 32.37 33.72 27.50 28.38 28.37 29.45 29.48 31.08 32.48
24.37 24.81 25.23 23.63 23.46 24.89 24.91 25.89 R 23.21 23.48 24.39 24.47 25.03 J J 23.83 R 24.47 25.03 J J 23.83 R 24.47 25.53 R 24.47 25.53 R 26.97 R 27.68 R 25.59 R 88 25.92 R 89 R 80	Gordon Siefert Ray Armstrong Richard Klein Hanny Herscher 165 Iohn Alexander Im Murphy lavid Rohena loss Waltzer Ichard Cavicci Im Stephenson 70 Ill Weinacht eff Bloomfiele ay Sponseller at Heard I Guidet Illo Lightfoot 75 Lett Morrow Laude Hills hemet Zakitame lick Lacey 10 Iohn Fike Ing Lum 5 Inrad Boas Irb Anderson Ing Pitcher 10 10 10 10 11 11 11 11 11 11 11 11 11	AL FL CA NY TX PR OK hi OH CA IN CA IN CA IN CA IN CA CA IN CA CA IN CA CA IN CA	27.28 28.55 29.61 29.70 27.75 27.80 28.46 30.62 31.73 42.68 28.72 29.45 29.39 30.57 31.08 32.48 32.64 33.65 35.98 37.03 34.26 42.40 38.30** 40.82 24.92 26.55 26.77 27.42 27.46 24.92 27.46 29.45 29.48 32.64 33.65 35.98 37.03 34.26 42.40 24.92 26.55 26.77 27.42 27.46 29.88 32.37 33.72 27.50 28.38 28.38 29.54
24.81 25.23 23.63 23.46 24.89 24.91 25.89 24.91 23.21 23.21 23.21 24.39 24.47 25.03 24.39 24.47 25.03 24.83 24.83 24.83 26.09 27.36 24.23 24.83 26.09 27.36 24.23 24.83 26.97 27.68 45.00 23.51 24.72 24.83 26.97 27.68 45.00 23.51 24.72 24.83 26.97 27.68 45.00 23.51 24.72 24.83 25.53 26.97 27.68 45.00 23.51 24.72 24.83 25.82 26.99 27.36 26.97 27.68 27.76 28.77 29.07 29.28 29.28 29.28 29.28 29.28 29.29 29.27 29.27 29.07 20.01 20	Ray Armstrong Richard Klein Manny Herschet 165 John Alexander 165 John	FL CA NY TX TX TX FR OK OH OH CA OH TL FL CA IN	28.55 29.61 29.70 27.75 27.80 28.46 30.62 31.73 42.68 28.72 29.45 29.59 30.57 31.08 32.48 32.64 33.65 35.98 37.03 34.26 42.40 38.30** 40.82 42.16 24.92 26.55 26.77 27.42 27.46 29.88 32.37 33.72 27.50 28.38 28.43 29.54
25.23 23.63 23.46 24.89 24.91 25.89 23.21 23.48 J 23.24 23.24.39 24.47 25.03 J 23.83 23.90 A 24.83 26.09 27.36 M 26.09 27.36 M 24.23 24.47 C5.53 M 26.97 D B B B B B B B B B B B B B B B B B B	Richard Klein Hanny Herscher 165 John Alexander Im Murphy Javid Rohena Joss Waltzer Jichard Cavice Im Stephenson To Till Weinacht eff Bloomfield Jay Sponseller Jay Sponsel	CA NY TX TX PR OK H1 OH CA OH TX FL CA IN	29.61 29.70 27.75 27.80 28.46 30.62 31.73 42.68 28.72 29.45 29.39 30.57 31.08 32.48 32.64 33.65 35.98 37.03 34.26 42.40 38.30** 40.82 42.16 24.92 26.55 26.77 27.42 27.46 29.88 32.37 33.72
23.63 23.46 24.89 24.91 25.89 E 23.21 23.48 24.23 24.47 25.03 J 23.83 A 23.90 A 24.83 A 24.23 24.47 25.03 J 24.83 A 25.82 A 26.09 A 27.36 A 25.53 A 26.97 B 26.97 B 27.68 A 25.53 A 26.97 B 26.98 B 25.82 B 26.99 B 26.99	Manny Herscher Manny Herscher Mohn Alexander Im Murphy Mavid Rohena Moss Waltzer Michard Cavicc Im Stephenson 70 111 Weinacht eff Bloomfield ay Sponseller at Heard I Guidet Milo Lightfoot 75 Pert Morrow Maude Hills Hemet Zakitame Mick Lacey 10 10 11 15 16 17 17 17 18 18 19 19 19 19 19 19 19 19	TX TX PR OK OK OH CA OH CA IN CA PA FL FL CA IN CA PA FL FL CA IN CA PA FL FL CA IN CA PA TX FL FL CA IN CA PA TX	29.70 27.75 27.80 28.46 30.62 31.73 42.68 28.72 29.45 29.39 30.57 31.08 32.48 32.64 33.65 35.98 37.03 34.26 42.40 38.30** 40.82 42.16 24.92 26.55 26.77 27.42 27.46 29.88 32.37 33.72 27.50 28.38 28.38 29.54
23.46 P. 24.89 P. 25.89 P. 25.89 P. 23.21 R. 23.48 J. 24.23 P. 24.47 P. 25.03 J. J. 23.83 N. 23.90 P. 24.83 P. 26.99 P. 27.36 P. 27.68 P.	in Murphy lavid Rohena loss Waltzer lichard Cavicc im Stephenson 70 111 Weinacht eff Bloomfield ay Sponseller at Heard 1 Guidet 110 Lightfoot 75 25 27 26 27 27 28 29 20 20 20 20 20 20 20 20 20 20 20 20 20	TX TX TX PR OK Hi OH CA OH TX FL FL CA IN CA PA PA PA CA IN CA PA	27.75 27.80 28.46 30.62 31.73 42.68 28.72 29.45 29.39 30.57 31.08 32.48 32.64 33.65 35.98 37.03 34.26 42.40 38.30** 40.82 42.16 24.92 26.55 26.77 27.42 27.46 29.88 32.37 33.72 27.50 28.38 28.38 29.54
24.89	ohn Alexander im Murphy avid Rohena loss Waltzer lichard Cavice im Stephenson 70 111 Weinacht eff Bloomfield ay Sponseller at Heard 1 Guidet 110 Lightfoot 75 ert Morrow laude Hills ehmet Zakitame lock Lacey 10 eron Fike ng Lum 15 enrad Boas erb Anderson eling Pitcher 10 10 11 11 11 11 11 11 11 11 11 11 11	TX PR OH CA OH TX FL CA IN CA PA IN CA IN IN CA IN	27.80 28.46 30.62 31.73 42.68 28.72 29.45 29.39 30.57 31.08 32.48 32.64 33.65 35.98 37.03 34.26 42.40 38.30** 40.82 42.16 24.92 26.55 26.77 27.42 27.46 29.88 32.37 33.72 27.50 28.38 29.54
24.91	im Murphy lavid Rohena loss Waltzer lichard Cavicc im Stephenson 70 111 Weinacht eff Bloomfield ay Sponseller at Heard 1 Guidet filo Lightfoot 75 For Morrow laude Hills ehmet Zakitame lick Lacey 100 100 100 100 100 100 100 1	TX PR OH CA OH TX FL CA IN CA PA IN CA IN IN CA IN	27.80 28.46 30.62 31.73 42.68 28.72 29.45 29.39 30.57 31.08 32.48 32.64 33.65 35.98 37.03 34.26 42.40 38.30** 40.82 42.16 24.92 26.55 26.77 27.42 27.46 29.88 32.37 33.72 27.50 28.38 28.37 29.54
25.89 BR 23.21 RR 23.21 RR 23.48 J 24.23 MR 24.47 BB 24.47 BB 23.83 RR 25.03 J 23.83 RR 24.23 RR 24.23 RR 24.23 RR 24.23 RR 24.23 RR 24.47 CR 25.53 RR 24.19 SR 24.19 SR 25.82 RR 25.83 RR 26.99 RR 25.15 TR 25.63 CR 25.75 LR 25.83 RR 26.36 RR 27.76 RR 25.15 TR 25.75 LR 25.83 RR 26.36 RR 27.76 RR 27.76 RR 25.15 TR 25.75 LR 25.83 RR 26.36 RR 27.76	avid Rohena loss Waltzer lichard Cavicc im Stephenson 70 111 Weinacht leff Bloomfiel ay Sponseller at Heard l Guidet lio Lightfoot 75 left Horrow laude Hills lemet Zakitame lick Lacey 10 loron Fike ng Lum 15 nrad Boas rb Anderson ling Pitcher 10 10 10 10 10 10 10 10 10 10 10 10 10	PR OK	27.80 28.46 30.62 31.73 42.68 28.72 29.45 29.39 30.57 31.08 32.48 32.64 33.65 35.98 37.03 34.26 42.40 38.30** 40.82 42.16 24.92 26.55 26.77 27.42 27.46 29.88 32.37 33.72 27.50 28.38 28.37 29.54
23.21 24.23 24.23 24.23 24.47 25.03 J J 23.83 N 23.90 A 24.83 M 26.09 27.36 M 24.23 26.97 27.68 45.00 23.51 24.19 24.72 24.83 25.82 26.99 He 25.56 25.59 R 26.03 26.23 26.47 27.76 V 27.76 I 25.55 I I 24.72 24.83 25.82 26.99 He 26.46 27.81 26.47 I 25.58 3 26.23 26.23 26.47 27.76 I 25.58 3 26.24 27.06 P 25.25 83 26.23 26.24 27.00 P 25.25 83 26.23 27.00 P 25.25 83 26.23 26.24 27.00 P 25.25 83 26.23 27.00 P 25.25 83 26.25 83 26.23 27.00 P 25.25 83 26.23	coss Waltzer ichard Cavicc im Stephenson 70 111 Weinacht eff Bloomfield ay Sponseller at Heard 1 Guidet 110 Lightfoot 75 25 27 27 28 27 27 28 29 20 20 20 21 21 22 23 24 25 26 27 27 28 28 28 29 20 20 20 20 20 20 20 20 20	OK hi OH CA OH TH CA IN CA IN CA PA PA PA PA CO IN CA NY CO IN CA NY CO IN CA PA	28.46 30.62 31.73 42.68 28.72 29.45 29.39 30.57 31.08 32.48 32.64 33.65 35.98 37.03 34.26 42.40 38.30** 40.82 42.16 24.92 26.55 26.77 27.42 27.46 29.39 30.37 33.72 27.50 28.38 28.37 33.72 27.50 28.38 29.39
23.21 R 23.48 J 24.23 24.39 M 24.47 B 25.03 J 23.83 N 23.90 A 24.83 M 26.09 27.36 M 24.23 24.47 C 25.53 M 25.82 26.97 D 27.68 M 45.00 M 87.25.53 M 88.25.82 26.97 H 24.72 24.83 M 88.25.82 26.99 H 24.72 24.83 M 80.23.51 S 24.19 S 25.63 C 25.59 R 26.23 E 26.47 V 27.76 I 25.55 R 26.36 W 326.23 C 26.47 V 27.76 I 25.55 R 26.36 W 326.23 C 26.47 V 27.76 I 25.63 C 25.83 C 26.47 V 27.76 L 25.63 C 25.83 C 26.47 V 27.76 L 26.46 M 27.81 L 28.07 M 29.07 M 29.07 M 29.07 M 20.01 L 26.47 C	ichard Cavice im Stephenson 70 111 Weinacht eff Bloomfield ay Sponseller at Heard I Guidet tilo Lightfoot 75 Fort Morrow Laude Hills shemet Zakitame ck Lacey 10 10 11 11 12 13 14 15 16 17 16 17 17 18 18 19 19 19 19 19 19 19 19	hi OH CA OH TX FL CA IN CA IN CA OH CA IN	30.62 31.73 42.68 28.72 29.45 29.39 30.57 31.08 32.48 32.64 33.65 35.98 37.03 34.26 42.40 38.30** 40.82 42.16 24.92 26.55 26.77 27.42 27.46 29.88 32.37 33.72 27.50 28.38 28.38 29.54
23.48 24.23 24.39 24.47 25.03 J 23.83 A 23.90 A 24.83 A 23.90 A 24.83 A 26.09 27.36 B 24.47 C 25.53 C 24.47 C 25.53 M B 23.51 C 24.19 C 24.72 C 24.83 M B C 25.36 M B S C C C C C C C C C C C C C C C C C C	im Stephenson 70 111 Weinacht eff Bloomfield ay Sponseller at Heard 1 Guidet filo Lightfoot 75 ert Morrow laude Hills ehmet Zakitame ck Lacey 76 or on Fike ng Lum 75 orad Boas rb Anderson 11ng Pitcher 0-34 oosalyn Bryant atherine Seel 11len Amirkhan ickie Heierman ickie Heierman ickie Heierman ickie Heierman ickie Heierman ickie Bogart 5 Farster-Gilke tty Searcy dy Murray u Bloxom rian Furst	CA OH TX FL CA IN CA PA FL CA IN CA PA CO IN CA CY OH CA TY OH CA TY OH CA TY OH CA TY	31.73 42.68 28.72 29.45 29.39 30.57 31.08 32.48 32.64 33.65 35.98 37.03 34.26 42.40 38.30** 40.82 42.16 24.92 26.55 26.77 27.42 27.46 29.88 32.37 33.72 27.50 28.38 28.38 29.54
23.48 24.23 24.39 24.47 25.03 J 23.83 A 23.90 A 24.83 A 23.90 A 24.83 A 26.09 27.36 B 24.47 C 25.53 C 24.47 C 25.53 M B 23.51 C 24.19 C 24.72 C 24.83 M B C 25.36 M B S C C C C C C C C C C C C C C C C C C	im Stephenson 70 111 Weinacht eff Bloomfield ay Sponseller at Heard 1 Guidet filo Lightfoot 75 ert Morrow laude Hills ehmet Zakitame ck Lacey 76 or on Fike ng Lum 75 orad Boas rb Anderson 11ng Pitcher 0-34 oosalyn Bryant atherine Seel 11len Amirkhan ickie Heierman ickie Heierman ickie Heierman ickie Heierman ickie Heierman ickie Bogart 5 Farster-Gilke tty Searcy dy Murray u Bloxom rian Furst	CA OH TX FL CA IN CA PA FL CA IN CA PA CO IN CA CY OH CA TY OH CA TY OH CA TY OH CA TY	28.72 29.45 29.59 30.57 31.08 32.48 32.64 33.65 35.98 37.03 34.26 42.40 38.30** 40.82 42.16 24.92 26.55 26.77 27.42 27.46 29.88 32.37 33.72 27.50 28.38 28.43 29.54
24.23 24.39 M 24.47 25.03 J 23.83 N 23.90 A 24.83 M 26.09 27.36 M 24.23 B 24.47 C 25.53 M 42.23 B 24.47 C 25.53 M 45.00 B 45.00 B 45.00 B 45.00 B 727.68 A 45.00 B 727.68 A 45.00 B 727.68 A 726.76 B 726.76 B 726.76 B 727.76 C 725.15 C 727.76 C 725.15 C 727.76 C 725.15 C 727.76 C 727	70 111 Weinacht eff Bloomfield ay Sponseller at Heard 1 Guidet 110 Lightfoot 75 ert Morrow Laude Hills ehmet Zakitame lick Lacey 10 ron Fike ng Lum 5 nrad Boas rb Anderson ling Pitcher 0-34 osalyn Bryant atherine Seel 11en Amirkhan ickie Heiermai rene Thompson heresa Dudley Mehmedbasich eslie Bogart 5 Farster-Gilke tty Searcy dy Murray u Bloxom rian Furst	OH TX FL FL CA IN CA PA PA PA CA OH CA OH CA OH CA OH CA OF	28.72 29.45 29.39 30.57 31.08 32.48 32.64 33.65 35.98 37.03 34.26 42.40 38.30** 40.82 42.16 24.92 26.55 26.77 27.42 27.46 29.88 32.37 33.72 27.50 28.38 28.38 29.54
24.39 M 24.47 E 25.03 J J 23.83 N 23.90 A 24.83 M 26.09 27.36 M 26.09 27.36 M 24.23 E 24.47 C 25.53 M 24.47 C 25.53 M 24.47 C 25.53 M 25.82 K 26.97 M 24.72 C 24.83 M 25.82 K 26.99 H 24.72 C 24.83 M 25.82 K 26.99 H 24.72 C 24.83 M 25.82 K 26.99 H 24.72 C 25.56 K 25.75 L 25.63 C 25.75 C 25.63 C 25.76 C 26.46 C 27.81 C 28.07 C 29.07 P 29.07 P 20.01 D	111 Weinacht eff Bloomfield ay Sponseller at Heard 1 Guidet 110 Lightfoot 25 ert Morrow Laude Hills ehmet Zakitame ck Lacey 10 eron Fike ng Lum 15 enrad Boas erb Anderson eng Pitcher 10-34 oosalyn Bryant atherine Seel ellen Amirkhan eickie Heierman erne Thompson heresa Dudley Mehmedbasich eslie Bogart 5 farster-Gilke etty Searcy dy Murray e Bloxom erian Furst	d TX FL FL CA IN CA PA PA PT FL OH CA IN CA PI CO IN CA PI CA CA PI CA CA PI CA CA CA PI CA	29.45 29.39 30.57 31.08 32.48 32.64 33.65 35.98 37.03 34.26 42.40 38.30** 40.82 42.16 24.92 26.55 26.77 27.42 27.46 29.88 32.37 33.72 27.50 28.38 28.43 29.54
24.47 B 25.03 J 23.83 N 23.90 A 24.83 M 26.09 27.36 M 24.23 24.47 C 25.53 B 26.97 D 27.68 M 45.00 M 88.25.82 K 26.97 B 24.72 24.83 M 25.82 K 26.99 H 24.72 24.83 C 25.59 C 26.23 C 26.47 C 27.76 C 27.76 C 27.76 C 27.76 C 28.26 C 29.26 B 26.23 C 26.47 C 27.76 C 28.26 C 29.26 B 26.27 C 29.26 B 29.26 C 29.	111 Weinacht eff Bloomfield ay Sponseller at Heard 1 Guidet 110 Lightfoot 25 ert Morrow Laude Hills ehmet Zakitame ck Lacey 10 eron Fike ng Lum 15 enrad Boas erb Anderson eng Pitcher 10-34 oosalyn Bryant atherine Seel ellen Amirkhan eickie Heierman erne Thompson heresa Dudley Mehmedbasich eslie Bogart 5 Farster-Gilke etty Searcy dy Murray e Bloxom erian Furst	d TX FL FL CA IN CA PA PA PT FL OH CA IN CA PI CO IN CA PI CA CA PI CA CA PI CA CA CA PI CA	29.45 29.39 30.57 31.08 32.48 32.64 33.65 35.98 37.03 34.26 42.40 38.30** 40.82 42.16 24.92 26.55 26.77 27.42 27.46 29.88 32.37 33.72 27.50 28.38 28.43 29.54
25.03 J J J 23.83 M 23.90 M 24.83 M 26.09 M 27.36 M 24.23 E 24.47 C 25.53 M 26.97 D 27.68 M 25.58 Ko 26.99 M 24.19 S 124.72 E 24.83 M 25.82 Ko 26.99 M 26.23 E 26.93 R 26.23 E 26.93 E 26.23 E 26.93 E 26.23 E 26.93 E 26.24 E 27.76 E 25.15 E 25.83 E 26.25 E 25.83 E 26.26 M 27.29 E 26.26 M 27.29 E 26.26 M 27.29 E 26.26 E	eff Bloomfield ay Sponseller at Heard I Guidet filo Lightfoot 75	d TX FL FL CA IN CA PA PA PT FL OH CA IN CA PI CO IN CA PI CA CA PI CA CA PI CA CA CA PI CA	29.45 29.39 30.57 31.08 32.48 32.64 33.65 35.98 37.03 34.26 42.40 38.30** 40.82 42.16 24.92 26.55 26.77 27.42 27.46 29.88 32.37 33.72 27.50 28.38 28.43 29.54
23.83 N. 23.90 A. 24.83 M. 26.09 27.36 M. 24.23 B. 24.47 C. 25.53 M. 26.97 27.68 M. 25.52 Ko 26.99 He 24.72 24.83 M. 25.82 Ko 26.99 He 25.36 C. 25.59 M. 26.23 C. 26.47 27.76 I. 25.15 T. 25.63 C. 25.75 L. 25.83 26.23 P. 26.23 P. 26.23 P. 26.23 P. 26.23 P. 26.23 P. 27.76 M. 27.776 M.	ay Sponseller at Heard I Guidet II G	FL FL CA IN CA PA CA	29.59 30.57 31.08 32.48 32.64 33.65 35.98 37.03 34.26 42.40 38.30** 40.82 42.16 24.92 26.55 26.77 27.42 27.46 29.88 32.37 33.72 27.50 28.38 28.43 29.54
23.83 N. A. 23.90 A. 24.83 M. 26.09 27.36 M. 24.23 E. 26.97 27.68 M. 25.53 M. 26.97 27.68 M. 25.58 Ko 25.59 M. 26.03 26.23 26.47 27.76 V. 27.76 I. 25.15 T. 25.63 26.24 M. 25.58 27.00 M. 25.63 M. 26.26 M. 27.81 28.07 29.26 M. 26.26 M. 26.26 M. 26.27 29.07 29.26 M. 26.26 M. 26.27 29.07 29.26 M. 26.26 M. 26.27 29.07 29.26 M. 26.26 M. 26.27 29.07 29.07 29.07 29.07 20.01 26.26 M. 26.27	at Heard I Guidet Guide	FL CA IN CA PA	30.57 31.08 32.48 32.64 33.65 35.98 37.03 34.26 42.40 38.30** 40.82 42.16 24.92 26.55 26.77 27.42 27.46 32.37 33.72 27.50 28.38 28.43 29.54
23.90 A 24.83 26.09 27.36 B 24.23 24.47 25.53 26.97 27.68 45.00 23.51 B 24.19 24.72 24.83 25.82 26.99 He 25.36 25.59 W3 26.23 26.47 27.76 26.36 25.59 26.37 26.38 26.39 26.33 26.33 26.39 26.33 26.39 26.30 26.30 26.31 26.47 27.76 28.00 29.26 29.26 29.26 29.26 29.26 29.26 29.26 29.26 29.26 29.26 29.26 29.26 29.26 29.26 29.26 29.26 29.26 29.26 29.27 29.07 20.07 20.07 20.07 20.07 20.07 20.07 20.07 20.07 20.07 20.07 20.07	l Guidet illo Lightfoot 25 Ert Morrow Laude Hills sehmet Zakitame ck Lacey 10 Tron Fike ng Lum 5 nrad Boas rb Anderson ling Pitcher 0-34 oosalyn Bryant atherine Seel llen Amirkhan ickie Heierman rene Thompson heresa Dudley Mehmedbasich beslie Bogart 5 Farster-Gilke tty Searcy dy Murray u Bloxom rian Furst	CA IN CA PA PA PA CO IN CO IN CA PY OR CA PY OR CA FL Y OR TX TX	31.08 32.48 32.64 33.65 35.98 37.03 34.26 42.40 38.30** 40.82 42.16 24.92 26.55 26.77 27.42 27.46 29.88 32.37 33.72 27.50 28.38 28.43 29.54
24.83 M. 26.09 27.36 M. 24.23 M. 24.47 C. 25.53 M. 26.97 D. 27.68 45.00 M. 23.51 S. 24.72 24.83 M. 25.82 Ko 26.99 M. 25.36 C. 26.47 V. 27.76 D. 25.15 T. 27.76 D. 25.15 T. 27.76 D. 26.47 V. 27.76 D. 28.07 D. 29.26 Mai 26.46 Mai 27.81 D. 28.07 D. 29.07 D. 26.47 Ch. 26.76 Ch.	ilo Lightfoot 75 ert Morrow Laude Hills ehmet Zakitame lick Lacey 10 ron Fike ng Lum 5 nrad Boas rb Anderson ling Pitcher 0-34 osalyn Bryant atherine Seel llen Amirkhan ickie Heierma ickie Heierma rene Thompson heresa Dudley Mehmedbasich eslie Bogart 5 Farster-Gilke tty Searcy dy Murray u Bloxom rian Furst	CA PA	32.48 32.64 33.65 35.98 37.03 34.26 42.40 38.30** 40.82 42.16 24.92 26.55 26.77 27.42 27.46 29.88 32.37 33.72 27.50 28.38 28.43 29.54
26.09 27.36 M24.23 24.47 25.53 26.97 27.68 45.00 23.51 24.19 24.72 24.83 25.82 26.99 He 25.36 25.59 R 26.03 26.23 26.47 27.76 25.15 25.63 26.23 26.47 27.76 25.15 25.63 27.00 R 25.15 25.83 26.23 26.47 27.76 25.15 25.83 26.23 26.47 27.76 25.15 25.83 26.23 26.47 27.76 25.15 25.83 26.23 26.47 27.76 25.15 25.83 26.23 26.47 27.76 25.15 25.83 26.23 26.47 27.76 29.26 Belle 26.46 27.81 28.07 29.07 30.01 Jel 26.46 27.81 28.07 29.07 30.01 Jel 26.46 27.81 26.47 26.76 Chicken Sharp	25 ert Morrow Laude Hills ehmet Zakitame lock Lacey 20 ron Fike ng Lum 5 nrad Boas rb Anderson ling Pitcher 0-34 osalyn Bryant atherine Seel- ellen Amirkhan ickie Heierman rene Thompson heresa Dudley Mehmedbasich eslie Bogart 5 Farster-Gilke tty Searcy dy Murray u Bloxom rian Furst	CA PA PA PA PF PL OH CA OH CA ON OH CA OR ON NY CO IN OH CA FL TX	32.64 33.65 35.98 37.03 34.26 42.40 38.30** 40.82 42.16 24.92 26.55 26.77 27.42 27.46 29.88 32.37 33.72 27.50 28.38 28.43 29.54
27.36 Miles 24.23 Constitution of the constitu	ort Morrow laude Hills whete Zakitame ck Lacey look Lacey look look look look look look look loo	PA FFL OH CA NY CO IN CO IN KY NY OH CA FFL TX	33.65 35.98 37.03 34.26 42.40 38.30** 40.82 42.16 24.92 26.55 26.77 27.42 27.46 29.88 32.37 33.72 27.50 28.38 28.43 29.54
24.23 B. 24.47 C. 25.53 M. 26.97 D. 27.68 45.00 M8 23.51 S. 24.19 S. 24.19 S. 24.72 24.83 M8 25.82 Ko 26.99 He 25.36 C. 25.59 R. 26.03 C. 26.23 C. 26.47 C. 27.76 S. 26.36 C. 25.15 T. 25.63 C. 25.75 L. 25.63 C. 25.83 W3 26.36 W3 27.00 P. 25.16 Mai 26.47 M. 27.76 L. 28.07 P. 29.26 Mai 28.07 Ph. 30.01 Jei 28.07 Ph. 30.01 Jei 26.47 Ch.	ort Morrow laude Hills whete Zakitame ck Lacey look Lacey look look look look look look look loo	PA FFL OH CA NY CO IN CO IN KY NY OH CA FFL TX	33.65 35.98 37.03 34.26 42.40 38.30** 40.82 42.16 24.92 26.55 26.77 27.42 27.46 29.88 32.37 33.72 27.50 28.38 28.43 29.54
24.47 Cl. 25.53 Ms. 26.97 Ds. 27.68 45.00 Ms. 45.00 Ms. 23.51 Ss. 24.19 Ss. 24.72 24.83 Ms. 25.82 Ko. 26.93 Cc. 26.93 R. 25.36 Cc. 26.47 V. 27.76 Cs. 25.15 Tc. 25.63 Cc. 27.76 Cs. 25.83 Cc. 27.76 Ms. 26.47 V. 27.76 Ms. 26.47 Cc. 27.76 Lc. 27.76 Lc. 28.07 Ps. 28.07 Ms. 28.07 Ps. 28.07 Ms. 28.07 Ps. 28.07 Ps. 28.07 Ps. 28.07 Lc. 28.07 Ps. 28.07 Lc. 28.07 Ps. 28.07 Cc. 28.07 C	laude Hills whent Zakitame lock Lacey Tron Fike ning Lum Tron Fike	PA FFL OH CA NY CO IN CO IN KY NY OH CA FFL TX	33.65 35.98 37.03 34.26 42.40 38.30** 40.82 42.16 24.92 26.55 26.77 27.42 27.46 29.88 32.37 33.72 27.50 28.38 28.43 29.54
25.53 Me 26.97 27.68 45.00 M8 45.00 M8 23.51 S1 24.19 24.72 24.83 M8 25.82 Ko 26.99 He 25.36 25.59 R3 26.23 C6 25.59 I7 27.76 V 27.76 I I 25.15 T T 25.63 C7 27.76 L 25.83 L 26.44 W3 27.76 Mai 26.46 Mai 27.81 L 28.07 Mai 28.07 Mai 26.76 Chicken	chmet Zakitame ick Lacey Ton Fike Ing Lum Sonrad Boas In Anderson Ing Pitcher O-34 O-34 O-34 O-34 O-34 O-34 O-34 O-3	OH CA NY CO IN CA EY OR NY NY OCA FL Y OR TX	35.98 37.03 34.26 42.40 38.30** 40.82 42.16 24.92 26.55 26.77 27.42 27.46 29.88 32.37 33.72 27.50 28.38 28.43 29.54
26.97 Di 27.68 45.00 89 23.51 24.19 21.24.72 24.83 80 25.82 60.99 80 25.36 26.23 26.23 26.23 26.47 27.76 125.15 125.63 25.75 125.63 25.75 125.63 26.36 27.06 80 28.07 29.26 80 80 80 80 80 80 80 8	or Tike ng Lum Tron Fike ng Lum Tro Fike ng Lum Tron Fike ng Lum Tron Fike ng Lum Tron Fike ng Lu	PL OH CA NY CO IN	35.98 37.03 34.26 42.40 38.30** 40.82 42.16 24.92 26.55 26.77 27.42 27.46 29.88 32.37 33.72 27.50 28.38 28.43 29.54
27.68 45.00 46.23 51 24.19 24.72 24.83 48.8 25.82 26.99 48.8 25.36 25.59 26.03 26.23 26.47 27.76 25.15 25.63 26.36 27.00 29.26 8e 25.83 46.36 27.00 29.26 8e 26.46 46 27.81 28.07 29.07 30.01 29.26 46.47 28.07 29.07 29.07 30.01 Jet 26.76 Ch.	oron Fike ng Lum 5 nrad Boas rb Anderson 11ng Pitcher 0-34 osalyn Bryant atherine Seel 11en Amirkhan ickie Heierma rene Thompson heresa Dudley Mehmedbasich eslie Bogart 5 Farster-Gilke tty Searcy dy Murray u Bloxom rian Furst	OH CA NY CO IN IN CO IN	37.03 34.26 42.40 38.30** 40.82 42.16 24.92 26.55 26.77 27.42 27.46 29.88 32.37 33.72 27.50 28.38 28.43 29.54
45.00 M8 23.51 By 24.19 24.72 24.83 M8 25.82 Ko 26.99 Ko 25.36 26.03 CC 25.59 R0 26.03 CC 25.56 CC 25.63 CC 27.76 V 27.76 L 25.15 T 25.63 CC 27.76 L 25.83 L 26.36 W3 27.00 P 29.26 Mai 26.46 L 27.81 L 28.07 W44 29.07 Ph 30.01 Jet 26.47 Ch 26.76 Ch	ron Fike ng Lum 5 nrad Boas rb Anderson ling Pitcher 0-34 osalyn Bryant atherine Seel llen Amirkhan ickie Heiermai rene Thompson heresa Dudley Mehmedbasich eslie Bogart 5 Farster-Gilke tty Searcy dy Murray u Bloxom rian Furst	CA NY CO IN CA ey OR TX NY OH CA FL	34.26 42.40 38.30** 40.82 42.16 24.92 26.55 26.77 27.42 27.46 29.88 32.37 33.72 27.50 28.38 28.43 29.54
45.00 M8 23.51 By 24.19 24.72 24.83 M8 25.82 Ko 26.99 Ko 25.36 26.03 CC 25.59 R0 26.03 CC 25.56 CC 25.63 CC 27.76 V 27.76 L 25.15 T 25.63 CC 27.76 L 25.83 L 26.36 W3 27.00 P 29.26 Mai 26.46 L 27.81 L 28.07 W44 29.07 Ph 30.01 Jet 26.47 Ch 26.76 Ch	ron Fike ng Lum 5 nrad Boas rb Anderson ling Pitcher 0-34 osalyn Bryant atherine Seel llen Amirkhan ickie Heiermai rene Thompson heresa Dudley Mehmedbasich eslie Bogart 5 Farster-Gilke tty Searcy dy Murray u Bloxom rian Furst	CA NY CO IN CA ey OR TX NY OH CA FL	38.30** 40.82 42.16 24.92 26.55 26.77 27.42 27.46 29.88 32.37 33.72 27.50 28.38 28.43 29.54
23.51 By 24.19 S1 24.72 24.83 M8 25.82 Ko 26.99 He 25.36 25.59 R 26.03 C 26.23 E 26.47 V 27.76 I 25.15 T 25.63 C 25.75 L 25.83 C 25.75 L 25.83 C 26.24 M3 26.36 M3 26.36 M3 26.36 M3 26.36 M3 26.36 M3 27.00 P 29.26 Mai 29.27 M44 28.07 Ph 30.01 Jei 28.07 Ph 30.01 Jei 26.47 Ch 26.76 Ch	ng Lum 5 nrad Boas rb Anderson ling Pitcher 0-34 osalyn Bryant atherine Seel llen Amirkhan ickie Heierma rene Thompson heresa Dudley Mehmedhasich eslie Bogart 5 Farster-Gilke tty Searcy dy Murray u Bloxom rian Furst	CA NY CO IN CA ey OR TX NY OH CA FL	38.30** 40.82 42.16 24.92 26.55 26.77 27.42 27.46 29.88 32.37 33.72 27.50 28.38 28.43 29.54
24.19 S1 24.72 24.83 M8 25.82 Ko 26.99 He 25.36 25.59 26.03 C 26.23 E 26.47 27.76 J 25.15 T 25.63 C 25.75 L 25.63 W3 26.36 W3 27.00 P 29.26 Be 27.81 28.07 W44 28.07 Ph 30.01 Jei 28.07 Ph 30.01 Jei 26.47 Ch 26.47 Ch	ng Lum 5 nrad Boas rb Anderson ling Pitcher 0-34 osalyn Bryant atherine Seel llen Amirkhan ickie Heierma rene Thompson heresa Dudley Mehmedhasich eslie Bogart 5 Farster-Gilke tty Searcy dy Murray u Bloxom rian Furst	CA NY CO IN CA ey OR TX NY OH CA FL	38.30** 40.82 42.16 24.92 26.55 26.77 27.42 27.46 29.88 32.37 33.72 27.50 28.38 28.43 29.54
24.72 24.83 M8 25.82 26.99 He 25.36 25.59 26.03 26.23 26.47 27.76 25.15 25.63 27.00 29.26 Bei 225.75 25.83 Ware 25.83 Ware 26.36 Ware 26.36 Ware 26.36 Ware 26.36 Ware 26.36 Ware 26.46 Ware 28.07 Chocker C	nrad Boas rb Anderson ling Pitcher 0-34 osalyn Bryant atherine Seel llen Amirkhan ickie Heierma rene Thompson heresa Dudley Mehmedbasich eslie Bogart 5 Farster-Gilke tty Searcy dy Murray u Bloxom rian Furst	NY CO IN CA EY OR NY CA FL	38.30** 40.82 42.16 24.92 26.55 26.77 27.42 27.46 29.88 32.37 33.72 27.50 28.38 28.43 29.54
24.83 M8 25.82 Ko 26.99 He 25.36 26.03 C 26.23 C 27.76 V 27.76 25.15 T 25.63 C 25.75 C 25.83 L 26.36 W3 27.00 P 29.26 Be 26.46 Lo 27.81 L 28.07 W44 29.07 Ph 30.01 Jet 26.47 Ch 26.76 Ch	nrad Boas rb Anderson ling Pitcher 0-34 osalyn Bryant atherine Seel llen Amirkhan ickie Heierma rene Thompson heresa Dudley Mehmedbasich eslie Bogart 5 Farster-Gilke tty Searcy dy Murray u Bloxom rian Furst	CO IN CA	40.82 42.16 24.92 26.55 26.77 27.42 27.46 29.88 32.37 33.72 27.50 28.38 28.43 29.54
25.82 Ko 26.99 He 25.36 W3 26.03 C 26.23 E 26.47 E 25.15 T 25.63 C 25.75 L 25.63 W3 26.36 W3 27.00 P 29.26 Mai 26.47 E 27.81 E 28.07 W44 28.07 Ph 30.01 Jei 26.47 Ch 26.47 Ch	nrad Boas rb Anderson ling Pitcher 0-34 osalyn Bryant atherine Seel llen Amirkhan ickie Heierma rene Thompson heresa Dudley Mehmedbasich eslie Bogart 5 Farster-Gilke tty Searcy dy Murray u Bloxom rian Furst	CO IN CA	40.82 42.16 24.92 26.55 26.77 27.42 27.46 29.88 32.37 33.72 27.50 28.38 28.43 29.54
26.99 He Ar 25.36 25.59 W3 26.03 C 26.47 27.76 I 25.15 25.63 C 25.75 25.83 W3 26.36 W3 27.00 P 29.26 Be 27.81 28.07 W44 28.07 W41 29.07 Ph 30.01 Jei 26.46 Lei 26.47 Li 26.76 Che	rb Anderson ling Pitcher 0-34 0-34 0osalyn Bryant atherine Seel llen Amirkhan ickie Heierman rene Thompson heresa Dudley Mehmedbasich beslie Bogart 5 Farster-Gilke tty Searcy dy Murray u Bloxom rian Furst	CO IN CA	40.82 42.16 24.92 26.55 26.77 27.42 27.46 29.88 32.37 33.72 27.50 28.38 28.43 29.54
25.36 25.59 26.03 26.23 26.47 27.76 25.15 25.63 25.75 25.83 26.36 27.00 29.26 Be 22.78 26.46 27.81 28.07 29.07 30.01 29.07 29.07 29.07 29.07 29.07 29.07 29.07 29.07 29.07 29.07 29.07 29.07 26.47 26.47 26.47 26.47 26.76	ling Pitcher 0-34 osalyn Bryant atherine Seel illen Amirkhan ickie Heierman rene Thompson heresa Dudley Mehmedbasich eslie Bogart 5 Farster-Gilke tty Searcy dy Murray u Bloxom rian Furst	EN CA	42.16 24.92 26.55 26.77 27.42 27.46 29.88 32.37 33.72 27.50 28.38 28.43 29.54
25.36 25.59 R 26.03 R 26.23 E 27.76 V 27.76 V 25.15 T 25.63 C 25.83 C 25.75 L 25.83 L 26.36 M 27.00 P 30.01 Jet 28.07 M 24.17 26.76 C Characteristics C C C C C C C C C C C C C C C C C C C	0-34 osalyn Bryant atherine Seel llen Amirkhan ickie Heierma rene Thompson heresa Dudley Mehmedbasich eslie Bogart 5 Farster-Gilke tty Searcy dy Murray u Bloxom rian Furst	ey OR TX NY OH CA FL Y OR NY FL TX	24.92 26.55 26.77 27.42 27.46 29.88 32.37 33.72 27.50 28.38 28.43 29.54
25.59 W3 26.03 CC 26.47 V 27.76 E 25.15 T 25.63 CC 25.75 L 25.83 W3 27.00 P 29.26 Be 26.46 Mai 28.07 W41 28.07 W41 29.07 Ph 30.01 Jei 26.76 Ch	osalyn Bryant atherine Seel. Ilen Amirkhan ickie Heierma rene Thompson heresa Dudley Mehmedbasich eslie Bogart 5 Farster-Gilke tty Searcy dy Murray u Bloxom rian Furst	ey OR TX NY OH CA FL y OR NY FL TX	26.55 26.77 27.42 27.46 29.88 32.37 33.72 27.50 28.38 28.43 29.54
26.03 R 26.23 E 26.47 V 27.76 I 25.15 T 25.63 C 25.75 L 25.83 L 26.36 P 27.00 P 29.26 Be 26.46 Ma 28.07 W44 29.07 Ph. 30.01 Jet 26.76 Che	atherine Seel- ickie Heiermai rene Thompson heresa Dudley Mehmedbasich eslie Bogart Farster-Gilke tty Searcy dy Murray u Bloxom rian Furst	ey OR TX NY OH CA FL y OR NY FL TX	26.55 26.77 27.42 27.46 29.88 32.37 33.72 27.50 28.38 28.43 29.54
26.23 C 26.47 V 27.76 I 25.15 I 25.63 C 25.75 L 25.83 26.36 W3 27.00 P 29.26 Mai 29.26 Mai 28.07 W44 28.07 Phi 30.01 Jenes C 26.46 L 27.81 L 28.07 Phi 30.01 Jenes C 26.76 Check Check C	atherine Seel- ickie Heiermai rene Thompson heresa Dudley Mehmedbasich eslie Bogart Farster-Gilke tty Searcy dy Murray u Bloxom rian Furst	ey OR TX NY OH CA FL y OR NY FL TX	26.55 26.77 27.42 27.46 29.88 32.37 33.72 27.50 28.38 28.43 29.54
26.47 V 27.76 V 25.15 25.63 C 25.75 L 26.36 W3 26.36 Lo 26.46 Lo 26.46 Ma 28.07 W41 29.07 Ph 30.01 Je 26.76 Che	llen Amirkhan ickie Heierma rene Thompson heresa Dudley Mehmedbasich eslie Bogart 5 Farster-Gilke tty Searcy dy Murray u Bloxom rian Furst	TX N KY NY OH CA FL y OR NY FL TX	26.77 27.42 27.46 29.88 32.37 33.72 27.50 28.38 28.43 29.54
27.76 25.15 25.63 25.75 25.83 26.36 27.00 29.26 Be 22.26.46 27.81 28.07 29.07 29.07 30.01 26.47	ickie Heierma rene Thompson heresa Dudley Mehmedhasich eslie Bogart 5 Farster-Gilke tty Searcy dy Murray u Bloxom rian Furst	N KY NY OH CA FL y OR NY FL TX	27.42 27.46 29.88 32.37 33.72 27.50 28.38 28.43 29.54
25.15 I 25.63 C 25.75 C 25.83 26.36 W3 26.36 P 29.26 Be 20.26.46 Mai 27.81 28.07 W44 29.07 Ph 30.01 Jee 26.47 Li 26.76 Che	rene Thompson heresa Dudly Mehmedbasich eslie Bogart 5 Farster-Gilke tty Searcy dy Murray u Bloxom rian Furst	OH CA FL Y OR NY FL TX	27.46 29.88 32.37 33.72 27.50 28.38 28.43 29.54
25.63 C 25.75 C 25.83 26.36 W3 27.00 P 29.26 Be 26.46 Loi 26.46 Ma 27.81 28.07 W41 29.07 Ph 30.01 Je 26.76 Cho	heresa Dudley Mehmedbasich eslie Bogart Farster-Gilke tty Searcy dy Murray u Bloxom rian Furst	OH CA FL y OR NY FL TX	29.88 32.37 33.72 27.50 28.38 28.43 29.54
25.75 C L 25.75 L 25.83 W 27.00 P 1 29.26 Be 26.46 Ma 27.81 28.07 W44 29.07 Ph. 30.01 Jef. 26.76 Chc 26.47 Li 26.76 Chc	Mehmedbasich eslie Bogart 5 Farster-Gilke tty Searcy dy Murray u Bloxom rian Furst	CA FL y OR NY FL TX	32.37 33.72 27.50 28.38 28.43 29.54
25.83 L 26.36 W3 27.00 P 29.26 Be 26.46 Lo 26.46 Lo 28.07 W44 29.07 Ph. 30.01 Jee 26.47 Li 26.76 Cho	eslie Bogart 5 Farster-Gilke tty Searcy dy Murray u Bloxom rian Furst	y OR NY FL TX	27.50 28.38 28.43 29.54
26.36 W3 27.00 P 29.26 Be 26.46 Ju 26.46 Ma 27.81 28.07 W4 29.07 Ph 30.01 Je 26.47 Li 26.76 Ch	Farster-Gilke tty Searcy dy Murray u Bloxom rian Furst	y OR NY FL TX	27.50 28.38 28.43 29.54
27.00 P 29.26 Be 126.06 Lo 26.46 Ma 27.81 28.07 W44 29.07 Ph 30.01 Je 26.47 Li 26.76 Che	Farster-Gilke tty Searcy dy Murray u Bloxom rian Furst	FL TX	28.38 28.43 29.54
29.26 Be Ju t26.06 Ma 27.81 28.07 W44 29.07 Ph 30.01 Je 26.47 Li 26.76 Ch	tty Searcy dy Murray u Bloxom rian Furst	FL TX	28.38 28.43 29.54
26.46 Mai 27.81 28.07 W41 29.07 Ph. 30.01 Jer 26.47 Lin 26.76 Che	dy Murray u Bloxom rian Furst	FL TX	28.43
26.06 Lo 26.46 Ma 27.81 28.07 W4 29.07 Ph. 30.01 Jer 26.47 Li 26.76 Che	u Bloxom rian Furst	TX	29.54
26.46 Mai 27.81 28.07 W41 29.07 Ph. 30.01 Jei 26.47 Lin 26.76 Che	rian Furst		
27.81 28.07 29.07 30.01 26.47 26.76 Che		-	30.96
28.07 29.07 30.01 26.47 26.76			
30.01 Jen 26.47 Lin 26.76 Cho		-	26
30.01 Jei 26.47 Lii 26.76 Cho		GA	26.04
26.76 Ch	nnifer Pinto	NY	27.63
	nda Sikes	TX	30.22
	erry Hassie	FL	BO.95
	rol Rhodes	FL.	32.65
28.38	The same of		4
29.37 W4		-1-30	1
	rilyn Mitcheli		27.96
	ry Luker		29.59
Jo	y McDonald		29.71
21.72 Ani	Draper	FL	30.17
22.62 Ca	thy Primmer	IN	32.57
22.93	50	Sinte	E POLE :
23.22		CA	28.43
22 22 1	rene Obera		30.14
23 41	arilyn Fitzger		
23 42	ssie Kea	OH	32.20
TO COLOR	ouise Tricard	FL	33.08
22.57 M	arti Thielman	WA	33.99
22.72	The same of		50×4617
23 04 ₩	55		122 20
23 06	ally Stiegelme		33.39
23.18 M	agdalena Kuehr		33.99
23.10 M	arj Moore	CA	36.40
23.28	The state of the s		The State of the
W	60	The way	A Laboratory
	at Peterson	NY	35.49
	hirley Dietder		36.50
22.72 M	ary Norkauer	LA	41.69
22.// M	artha Munoz	MEX	41.98
22.86			and the second
22.99 W	65		1
.05	arol Peebles	WI	41.39
24.43	artha Pembroke		42.01
24.93	. Castoki	THE PARTY	2 - 4/1
U	70		Y 11 17 1
	arjorie Smith	NY	43.90
	earl Mehl	co	45.60
23.10		199	
23.35			The same
23.47	of the last	THE BOY	Law Mills
23.87	The same	141	100
24.27		THE PARTY	The state of the s
24.99	1 16 19		
	Om Semi-final	S	17 55
	10-44	17.015	A CONTRACTOR
	eat 1 D Parker		51.94
24.47	Jim Vick	us .	53.64
24.90	R Wallac	N 74	54.93
24.94	G Reiter	N 74	54.97
25.67	D Spence		56.43
25.69	W Rivera		57.36
25.77	M McLeod		60.67
	eat 2 S Whitle		51.70
25.90 IR	C Allie		52.29
23.98	R Tucker		
- 12 TO 1 1 1 1 1 1 1 1 1 1 1 1 1 1 1 1 1 1		1111	52.40
24.65	M Fray		54.55
24.63	H Lighth		54.81
25.55	Ray Yeck		55.58
25.83	Rick Smi	th	60.07 I

.86	Heat 3 Ken Brinker	52.33
32	D Dyce	53.24
57	J Porter J Topliss	53.83
	Jon Davis	56.27
16	Ed Lindsey	57.50
59	C Frederickson	59.79
84	M45-49	
05 28	Heat 1 F Little S Freland	53.77 53.96
55	D Duffy	54.07
61	J Thielman	56.15
70	J Karbens M Shamkin	58.88
75	Heat 2 H Marioka	54.23
80	R Turner	54.26
46	M McDonald John Shenk	55.79 59.00
73	Heat 3 G Johnson	51.87
8	M Brooks	52.79
	H Tolliver M Boudreaux	55.44
	R Hill	57.87
5	M50-54	OSTATE OF
9	Heat 1 ' Rizzo	55.1
7	Bob Lida	55.8
8	H Cisneros R Miller	57.7
٩		:00.3
	Heat 2 J Mathis	56.91
4	D Pratt Harold Creson 1	57.68
8		:02.0
3	M Burr 1	:06.5
ar .	M65-69	
6	Heat 1 Jack Rice	68.50
	David Rohena	69.47
3	Bart Ross Dick Cavicchi	72.80
**	Roy Englert	80.78
2	Heat 2 John Alexander	65.13
5	Bob Hunt	67.74
	Archie Messenge Woody Lunsford	r68.15
2 5 7 2 6 8 7		09.48
7	400m Finals M30-35	
2	Ellis Liddell G	
5	Ben James N	49.43
7	Daryl Bovell N Cal Saulsberry Tr	
2	Adrian Sterrett N	¥ 52.06
0	John Kirkpatrick C Kirby McMillan Jr C	A 53.21 A 54.32
В	Foots Williams C	A 55.82
3	M35-39 Danny Thiel L	A 51 48
6	Dob Douges Lt	A 51.48 V 54.00
	Tony Gibson M. Walden Curry L.	54.24 A 54.63
	Frank Bonaccarso FI	58.75
	George Berry FI M40-44	60.37
	Stan Whitley CA	49.30
		51.35
	Richard Tucker WA Charles Allie PA	52.00
	Dennis Dyce IL	52.19
	James Porter IL Jim Vicks TX	52.94 53.51
		59.60
	M45-49	
52	Glennie Johnson MI Harold Morioka BC	50.99
3	Frank Little CA	
4	Roy Turner TX	52.77
0 8	Mel Brooks CA Stephen Ireland TX	53.87 54.08
9	Harry Tolliver OH	54.99
1	Dennis Duffy CA	55.84
9	M50-54 Richard Rizzo NJ	54.36
9	Jim Mathis TN	55.05
0	Bob Lida KS	55.54
4	Dawson Pratt NJ Hector Cisneros TX	58-01
9	Harold Creson AZ	60.87
0	Jim Muxen NE	61.81
8	Dale Sawyor WA M55-59	64.51
		58.00
9	Tony Nasralla CA	60.59
9	Ted Sjogren FL Will Robinson CA	61.58
	Enver Mehmedbasich CA	65.86
0	Ron Gerughty FL M60-64	68.27
ŏ	Gordon Seifert AL 1:	:00.34
	Jim Law NC 1	00.97
	Bob Watanabe CA 1: Gene Harte CA 1:	02.40
-	Tom Brinton OR 1:	:04.00
	Kelsey Brown NJ 1:	:05.48
1	Ray Armstrong FL 1: M65-69	:07.10
4	John Alexander TX 1:	:03.19
4	Bob Hunt CA 1	:06.31
3		:06.57 :07.02
7		10.23
6	Bart Ross FL 1	:14.32
7	Richard Cavicchi OH 1	;24.60
0	Rill Weinacht OH 1	:07.99
0	Jay Sponseller FL 1	:08.92
5	Jeff Bloomfield TX 1 Milo Lightfoot IN 1	:09.67 :18.75
1	Lou Nadreau FL 1	:18.75
8	Continued on ne	
130	The state of the s	S. S. Land

4x10 M30-

M40

M60

M70 W--

4x40 M30

M40

M50 1

M70 W30 W40

M50 M60 I

M70

Control Cont	page 36 National Masters News September, 1988						
Section Part 1.15.75				Franchis F			
Section 1.15.5.0	79	FL 18:23.76 Colin Will ams OK 14.		OK 14.24 TX 14.25			
Section Part 1997		ni NY 20:17.11 Nate Robinson FL 14.	Jim Hampton CA 4:16.3 W45-49	FL 14.40			
Second December 1975 Property Control Propert	k Lacey FL 1:30.77	The state of the s		TN 15.65 WI 15.78			
Proceedings 1914-07		TX 22:08.85 John Long FL 16.	140 50010 110 1105100	FL 16.62 FL 16.63			
Backer March Mar		FL 25:52.01 Paul Katauskas FL 10.	Ben Brockwell NJ 4:22.6 Jeanne Hoagland CA 5:24.81	TX 16.99			
Section Property Co. 5-10 1.00 1	b Anderson CO 1:48.07		Jim Whitehead IX 4.20.3	NJ 14.99			
College Selley 17 193-16 Dord Rotest C. 193-19 Dor		ett GA 23:12.51 Mike Kelly GA 15.	Tom Bedford FL 4:44.4 W55-59	GA 15.68			
Vision Section		Fred Johnson CA 16.	W60-64	CA 16.75			
The second part 1,15,100 1,	kie Heierman KY 1:03.16	15 IL ISING		IL 18.22 NC 19.59			
Section	resa Dudley OH 1:07.92	FL 26:43.37 M45-49	Wally Herrala hI 4:11.7 W65-69				
Section Process Proc		Scott Tyler CAN 16.	Dennis Tracy CA 4:13.6 W70-74	AP 16.51			
Device During to 101-101 Device Part During Co. 101-101 Devi		Date 1		IN 17.90 TN 18.19			
Debte Silver 10 10 10 10 10 10 10 1	nis Drumgole GA 1:03.66	CO 30:07.89 M50-54		CA 14.89			
Section Company Comp	bie Stiles MO 1:07.89	rom BC 31:33.54 Charley Miller TX 14.	Margaline ContineMEV (+22.2	TX 14.98			
Section Sect		Hector Cisneros TX 18.	1500m FINALS 2 Byron Dyce* FL 4:13.78	TX 17.15 TX 18.15			
See See Allayer 1, 10, 10, 10, 10, 10, 10, 10, 10, 10,			Kent Burno 4:00.09 4 John Dixon NZ 4:15.81	GA 15.53			
18-1-10	sie Cherry FL 1:10.10		Steve dallagier 15 itotic	NJ 15.67 AZ 17.19			
Water Rodger F1, 1997, 50 Cally Primer D 1911,104 Call	49	FL 34:21.47 Richard Hauge FL 22	Paul Falgout TX 4:13.86 7 Web Loudat NM 4:19.69	FL 22.24			
Cathy Primer 10 111.05 Mc-69 Cathy Primer 10 Mc-69 Cathy Prime			Marc Cobb CA 4:21.03 9 Ron Jensen CA 4:21.18	AL 15.60			
Description Process	ny Primmer IN 1:11.04		M35-39	CA 18.52			
Section Colora	Debolt FL 1:33.28	ndez NY 42:32.36 W R Womack TX 20	Luis Isaac PR 4:09.93 5000m FINALS Pric Parker CA 4:12.01 M30-34	TX 20.49 OH 21.75			
Second column Col	ne Obera CA 1:07.09	n FL 31:41.50 M70-74	Bob Brustad OR 4:15.49 Norberto Avita CA 15:29.35				
## 15-59 ## Singulanies Off 1915.2, 5 ## Singulanies Off 1915.2, 5 ## Off Singulanies Off Singulani		OH 35:16.93 Dan Bulkley OR 15	Bruce Kritzler FL 4:17.12 Gary Cohen FL 15:40.39	CA 15.00 OR 15.16			
Mary North Content	9 3 3 3 3 3 3 3 3 3 3 3 3 3 3 3 3 3 3 3	FL 38:04.41 Wilbur Ott FL 19	Ron Merville Jr TN 4:25.98 Ralph Miller FL 16:30.80	FL 19.03			
## Mode of the control of the contro	A Cavicchi OH 2:21.56	O MA 43:39.22 Bert Morrow CA 16	M40-44 Joel Dunphy FL 18:06.78	CA 16.62			
Rector Clampton 17, 121, 4, 4, 4, 5, 5, 5, 6, 7, 121, 12, 121, 121, 121, 121, 121, 1	Peterson NY 1:27.24	rman OR 32:44.52 W40-44	Wally Herrala MI 4:06.80 Dan Baker FL 18:33.58	PA 16.81			
Carci Peebles VI 138-12 Mrs Copies CR 224-79 Art Bigglos CR 224-79 Art CR CR CR CR CR CR CR C			Tim Hampton CA 4:08-91 M35-39	GA 12.79			
## Weins Jacob			Tarrett Slaven FT. 4:11.18 Don Ocana CA 16:21.30	GA 18.03			
Mart	4 de la	OR 37:59.75 Christel Miller CA 15.	Paul Edstrom CO 4:11.76 Tom Horiman FL 16:36.54	CA 15.46			
Part Chilling Ch	Smith. NY 1:43.80	Pat Peterson* NY 20.	Jonathan Folber NY 4:17.16 Bob Johnson WA 17:30.63	NY 20.78			
Solon Semi-Linals Case Jones Case Jones Case Case Jones Case		TX 34:33 00 INTERMEDIATE HURDLES FINAL	MAS-49 M40-44				
Some care circles Some		FL 37:20.00 W30-49 400m: W50+ 300m	George Cohen CA 4:14.05 Wally Herrela MI 16:02.67				
Mact Dave Potent 157.73 Jin Nest 157.75 Jin Nest 157			Tom Laris CA 4:18.86 Rich Davis OH 16:41.28	GA 53.10			
Paul Palgout 1:58-70 Mark Keening 1:59-73 Mark Keening 1:59-73 Mark Keening 1:59-73 Mark Keening 1:59-73 Mark Believ Brown M. 2:28-24 Malesy Brown M. 2:28-24 Malesy Brown M. 2:28-24 Mark Brown M. 2:28-24 Mark Brown M. 2:28-24 Mark Brown M. 2:28-25		FL 36:27.00 John Kirkpatrick CA 55.	Jack Petty TX 4:25.78 Ron Chase FL 17:43.36	CA 55.84 NY 57.04			
Married Discharatic 1.20 1.43 1.45	Paul Falgout 1:58.70	MA 38:28.70 Randy Reagor FL 57.	Ed Shattuck OR 4:30.84 Tom Bedford FL 18:06.12	FL 57.8-			
Mocty Green 2-03-23 Gary Downs 2-03-25 Mike Dayton 2-08-70 Mike	Jim Geisthardt2:01.43	NC 50:03.47 M35-39	M50-54 Jim Irwin MO 18:37.89	OR 60.25			
Real 2 Deck Property Prop	Woody Green 2:03.23	Horace Hudson NY 55.	Pete Richardson CA 4:29.23 M45-49	WI 54.00 NY 55.66			
Reat 2 Ment Burno 1:57.95 Seves Gallaghelis 9.05 Compression 1:55.95 Compression	Mike Dayton 2:08.70		Don Slocomb TX 4:44.11 Mike Heffernan OR 15:47.22	TX 55.85 NY 60.04			
Marty National 1:58.88 Marty National 1:		de CA 39:37.97 Ron Merville Jr TN 60.	Dan Kies TX 4:53.75 Lew Faxon VA 16:49.02				
Adrian Sherret2(2)0.59 Robert VA 3110.00 Art BigClow Ft 5:22.19 Townstry 2:08.34 M3.316.4 Pedro Rivera Ft 3:21.75 M3.316.0 M3.31	Tony Barlow 1:58.89	- 12 12 27 A1	Ken Ogden OR 4:55.06 Don Sleeman MI 17:08.45	GA 57.24			
NBS-19 N	Adrian Sherret2:00.59	Robert Lee MitchellTX 57.	Art Bigelow FL 5:21.89 Ed Kousky OR 17:58.23	TX 57.65 TX 59.13			
Rex Dick Packers 2:00.13 Eric Parker 2:00.13 Jay Sponseller FL 2:373.90 Case FL 2:37.90 Case		y FL 44:44,85 Tom Brewer GA 59.	Jim Sutton PA 4:42.05 Larry Crum OH 18:57.61	GA 59.63			
Machine Mach		Johnie Meisner IL 65.	Casey Jones GA 4:50.77 Rex Cleveland FL 19:34.41	IL 65.52			
Nameric 2:02.00 Rob Brustad 2:06.85 Rob Hans 2:06.85 Rob Hans 2:06.85 Rob Hans 2:06.85 Rob Hans 2:07.93 F Bonaccarpo 2:12.54 Rob Elepham MD 3:09.50 Byron Fike OH 3:42.30 Acroll and Part of the Part		FL 51:01.45 M45-49	mil cupp	NC 69.27			
Bob Rams 2:07.95 P Branecarso 2:10.40 Bill Brobston NY 46:09.51 Bill Brobston NY	Vin Ambrico 2:02.00		Ron Gerughty FL 5:18.11 M50-54	NJ 64.20			
Heat 2 Dan Peterson 2:04.03 Lairs Isaac 2:04.03 Lairs Isaac 2:04.03 Stan Goodel 2:05.46 Rex Hall 2:06.46 Rex Hall 2:06.46 Rex Hall 2:06.46 Rex Hall 2:09.24 Jerry Williams2:15.31 Leslie Bogart FL 2:59.40 Mit Bilss NC 6:08.11 Jimilate Transport FL 45:07.86 Mit Bilss NC 6:08.11 Jimilate Transport FL 45:07.86 Mit Bilss NC 6:08.11 Jimilate Transport FL 45:07.86 Mit Bilss NC 6:08.11 Mit Bils NC 6:08.11	Bob Hans 2:07.93	ton NY 46:09.51 Scott Tyler CAN 68.	300 FOODT ON 10:43:71	AN 68.00 GA 75.89			
Stan Goodel 2:05.48 Rex Hall 2:06.48 Rex Hall 2:06.48 Ton Jordan 2:08.05 Ron Merville 2:09.24 Jerry Milliams2:15.31 M40-44 Heat 1 George Mason 2:02.97 Paul Eistron 2:03.35 Jon Folber 2:04.02 Berv Contreras2:07.25 Lindsey Bodden2:08.12 Bill Hermer 2:14.27 Tom Redford 2:16.59 Rex Hall 2:06.48 Rex Hall 2:09.64 Rex Hall 2:0	t 2 Dan Peterson 2:04.03	* MD 44:29.26 M50-54	Gunnar Linde CA 5:04.00 Larry Worth TX 17:15.00 Avery Bryant CA 5:21 21 Don Andoll TX 17:49.60				
Rex Hall 2:06.48 Tom Jordan 2:08.05 Ron Merville 2:09.24 Jerry Williams2:15.31 M40-44 Heat 1 George Mason 2:02.97 Paul Bistrom 2:03.95 Jon Folber 2:04.02 Berv Contreras2:07.25 Lindsey Bodden2:08.12 Bill Hermer 2:14.27 Tom Redford 2:16.59 Ron Parker 1:58.93 Rich Tucker 1:58.93 Rich Tucker 1:59.40 Jim Rice 2:02.33 Dustin Mann 2:02.78 Gordon Reitz 2:03.85 Bob Fenning 2:05.18 Geo Jankins		gt TX 39:22.00 Gary Miller CA 43.	Richard PickeringMA 5:45.20 M55-59	CA 43.28			
Ron Merville 2:09.24 Nancy Shafer CH 2:19.83 Nancy Sha		Hector Cisneros TX 46.	Harry IllingworthVI 6:15.53 Jim Plount FL 18:17.75	TX 43.43 TX 46.50			
Multiple Multiple Marcol	Ron Merville 2:09.24	James Bradley VA 47.	Archie Messenger NH 5:03.53 Bill Cupp WA 19:00.19	TX 46.90 VA 47.60			
Patty Dye Patt	-44 Manual State Beauty of State	n TX 45:07.86 Tom Butterfield CT 52.	Newlie Hewson DC 6:05.75 Rex Ansley TX 20:32.08	CT 52.30			
Berv Contreras2:07.25 Lindsey Bodden2:08.12 Bill Hermer 2:14.27 Tom Redford 2:16.59 Redford 2:16.59 Rich Tucker 1:59.40 Jim Rice 2:02.33 Dustin Mann 2:02.78 Gordon Reiter 2:03.83 Bob Fenning 2:05.18 Geo Jenkins 2:06.00 Jim Whitehead 2:10.66 Jim Whitehead 2:10.66 Rathy Holmstrom OR 2:40.11 M70-74 Dan Bulkley OR 5:29.63 Max Quackenbos FL 6:14.86 Dick Penson GA 20:05.59 Gordon Replish AL 2:1:06.68 Dick Penson GA 20:05.59 Gordon Replish AL 2:1:06.68 Dick Penson GA 20:05.59 M60-64 Pepper Davis FL 49:10.27 Mary Norckauer LA 53:19.19 M60-64 Will Robinson CA 46 Will Robinson CA 47 Will Robinson CA 46 Will Robinson CA 47 Will Robinson CA 46 Will Robinson CA 46 Will Robinson CA 46 Will Robinson CA 46 Will Robinson CA 47 Will Robinson CA 46 Will	Paul Edstrom 2:03.35	es GA 47:14.81 William Clark** NJ 45.	Pour Poulout NJ 6:25.45 Rolf Rosander CA 26:15.60	NJ 45.50			
Lindsey Bodden2:08.12 Bill Hermer 2:14.27 Tom Redford 2:16.59 Heat 2 Don Parker 1:58.93 Rich Tucker 1:59.40 Jim Rice 2:02.33 Dustin Mann 2:02.78 Gordon Reiter 2:03.83 Bob Fenning 2:05.18 Geo Jenkins 2:06.00 Jim Whitehead 2:10.66 Jim Whitehead	Berv Contreras2:07.25	Tony Nasralla CA 47.	Dan Bulkley On 5-20 Ca Dick Benson GA 20:05.59	GA 46.10 CA 47.30			
Name	Lindsey Bodden2:08.12	auer LA 53:19.19 M60-64	Max Quackenbos FL 6:14.86 Dick Packard MA 21:51.12	CA 48.00			
Rich Tucker 1:59,40 Jim Rice 2:02,33 Dustin Mann 2:02.78 Gordon Reiter 2:03,83 Bob Fenning 2:05,18 Geo Jenkins 2:06,00 Jim Whitehead 2:10,66 Jim Whitehead 2:10,66 Bonnie Theall FL 2:46.58 Charles Espy FL 8:22.74 M80-84 Charles Espy FL 8:22.74 M80-84 Charles Espy FL 8:22.74 Sandy Crawford FL 24:42.29 Jerone Kauffman FL 26:38.30 M65-69 Robert Hunt CA 5: Max Goldsmith TX 5: Max Goldsmith T	Tom Redford 2:16.59	t FL 54:22.14 Robert Watanabe CA 49.	Bill Brobston NY 6:27.76 Harry IllingwortVI 23:31.12	CA 49.89 CA 57.82			
Dustin Mann 2:02.78 Dustin Mann 2:02.78 Gordon Reiter 2:03.83 Bob Fenning 2:05.18 Geo Jenkins 2:06.00 Jim Micheed 2:10.263 Geo Jenkins 2:10.268 Dustin Mann 2:02.78 W45-49 W45-49 W45-49 W45-49 W45-49 W45-49 W45-49 W45-49 W45-49 Sinda Upton MA 2:42.09 W30-34 Cori Sedwick FL 4:55.92 John Boots LA 21:12.46 Jim Mhitehead 2:10.66 Washer Heat IStan Druckrey 15.24 Will Heavison DC 22:05.36 Rich Finnie 16.10 M70-74	Rich Tucker 1:59.40	M65-69	M80-84 Jerone Kauffman FT. 26:38.30				
Gordon Reiter 2:03.83 Bob Fenning 2:05.18 Geo Jenkins 2:06.00 Jim Whitehead 2:10.66 Pat Debolt FL 2:43.43 Claudia Kasen FL 5:19.68 Pat Debolt FL 3:33.39 Claudia Kasen FL 5:19.68 Rich Finnie MA 2:42.09 W30-34 Woody Lunsford CT 20:09.59 M35-39 Woody Lunsford CT 20:09.59 M35-39 M35-39 M35-39 Bill Carmen MA 56 MA 2:42.09 M30-34 Cori Sedwick FL 4:55.92 John Boots LA 21:12.46 Newlie Hewson DC 22:05.36 Rich Finnie M70-74	Dustin Mann 2:02.78	Max Goldsmith TX 53.	Ed Benham MD 6:10.06 M65-69	TX 53.94			
Geo Jenkins 2:06.00 Yvonne Rodgers FL 2:45.48 Kitty Sokoll FL 5:05.36 Newlie Hewson DC 22:05.36 Rich Finnie 16.10 M70-74		Boo Morcom NH 58.	W30-34 Woody Lunsford CT 20:09.59	MA 56.98 NH 58.23			
Par Debolt FI 3:30 30 1 Claudia Kasen FI 5:10 60 1 Dill Craebe. Dr 22:00 77 1			Kitty Sokoll FL 5:05.36 Newlie Hewson DC 22:05.36	OH 61.12			
M Contreras 2:11.48 W50-54 Susan Corr NJ 5:28.20 Pedro Rivera PR 27:42 72 Paul Vataurite OR 5.	M Contreras 2:11.48	thart 16.48 Dan Bulkley** OR 52.	Susan Corr NJ 5:28.20 Pedro Rivera PR 27:42 72	OR 52.64			
Heat 3 Jim Porter 2:02.79 Jeanne Hoagland CA 2:35.30 Leah Rewolinski WI 5:42.20 M70-74 Bob Hahn 17.52 M75-79 M75-79 Max Quarkenbos FI 23:02.76 Heat 3 Jim Porter 2:02.79 M75-79 Max Quarkenbos FI 23:02.76 Heat 3 Jim Porter 2:02.79 M75-79 Max Quarkenbos FI 23:02.76 Heat 3 Jim Porter 2:02.79 M75-79 M75-79	t 3 Jim Porter 2:02.79	n 17.52 M75-79	Leah Rewolinski WI 5:42.20 M70-74	CA 55.04			
Searcy Barnett2:04.39 S Stiegelmeier OH 3:16.60 Nancy Shafer OH 4:42.86 John Woods ME 24:03.47 Nate Robinson 14.84 W40-44	George Smith 2:05.88	Robinson 14.84 W40-44	Nancy Shafer OH 4:42.86 John Woods ME 24:03.47	PA 61.13			
Fernando Roman2:06.59 W60-64 W60-64 Deborah Anderson IN 4:53.07 M75-79 John Long 17.00 Phil Raschker GA 75	Fernando Roman2:06.59	GA 75.	Deborah Anderson IN 4:53.07 M75-79	GA 75.03			
Jim Irwin 2:09.80 Mary Norckauer LA 3:33.60 Janet Bell GA 5:10.13 Dick Donahue FL 33:27.36 HIGH HURDLES FINALS Pat Peterson** NY 71	Jim Irwin 2:09.80	FINALS Pat Peterson** NY 71.	Janet Bell GA 5:10.13 Dick Donahue FL 33:27.36	NY 71.74			
M45-49 M65-69 M65	5-49	CITETAL DOLLARS STOLLARS	Patty Dye FL 5:18.12 M80-84 MD 21:57.88	144.56			
Heat 1 Harv Franklin 2:13.44 W70-74 Al McDaniel 2:14.27 Pearl Mehl CD 4:03.20 Nancy Oshier NY 4:57.25 Rebrass Vest W 20-14 (4) W35-39 100m; W40+ 80m W30-59 3000m; M60+ 2000m	Al McDaniel 2:14.27	W40+ 80m SIEEPLECHASE FINALS M30-59 3000m; M60+ 2000m	W40-44 Nancy Oshier NV 4-57 25 W30-34	OCOm -			
Jack Petty 2:16.22 W75-79 Judy Greer FL 5:11.82 Susan Corr NJ 20:31.57 Ellis Lick 211 GA 14.58 M40-44	Jack Petty 2:16.22 Ed Shattuck 2:22.45	11 GA 14.58 M40-44	Judy Greer FL 5:11.82 Susan Corr NJ 20:31.57				
Jack Karbens 2:26.74 Doug Brown 2:43.02 Beverly Baum IN 5:25.76 Bounte Theall F1 5:45.37 Bounte Theall F1 5:45.37 Bounte Theall F1 5:45.37	Jack Karbens 2:26.74	Steve McWilliamsGA 11:27.	Beverly Baum IN 5:25.76 W35-39	11:27.23			
		The state of the s	Georgette Green TX 17:26.00				

September, 1	700
Continued from pr	evious page
And the State of t	STREET,
Kevin Smith Ruben Colon	NY 11:47.37 PR 12:02.37
M45-49	
Joe Burgasser	VA 10:29.00 FL 12:14.74
John Shaw	
Bernie Finch	WY 12:47.80 FL 13:17.85
Ron Hill	22 13.17.03
M50-54 Dan Slocamb	TX 11:17.50
John Cosgrove	CA 11:36.35
Tom Butterfield Frank Haviland	CT 11:54.62 NJ 13:01.77
M55-59	Marian Salah
Robert Culling	CA 12:04.05 CA 13:40.84
Jerry Withers M60-64	CA 13:40.04
Avery Bryant Walt Atcheson	CA 8:34.16
Walt Atcheson Dick Packard	CA 8:59.34 MA 9:11.54
M65-69	
Bill Granby	FL 9:55.71
Tim Dyas Richard Cavioch	NJ 10:08.37
Frank Bowles	CO 11:15.10
M70-74	OD 9.39 17
Dan Bulkley** M75-79	125
Charles Espy	FL 12:23.80
4v100m PET 1V	144
4x100m RELAY M30-Hurrican Spo	orts Clu42.12
LA Patriots	42.68
Mid America Atlanta TC	Masters44.27 44.51
Badgerland :	Striders45.96
Carolina Mas	sters TC46.10
Jacksonville Gray Hares	TC 46.74 47.19
M40 Dallas Maste	ers 45.43
West Valley	TC 45.44
Atlanta TC Over The Hi	45.74 11 TC 46.64
M50 AZ Masters	50.00
West Valley	50.20
M60 Dallas T&F (LA-Valley T	53.00
Bi rmi ngham	TC 57-10
M70 West Florida	
W Atlanta TC	55.00
4x400m RELAY M30 Greater Rock	nester3:21.58
Hurricane S	ports 3:22.64
Anderson TC	3:30.41 3:30.94
LA Patriots M40 West Valley	3:32.31
Dallas Maste	- 3.33 FA
OL	
	sters3:36.42
Atlanta TC M50 Arizona Mast	3:46.57 ers 4:00.50
Atlanta TC M50 Arizona Mast M60 LA-Valley TC	3:46.57 ers 4:00.50 4:31.84
Atlanta TC M50 Arizona Mast M60 LA-Valley TC So Calif Str NY Masters	3:46.57 ers 4:00.50 4:31.84 riders4:33.47 4:35.00
Atlanta TC M50 Arizona Mast M60 LA-Valley TC So Calif Str NY Masters M70 West Florida	sters3:36.42 3:46.57 ers 4:00.50 4:31.84 riders4:33.47 4:35.00 6:34.69
Atlanta TC M50 Arizona Mast M60 LA-Valley TC So Calif Str NY Masters	sters3:36.42 3:46.57 ers 4:00.50 4:31.84 riders4:33.47 4:35.00 6:34.69
Atlanta TC M50 Arizona Mast M60 LA-Valley TC So Calif Str NY Masters M70 West Floride W30 Track Shack W40 Track Shack 4x800m RELAY	sters3:36.42 3:46.57 ers 4:00.50 4:31.84 riders4:33.47 4:35.00 6:34.69 4:41.49 4:53.97
Atlanta TC M50 Arizona Mast M60 LA-Valley TC So Calif Stu NY Masters M70 West Florida W30 Track Shack W40 Track Shack 4x800m RELAY M30 East Cobb S	sters3:36.42 3:46.57 ers 4:00.50 4:31.84 riders4:33.47 4:35.00 6:34.69 4:41.49 4:53.97
Atlanta TC M50 Arizona Mast M60 LA-Valley TC So Calif Str NY Masters M70 West Florida W30 Track Shack W40 Track Shack 4x800m RELAY M30 East Cobb S Carolina Ma	sters3:36.42 3:46.52 ers 4:00.50 4:31.84 riders4:33.47 4:35.00 4:41.49 4:53.97 trid 8:16.14 sters 8:39.55
Atlanta TC M50 Arizona Mast M60 LA-Valley TC So Calif Str NY Masters M70 West Florida W30 Track Shack W40 Track Shack 4x800m RELAY M30 East Cobb S Carolina Ma Denver TC Florida TC	sters3:36.42 3:46.57 ers 4:00.50 4:31.84 riders4:33.47 4:35.00 6:34.69 4:41.49 4:53.97 trid 8:16.14 sters 8:39.55 8:54.10 9:14.86
Atlanta TC M50 Arizona Mast M60 LA-Valley TC So Calif Str NY Masters M70 West Florida W30 Track Shack W40 Track Shack 4x800m RELAY M30 East Cobb S Carolina Man Denver TC Florida TC Track Shack	sters3:36.42 3:46.57 ers 4:00.50 : 4:31.84 riders4:33.47 4:35.00 1 6:34.69 4:41.49 4:53.97 trid 8:16.14 sters 8:39.55 8:54.10 9:14.86 10:42.40 11:29.20
Atlanta TC M50 Arizona Mast M60 LA-Valley TC So Calif Str NY Masters M70 West Florida W30 Track Shack W40 Track Shack 4x800m RELAY M30 East Cobb S Carolina Man Denver TC Florida TC Track Shack W40 Track Shack W40 Track Shack M50 So Calif Str	sters3:36.42 3:46.57 ers 4:00.50 4:31.84 4:35.00 6:34.69 4:41.49 4:53.97 trid 8:16.14 sters 8:39.55 8:54.10 9:14.86 10:42.40 11:29.20 rid 10:09.95
Atlanta TC M50 Arizona Mast M60 La-Valley TC So Calif Str NY Masters M70 West Florids W30 Track Shack W40 Track Shack 4x800m RELAY M30 East Cobb S Carolina Mar Denver TC Florida TC Track Shack W40 Track Shack W40 Track Shack W50 So Calif Str Carolina Mar	sters3:36.42 3:46.57 ers 4:00.50 4:31.84 riders4:33.47 4:35.00 4:41.49 4:53.97 trid 8:16.14 sters 8:39.55 8:54.10 9:14.86 10:42.40 11:29.20 rid 10:09.95 sters1:00.96
Atlanta TC M50 Arizona Mast M60 LA-Valley TC So Calif Str NY Masters M70 West Florida W30 Track Shack W40 Track Shack W4800m RELAY M30 East Cobb S Carolina Man Denver TC Florida TC Track Shack W40 Track Shack W40 Track Shack M50 So Calif Str Carolina Man M60 Birmingham So Calif Str	sters3:36.42 a:46.57 ers 4:00.50 4:31.84 ciders4:33.47 4:35.00 4:41.49 4:53.97 trid 8:16.14 sters 8:39.55 8:54.10 9:14.86 10:42.40 11:29.20 rid 10:09.95 sters11:00.96 rid 10:52.54 rid 11:05.79
Atlanta TC M50 Arizona Mast M60 LA-Valley TC So Calif Str NY Masters M70 West Florida W30 Track Shack W40 Track Shack 4x800m RELAY M30 East Cobb S Carolina Man Denver TC Florida TC Track Shack W40 Track Shack W40 Track Shack M50 So Calif Str	sters3:36.42 a:46.57 ers 4:00.50 4:31.84 ciders4:33.47 4:35.00 4:41.49 4:53.97 trid 8:16.14 sters 8:39.55 8:54.10 9:14.86 10:42.40 11:29.20 rid 10:09.95 sters11:00.96 rid 10:52.54 rid 11:05.79
Atlanta TC M50 Arizona Mast M60 LA-Valley TC So Calif Str NY Masters M70 West Florida W30 Track Shack W40 Track Shack 4x800m RELAY M30 East Cobb S Carolina Man Denver TC Florida TC Track Shack W40 Track Shack W40 Track Shack W40 Track Shack W40 Track Shack W50 So Calif Str Carolina Man M60 Birmingham M50 So Calif Str Carolina Man M60 Birmingham M70 West Fla Y 1	sters3:36.42 a:46.57 ers 4:00.50 4:31.84 ciders4:33.47 4:35.00 4:41.49 4:53.97 trid 8:16.14 sters 8:39.55 8:54.10 9:14.86 10:42.40 11:29.20 rid 10:09.95 sters11:00.96 rid 10:52.54 rid 11:05.79
Atlanta TC M50 Arizona Mast M60 La-Valley TC So Calif Str NY Masters M70 West Floride W30 Track Shack W40 Track Shack 4x800m RELAY M30 East Cobb S Carolina Mar Denver TC Florida TC Track Shack W40 Track Shack W40 Track Shack W50 So Calif Str Carolina Mar M60 Birmingham So Calif Str M70 West Fla Y I	sters3:36.42 a:46.57 ers 4:00.50 4:31.84 riders4:33.47 4:35.00 6:34.69 4:41.49 4:53.97 trid 8:16.14 sters 8:39.55 8:54.10 9:14.86 10:42.40 11:29.20 rid 10:09.95 sters11:00.96 to 10:52.54 rid 11:05.79 churs16:04.42
Atlanta TC M50 Arizona Mast M60 LA-Valley TC So Calif Str NY Masters M70 West Floride W30 Track Shack W40 Track Shack W400m RELAY M30 East Cobb S Carolina Ma Denver TC Florida TC Track Shack W40 Track Shack W40 Track Shack W40 Track Shack M50 So Calif Str Carolina Ma M60 Birmingham So Calif Str M70 West Fla Y I HIGH JUMP M30-34 Greg Haynie	sters3:36.42 a:46.57 ers 4:00.50 4:31.84 riders4:33.47 4:35.00 6:34.69 4:41.49 4:53.97 trid 8:16.14 sters 8:39.55 8:54.10 9:14.86 10:42.40 11:29.20 rid 10:09.95 sters11:00.96 to 10:52.54 rid 11:05.79 churs16:04.42
Atlanta TC M50 Arizona Mast M60 La-Valley TC So Calif Str NY Masters M70 West Floride W30 Track Shack W40 Track Shack W40 Track Shack Garolina Man Denver TC Florida TC Track Shack W40 Track Shack W40 Track Shack W50 So Calif Str Carolina Man M60 Birmingham So Calif Str M70 West Fla Y 1 HIGH JUMP M30-34 Greg Haynie Ed Fern	sters3:36.42 a:46.57 ers 4:00.50 4:31.84 riders4:33.47 4:35.00 6:34.69 4:41.49 4:53.97 trid 8:16.14 sters 8:39.55 8:54.10 9:14.86 10:42.40 11:29.20 rid 10:09.95 sters11:00.96 to 10:52.54 rid 11:05.79 churs16:04.42
Atlanta TC M50 Arizona Mast M60 La-Valley TC So Calif Str NY Masters M70 West Florida W30 Track Shack W40 Track Shack W400m RELAY M30 East Cobb S Carolina Man Denver TC Florida TC Track Shack W40 Track Shack W40 Track Shack W40 Track Shack M50 So Calif Str Carolina Man M60 Birmingham So Calif Str M70 West Fla Y I M1GH JUMP M30-34 Greg Haynie Ed Fern Mel Embree Eruce McBarnet	sters3:36.42 3:46.57 ers 4:00.50 4:31.84 riders4:33.47 4:35.00 6:34.69 4:41.49 4:53.97 trid 8:16.14 sters 8:39.55 8:54.10 9:14.86 10:42.40 11:29.20 rid 10:09.95 sters11:00.96 rd 10:52.54 rd 11:05.79 currs16:04.42
Atlanta TC M50 Arizona Mast M60 La-Valley TC So Calif Str NY Masters M70 West Florida W30 Track Shack W40 Track Shack W40 Track Shack Carolina Man Denver TC Florida TC Track Shack W40 Track Shack W40 Track Shack W50 So Calif Str Carolina Man M60 Birmingham So Calif Str Carolina Man M60 Birmingham Greg Haynie Ed Fern Mel Embree Eruce McBarnet Allen Pendleto	sters3:36.42 3:46.57 ers 4:00.50 4:31.84 riders4:33.47 4:35.00 6:34.69 4:41.49 4:53.97 trid 8:16.14 sters 8:39.55 8:54.10 9:14.86 10:42.40 11:29.20 rid 10:09.95 sters11:00.96 rd 10:52.54 rd 11:05.79 currs16:04.42
Atlanta TC M50 Arizona Mast M60 La-Valley TC So Calif Str NY Masters M70 West Floride W30 Track Shack W40 Track Shack W50 So Calif Str Track Shack W10 Track S	sters3:36.42 a:46.57 ars 4:00.50 4:31.84 ciders4:33.47 4:35.00 6:34.69 4:41.49 4:53.97 trid 8:16.14 sters 8:39.55 8:54.10 9:14.86 10:42.40 11:29.20 cid 10:09.95 sters11:00.96 CC 10:52.54 cid 11:05.79 current6:04.42 CO 6-11½ NJ 6-7½ CA 6-5½ teMD 6-5½ teMD 6-5½ teMD 6-5½ teMD 6-5½ teMD 6-5½ teMD 6-5½
Atlanta TC M50 Arizona Mast M60 La-Valley TC So Calif Str NY Masters M70 West Floride W30 Track Shack W40 Track Shack W40 Track Shack W40 Track Shack W40 Track Shack W50 So Calif Str Carolina Mar Denver TC Florida TC Track Shack W50 So Calif Str Carolina Mar M60 Birmingham So Calif Str M70 West Fla Y I HIGH JUMP M30-34 Greg Haynie Ed Fern Mel Embree Eruce McBarnet Allen Pendleto M35-39 Eric Howard Walden Curry	sters3:36.42 a:46.57 ers 4:00.50 4:31.84 riders4:33.47 4:35.00 6:34.69 4:41.49 4:53.97 trid 8:16.14 sters 8:39.55 8:54.10 9:14.86 10:42.40 11:29.20 rid 10:99.95 sters11:00.96 TC 10:52.54 rid 11:05.79 bmrs16:04.42 CO 6-11½ NJ 6-7½ CA 6-5½ teMD 6-6½ teMD 6-
Atlanta TC M50 Arizona Mast M60 La-Valley TC So Calif Str NY Masters M70 West Floride W30 Track Shack W40 Track Shack W40 Track Shack W40 Track Shack W40 Track Shack W50 So Calif Str Track Shack W50 So Calif Str M70 West Fla Y I W50 So Calif Str M70 West Fla Y I W60 Birmingham So Calif Str M70 West Fla Y I W61 JUMP M30-34 Greg Haynie Ed Ferm M61 Embree Eruce McBarmet Allen Pendleto M35-39 Eric Howard Walden Curry Dan Weckstein	sters3:36.42 a:46.57 ars 4:00.50 4:31.84 riders4:33.47 4:35.00 6:34.69 4:41.49 4:53.97 trid 8:16.14 sters 8:39.55 8:54.10 9:14.86 10:42.40 11:29.20 rid 10:09.95 sters11:00.96 RC 10:52.54 rid 11:05.79 Rumrs16:04.42 CO 6-11½ NJ 6-7½ CA 6-5½ teMD 6-5½ teMD 6-5½ n PA 5-10 MD 6-2 LA 6-2 VA 5-10
Atlanta TC M50 Arizona Mast M60 La-Valley TC So Calif Str NY Masters M70 West Floride W30 Track Shack W40 Track Shack W40 Track Shack W40 Track Shack U50 Sc Carolina Mar Denver TC Florida TC Track Shack W40 Track Shack W50 So Calif Str Carolina Mar So Calif Str Carolina Mar M50 Birmingham So Calif Str M70 West Fla Y 1 HIGH JUMP M30-34 Greg Haynie Ed Fern Mel Embree Eruce McBarnet Allen Pendleto M35-39 Eric Howard Walden Curry Dan Weckstein Paul Katauskas	sters3:36.42 3:46.57 a:3:46.57 a:3:46.57 a:31.84 ciders4:33.47 4:35.00 a:3:46.99 4:41.49 4:53.97 trid 8:16.14 sters 8:39.55 8:54.10 9:14.86 10:42.40 11:29.20 cid 10:09.95 trid 10:09.95 trid 10:52.54 cid 11:05.79 currs16:04.42 CO 6-11½ NJ 6-7½ CA 6-5½ tewD 6-5½ n PA 5-10 MD 6-2 LA 6-2 VA 5-10 FL 5-8
Atlanta TC M50 Arizona Mast M60 La-Valley TC So Calif Str NY Masters M70 West Floride W30 Track Shack W40 Track Shack W40 Track Shack W40 Track Shack TC Florida TC Florida TC Track Shack W40 Track Shack W40 Track Shack W50 So Calif Str Carolina Mar M60 Birmingham So Calif Str M70 West Fla Yi HIGH JUMP M30-34 Greg Haynie Ed Fern Mel Embree Eruce McBarnet Allen Pendleto M35-39 Eric Howard Walden Curry Dan Weckstein Paul Katauskas Dick Christoph Richard Watsor	sters3:36.42 a:46.57 ars 4:00.50 a:31.84 riders4:33.47 a:435.00 a:34.69 a:41.49 a:53.97 rrid 8:16.14 sters 8:39.55 a:54.10 g:14.86 10:42.40 11:29.20 rid 10:09.95 sters11:00.96 rc 10:52.54 rid 11:05.79 rmrs16:04.42 CO 6-11½ NJ 6-7½ CA 6-5½ re PA 5-10 MD 6-2 LA 6-2 VA 5-10 FL 5-8 OH 5-8
Atlanta TC M50 Arizona Mast M60 La-Valley TC So Calif Str NY Masters M70 West Floride W30 Track Shack W40 Track Shack W40 Track Shack W40 Track Shack W40 Track Shack W50 So Calif Str Track Shack W50 So Calif Str M70 West Fla Y I W50 So Calif Str M70 West Fla Y I W61 JUMP W30-34 Greg Haynie Ed Ferm M61 Embree Eruce McBarmet Allen Pendleto M35-39 Eric Howard Walden Curry Dan Weckstein Paul Katauskas Dick Christoph Richard Watsor M40-44	sters3:36.42 3:46.57 ars 4:00.50 4:31.84 riders4:33.47 4:35.00 6:34.69 4:41.49 4:53.97 trid 8:16.14 sters 8:39.55 8:54.10 9:14.86 10:42.40 11:29.20 rid 10:09.95 sters11:00.96 TC 10:52.54 rid 11:05.79 Rumrs16:04.42 CO 6-11½ NJ 6-7½ CA 6-5½ teMD 6-5½ teMD 6-5½ n PA 5-10 MD 6-2 VA 5-10 FL 5-8 OH 5-8 TN 5-4
Atlanta TC M50 Arizona Mast M60 La-Valley TC So Calif Str NY Masters M70 West Floride W30 Track Shack W40 Track Shack W40 Track Shack W40 Track Shack TC Florida TC Florida TC Track Shack W40 Track Shack W40 Track Shack W50 So Calif Str Carolina Mar M60 Birmingham So Calif Str M70 West Fla Yi HIGH JUMP M30-34 Greg Haynie Ed Fern Mel Embree Eruce McBarnet Allen Pendleto M35-39 Eric Howard Walden Curry Dan Weckstein Paul Katauskas Dick Christoph Richard Watsor	sters3:36.42 a:46.57 ars 4:00.50 4:31.84 riders4:33.47 4:35.00 6:34.69 4:41.49 4:53.97 trid 8:16.14 sters 8:39.55 8:54.10 9:14.86 10:42.40 11:29.20 rid 10:09.95 sters11:00.96 TC 10:52.54 rid 11:05.79 bmrs16:04.42 CO 6-11½ NJ 6-7½ CA 6-5½ teMD 6-5½ n PA 5-10 MD 6-2 LA 6-2 VA 5-10 FL 5-8 OH 5-8 IN 5-4 CA 6-1½ GA 5-10
Atlanta TC M50 Arizona Mast M60 La-Valley TC So Calif Str NY Masters M70 West Floride W30 Track Shack W40 Track Shack W40 Track Shack W40 Track Shack W40 Track Shack W50 So Carolina Man Deriver TC Florida TC Track Shack W50 So Calif Str Carolina Man M60 Birmingham So Calif Str M70 West Fla Y I W50 Shack W10 Track Sha	sters3:36.42 3:46.57 ers 4:00.50 4:31.84 ciders4:33.47 4:35.00 6:34.69 4:41.49 4:53.97 trid 8:16.14 sters 8:39.55 8:54.10 9:14.86 10:42.40 11:29.20 cid 10:09.95 sters11:00.96 IC 10:52.54 cid 11:05.79 Rumrs16:04.42 CO 6-11½ NJ 6-7½ CA 6-5½ teMD
Atlanta TC M50 Arizona Mast M60 La-Valley TC So Calif Str NY Masters M70 West Floride W30 Track Shack W40 Track Shack W40 Track Shack W40 Track Shack W40 Track Shack W50 So Calif Str Carolina Man Denver TC Florida TC Track Shack W50 So Calif Str Carolina Man M50 Birmingham So Calif Str M70 West Fla Y I W50 West Fla Y I W60	sters3:36.42 3:46.57 ers 4:00.50 4:31.84 ciders4:33.47 4:35.00 6:34.69 4:41.49 4:53.97 trid 8:16.14 sters 8:39.55 8:54.10 9:14.86 10:42.40 11:29.20 cid 10:09.95 sters11:00.96 IC 10:52.54 cid 11:05.79 Rumrs16:04.42 CO 6-11½ NJ 6-7½ CA 6-5½ teMD
Atlanta TC M50 Arizona Mast M60 La-Valley TC So Calif Str NY Masters M70 West Floride W30 Track Shack W40 Track Shack W40 Track Shack W40 Track Shack W40 Track Shack W50 So Calif Str Carolina Man Denver TC Florida TC Track Shack W50 So Calif Str Carolina Man M60 Birmingham So Calif Str M70 West Fla Y 1 HIGH JUMP M30-34 Greg Haynie Ed Fern Mel Embree Eruce McBarnet Allen Pendletc M35-39 Eric Howard Walden Curry Dan Weckstein Paul Katauskas Dick Christoph Richard Watsor M40-44 Charlie Rader Jim Sauers Jim Johnson Johnie Meisner Joe Johnston Bob Neutzling	sters3:36.42 3:46.57 ers 4:00.50 4:31.84 riders4:33.47 4:35.00 4:41.49 4:53.97 trid 8:16.14 sters 8:39.55 8:54.10 9:14.86 10:42.40 11:29.20 rid 10:09.95 sters11:00.96 TC 10:52.54 rid 11:05.79 cA 6-5½ teMD
Atlanta TC M50 Arizona Mast M60 La-Valley TC So Calif Str NY Masters M70 West Floride W30 Track Shack W40 Track Shack W40 Track Shack W40 Track Shack W40 Track Shack W50 So Calif Str Track Shack W50 So Calif Str M70 West Fla Y I W50 Shack W50 So Calif Str M70 West Fla Y I W50 Shack W50 So Calif Str M70 West Fla Y I W50 Shack W50 So Calif Str M70 West Fla Y I W50 Shack W50 So Calif Str M70 West Fla Y I W50 Shack W50 So Calif Str M70 West Fla Y I W50 Shack W50 So Calif Str M70 West Fla Y I W50 Shack W50 So Calif Str M70 West Fla Y I W50 Shack W60 Shack W50 Shack W50 So Calif Str M70 West Fla Y I W50 Shack W60 S	sters3:36.42 3:46.57 ers 4:00.50 4:31.84 ciders4:33.47 4:35.00 6:34.69 4:41.49 4:53.97 trid 8:16.14 sters 8:39.55 8:54.10 9:14.86 10:42.40 11:29.20 cid 10:09.95 sters11:00.96 TC 10:52.54 cid 11:05.79 Rumrs16:04.42 CO 6-11 NJ 6-7 CA 6-5 TeMD 6-2 LA 6-2 VA 5-10 FL 5-8 CH 5-8
Atlanta TC M50 Arizona Mast M60 La-Valley TC So Calif Str NY Masters M70 West Floride W30 Track Shack W40 Track Shack W50 So Calif Str Carolina Mar Denver TC Florida TC Track Shack W50 So Calif Str Carolina Mar M50 Birmingham So Calif Str M70 West Fla Y 1 W50 West Fla Y 1 W61 JUMP W30-34 Greg Haynie Ed Fern Mel Embree Eruce McBarnet Allen Pendleto M35-39 Eric Howard Walden Curry Dan Weckstein Paul Katauskas Dick Christoph Richard Watsor M40-44 Charlie Rader Jim Sauers Jim Johnson Johnie Meisner Joe Johnston Bob Neutzling M45-49 Ken winters	sters3:36.42 a:46.57 ars 4:00.50 4:31.84 riders4:33.47 4:35.00 6:34.69 4:41.49 4:53.97 trid 8:16.14 sters 8:39.55 8:54.10 9:14.86 10:42.40 11:29.20 rid 10:09.95 sters11:00.96 TC 10:52.54 rid 11:05.79 amus 16:04.42 CO 6-11½ NJ 6-7½ CA 6-5½ teMD 6-5½ n PA 5-10 MD 6-2 LA 6-2 VA 5-10 FL 5-8 OH 5-8 TN 5-4 CA 6-1½ GA 5-10 OK 5-10 IL 5-8 FL 5-6 FL 5-2 KS 5-5 3/4 OH 5-5 3/4
Atlanta TC M50 Arizona Mast M60 La-Valley TC So Calif Str NY Masters M70 West Floride W30 Track Shack W40 Track Shack W40 Track Shack W40 Track Shack W40 Track Shack W50 So Calif Str Track Shack W50 So Calif Str M70 West Fla Y I W50 Shack W50 So Calif Str M70 West Fla Y I W50 Shack W50 So Calif Str M70 West Fla Y I W50 Shack W50 So Calif Str M70 West Fla Y I W50 Shack W50 So Calif Str M70 West Fla Y I W50 Shack W50 So Calif Str M70 West Fla Y I W50 Shack W50 So Calif Str M70 West Fla Y I W50 Shack W50 So Calif Str M70 West Fla Y I W50 Shack W60 Shack W50 Shack W50 Shack W60 Shack	sters3:36.42 3:46.57 ars 4:00.50 4:31.84 ciders4:33.47 4:35.00 6:34.69 4:41.49 4:53.97 trid 8:16.14 sters 8:39.55 8:54.10 9:14.86 10:42.40 11:29.20 cid 10:09.95 sters11:00.96 TC 10:52.54 cid 11:05.79 20mrs16:04.42 CO 6-11 NJ 6-7 CA 6-5 CD 6-5 CD 7 CD 6-1 CD 6
Atlanta TC M50 Arizona Mast M60 La-Valley TC So Calif Str NY Masters M70 West Floride W30 Track Shack W40 Track Shack W50 So Calif Str Carolina Mar Denver TC Florida TC Track Shack W50 So Calif Str Carolina Mar M50 Birmingham So Calif Str M70 West Fla Y 1 W50 West Fla Y 1 W61 JUMP W30-34 Greg Haynie Ed Fern Mel Embree Eruce McBarnet Allen Pendleto M35-39 Eric Howard Walden Curry Dan Weckstein Paul Katauskas Dick Christoph Richard Watsor M40-44 Charlie Rader Jim Sauers Jim Johnson Johnie Meisner Joe Johnston Bob Neutzling M45-49 Ken winters Paul Dorsey Emil Paulik Don Dvorak	sters3:36.42 3:46.57 ers 4:00.50 4:31.84 riders4:33.84 4:35.00 6:34.69 4:41.49 4:53.97 trid 8:16.14 sters 8:39.55 8:54.10 9:14.86 10:42.40 11:29.20 rid 10:09.95 sters11:00.96 rid 11:05.79 rurs16:04.42 CO 6-11½ NJ 6-7½ CA 6-5½ teMD 6-5½ the PA 5-10 MD 6-2 LA 6-2 VA 5-10 FL 5-8 GN 5-10 FL 5-8 FL 5-6 FL 5-2 KS 5-5 3/4 MS 5-3 3/4 CA 5-1 3/4
Atlanta TC M50 Arizona Mast M60 La-Valley TC So Calif Str NY Masters M70 West Floride W30 Track Shack W40 Track Shack W50 So Calif Str Carolina Mar M50 So Calif Str Carolina Mar M50 So Calif Str Carolina Mar M50 Birmingham So Calif Str M70 West Fla Y 1 HIGH JUMP M30-34 Greg Haynie Ed Fern Mel Embree Eruce McBarnet Allen Pendleto M35-39 Eric Howard Walden Curry Dan Weckstein Paul Katauskas Dick Christoph Richard Watsor M40-44 Charlie Rader Jim Sauers Jim Johnson Johnie Meisner Joe Johnston Bob Neutzling M45-49 Ken winters Paul Dorsey Emil Paulik Don Dvorak Henry Hopkins	sters3:36.42 3:46.57 ars 4:00.50 4:31.84 ciders4:33.47 4:35.00 6:34.69 4:41.49 4:53.97 trid 8:16.14 sters 8:39.55 8:54.10 9:14.86 10:42.40 11:29.20 cid 10:09.95 sters11:00.96 TC 10:52.54 cid 11:05.79 20mrs16:04.42 CO 6-11 NJ 6-7 CA 6-5 CD 6-5 CD 7 CD 6-1 CD 6
Atlanta TC M50 Arizona Mast M60 La-Valley TC So Calif Str NY Masters M70 West Floride W30 Track Shack W40 Track Shack W50 So Calif Str Carolina Mar Denver TC Florida TC Track Shack W50 So Calif Str Carolina Mar M50 Birmingham So Calif Str M70 West Fla Y 1 W50 West Fla Y 1 W61 JUMP W30-34 Greg Haynie Ed Fern Mel Embree Eruce McBarnet Allen Pendleto M35-39 Eric Howard Walden Curry Dan Weckstein Paul Katauskas Dick Christoph Richard Watsor M40-44 Charlie Rader Jim Sauers Jim Johnson Johnie Meisner Joe Johnston Bob Neutzling M45-49 Ken winters Paul Dorsey Emil Paulik Don Dvorak	sters3:36.42 a:46.57 ars 4:00.50 4:31.84 cider4:33.47 a:634.69 4:41.49 4:53.97 trid 8:16.14 sters 8:39.55 8:54.10 9:14.86 10:42.40 11:29.20 cid 10:09.95 sters11:00.96 TC 10:52.54 cid 11:05.79 amrs16:04.42 CO 6-11 NJ 6-7 CA 6-5 ceMD 6-5
Atlanta TC M50 Arizona Mast M60 La-Valley TC So Calif Str NY Masters M70 West Floride W30 Track Shack W40 Track Shack W40 Track Shack W40 Track Shack W40 Track Shack W50 So Calif Str Carolina Man Denver TC Florida TC Track Shack W50 So Calif Str Carolina Man M50 Birmingham So Calif Str M70 West Fla Y I W50 West Fla Y I W60	sters3:36.42 a:46.57 a:4:30.50 a:31.84 a:iders4:33.46 a:31.84 a:iders4:33.97 a:4:35.00 a:34.69 a:41.49 a:53.97 a:4:35.97 a:4:35.97 a:4:35.97 a:4:35.97 a:4:35.97 a:4:35.97 a:4:36.10 a:10:99.95 a:10:42.40 a:1:29.20 a:10:52.54 a:10:52
Atlanta TC M50 Arizona Mast M60 La-Valley TC So Calif Str NY Masters M70 West Floride W30 Track Shack W40 Track Shack W40 Track Shack W40 Track Shack W40 Track Shack W50 So Calif Str Carolina Mar Denver TC Florida TC Track Shack W50 So Calif Str Carolina Mar M50 Birmingham So Calif Str M70 West Fla Y I M10	sters3:36.42 a:46.57 ars 4:00.50 4:31.84 riders4:33.47 4:35.00 6:34.69 4:41.49 4:53.97 trid 8:16.14 sters 8:39.55 8:54.10 9:14.86 10:42.40 11:29.20 rid 10:99.95 sters11:00.96 TC 10:52.54 rid 11:05.79 bmrs16:04.42 CO 6-11½ NJ 6-7½ CA 6-5½ The PA 5-10 MD 6-2 LA 6-2 VA 5-10 FL 5-8 TN 5-4 CA 6-1½ GA 5-10 OK 5-10 FL 5-8 TN 5-4 CA 6-1½ CA 5-1 3/4 UN 4-9 3/4 CA 5-7 3/4 UN 4-9 3/4 CA 5-7 3/4 UN 5-1 3/4
Atlanta TC M50 Arizona Mast M60 La-Valley TC So Calif Str NY Masters M70 West Floride W30 Track Shack W40 Track Shack W40 Track Shack W40 Track Shack W40 Track Shack W50 So Carolina Man Denver TC Florida TC Track Shack W50 So Calif Str M70 West Fla Y I W50 So Calif Str M70 West Fla Y I W60 Birmingham So Calif Str M70 West Fla Y I W61 JUMP W30-34 Greg Haynie Ed Ferm M61 Embree Eruce McBarnet Allen Pendleto M35-39 Eric Howard Walden Curry Dan Weckstein Paul Katauskas Dick Christoph Richard Watson M40-44 Charlie Rader Jim Sauers Jim Johnson Johnie Meisner Joe Johnston Bob Neutzling M45-49 Ken Winters Paul Dorsey Emil Paulik Don Dvorak Henry Hopkins John Beving M50-54 Milton Newton Tom Langenfeld John Head Harold Creson	sters3:36.42 3:46.57 ers 4:00.50 4:31.84 4:31.84 4:35.00 6:34.69 4:41.49 4:53.97 trid 8:16.14 sters 8:39.55 8:54.10 9:14.86 10:42.40 11:29.20 rid 10:09.95 sters11:00.96 rid 11:05.79 Rururs16:04.42 CO 6-11½ NJ 6-7½ CA 6-5½ teMD 6-5½ teM
Atlanta TC M50 Arizona Mast M60 La-Valley TC So Calif Str NY Masters M70 West Floride W30 Track Shack W40 Track Shack W40 Track Shack W40 Track Shack W40 Track Shack W50 So Calif Str Carolina Mar Denver TC Florida TC Track Shack W50 So Calif Str Carolina Mar M60 Birmingham So Calif Str M70 West Fla Y I W50 So Track Shack W50 So Calif Str M70 West Fla Y I W50 So Track Shack W50 So Calif Str M70 West Fla Y I W50 So Track Shack W50 So Calif Str M70 West Fla Y I W50 So Calif Str M70 West Fla Y I W61 JUMP W30-34 Greg Haynie Ed Fern Mel Embree Eruce McBarnet Allen Pendleto M35-39 Eric Howard Walden Curry Dan Weckstein Paul Katauskas Dick Christoph Richard Watson M40-44 Charlie Rader Jim Sauers Jim Johnson Johnie Meisner Joe Johnston Bob Neutzling M45-49 Ken Winters Paul Dorsey Emil Paulik Don Dvorak Henry Hopkins John Ewing M50-54 Milton Newton Tom Langenfeld John Head Harold Creson Earl Mege	sters3:36. 42 3:46.57 ars 4:00.50 4:31.84 riders4:33.47 6:34.69 4:41.49 4:53.97 trid 8:16.14 sters 8:39.55 8:54.10 9:14.86 10:42.40 11:29.20 rid 10:09.95 sters11:00.96 TC 10:52.54 rid 11:05.79 can 6-5½ teMD 6-5½ teM
Atlanta TC M50 Arizona Mast M60 La-Valley TC So Calif Str NY Masters M70 West Floride W30 Track Shack W40 Track Shack W40 Track Shack W40 Track Shack W40 Track Shack W50 So Calif Str Carolina Man Denver TC Florida TC Track Shack W50 So Calif Str Carolina Man M50 Birmingham So Calif Str M70 West Fla Y I W50 West Fla Y I W60	sters3:36.42 3:46.57 ers 4:00.50 4:31.84 4:30.05 4:31.84 4:35.00 6:34.69 4:41.49 4:53.97 trid 8:16.14 sters 8:39.55 8:54.10 9:14.86 10:42.40 11:29.20 rid 10:09.95 sters11:00.96 rd 10:52.54 rd 10:52.
Atlanta TC M50 Arizona Mast M60 La-Valley TC So Calif Str NY Masters M70 West Floride W30 Track Shack W40 Track Shack W40 Track Shack W40 Track Shack W40 Track Shack W50 So Calif Str Carolina Mar Denver TC Florida TC Track Shack W50 So Calif Str Carolina Mar M50 Birmingham So Calif Str M70 West Fla Y I M10	sters3:36.42 a:46.57 ars 4:00.50 4:31.84 ciders4:33.47 4:35.00 6:34.69 4:41.49 4:53.97 trid 8:16.14 sters 8:39.55 8:54.10 9:14.86 10:42.40 11:29.20 cid 10:09.95 sters11:00.96 TC 10:52.54 CC 6-11 NU 6-7 CC 6-5 CC 10:52.54 CC 6-1 CC 7 CC 6-1 CC 7 CC 6-1 CC 7 CC
Atlanta TC M50 Arizona Mast M60 La-Valley TC So Calif Str NY Masters M70 West Floride W30 Track Shack W40 Track Shack W40 Track Shack W40 Track Shack W40 Track Shack W50 So Calif Str Carolina Mar Denver TC Florida TC Track Shack W50 So Calif Str Carolina Mar M50 Birmingham So Calif Str M70 West Fla Y I M10-M10-M2 HIGH JUMP M30-34 Greg Haynie Bd Fern Mel Embree Bruce McBarnet Allen Pendletc M35-39 Eric Howard Walden Curry Dan Weckstein Paul Katauskas Dick Christoph Richard Watson M40-44 Charlie Rader Jim Sauers Jim Johnson Johnie Meisner Joe Johnston Bob Neutzling M45-49 Ken winters Paul Dorsey Emil Paulik Don Dvorak Henry Hopkins John Ewing M50-54 Milton Newton Tom Langenfeld John Head Harold Creson Earl Mege M55-59 Dick Richards Phil Mulkey Charles Levert	sters3:36.42 a:46.57 ars 4:00.50 4:31.84 riders4:33.47 4:35.00 6:34.69 4:41.49 4:53.97 trid 8:16.14 sters 8:39.55 8:54.10 9:14.86 10:42.40 11:29.20 rid 10:09.95 sters11:00.96 TC 10:52.54 rid 11:05.79 rumrs16:04.42 CO 6-11½ NJ 6-7½ CA 6-5½ TA 9-7½ CA 6-5½ TA 9-7½ CA 6-5½ TA 9-7½ CA 6-1½ CA 6-
Atlanta TC M50 Arizona Mast M60 La-Valley TC So Calif Str NY Masters M70 West Floride W30 Track Shack W40 Track Shack W40 Track Shack W40 Track Shack W40 Track Shack W50 So Calif Str Carolina Mar Denver TC Florida TC Track Shack W50 So Calif Str Carolina Mar M50 Birmingham So Calif Str M70 West Fla Y I M10	sters3:36.42 a:46.57 ars 4:00.50 a:31.84 ciders4:33.47 a:435.00 a:31.84 ciders4:33.47 a:435.00 a:41.49 a:53.97 rrid 8:16.14 sters 8:39.55 a:54.10 g:14.86 10:42.40 11:29.20 cid 10:09.95 sters11:00.96 CC 10:52.54 cid 11:05.79 cmrs16:04.42 CO 6-11½ NJ 6-7½ CA 6-5½ cheVD 6-5½

M60-64		!
Gillcrist	FL 5-1 3/4	1
Gordon Seifert Harry Guth	AL 5-1 3/4 MO 4-8	
Ed Schuller	FL 4-4	
M65-69	pull design	
Boo Morcom Dave Brown	NH 4-4 CA 4-4	
Frank Bowles		1
R H Caviochi		
A U Ricciardi Jom Gross	NV 4-0 TX 4-0	
M70-74	OF BEFFER	١,
Ham Morningsta		
Jim Vernon M75-79	CA 3-10	
Claude Hills	PA 4- 0	
Gil Gonzalez	PR 3-10	
Dick Lacey M85-89	FL 3- 8	1
Arling Pitcher	IN 3- 4	
W40-44		1
Phil Raschker		T.
Cassandra Clar W45-49	k NY 4-6	1
Cathy Primmer	IN 3-8	7
W50-54		1
Christel Mille Essie Kea	OH 3-10	T.
W60-64		1
Pat Peterson*	NY 3-8	
	A TANK	
DAE MILLE	A PARTY OF THE PAR	h
PULE VAULT M30-34		
Rick Rogers	IN 15-0	<u> </u>
Pete McGinnis	CA 14-0	
Wilson Soohoo Charles Barnard	FL 14-0	
Mike McGinnis	NC 13-6	7
<u>M35</u>		i
Tom Wilson Charles Strode	TX 15- 0 NC 15- 0	1
Rich Christopher	r OH 14- 6	
Jerry Hock	FL 14- 0	N
Don Knott Paul Katauskas	MO 14- 0 FL 13- 0	1
M40-44	ADDITION TO	
Bob Neutzling	FL 13-6	N
M Kilpelainen Charlie Polhamu	MI 13-0	
Bill Busby	NC 12-6	
M45-49	OD 13 6	
Larry Holmes Ed Zuraw	OR 12-6 VA 11-6	M
Henry Hopkins	IN 11-6	
Dave Dreifuerst	FL 8-0	
M50-54 Gary Miller	CA 11-6	1
Henry Davenport	WV 11-0	M
Hector Cisneros Jim Hayslett	TX 10-0	di.
M55-59 Phil Mulkey	C) 12.0	1
Phil Mulkey		
Jerry Donley	GA 12-0 CO 11-6	3
Jerry Donley M60-64	∞ 11-6	м
M60-64 Don Grosh	OR 9-0	М
Don Grosh Hall Wallace	∞ 11-6	M
M60-64 Don Grosh Hall Wallace M65-69 Boo Morcom	OR 9-0 ID 5-0 NH 10-4	2
M60-64 Don Grosh Hall Wallace M65-69 Boo Morcom Dave Brown	OR 9-0 ID 5-0 NH 10-4 CA 9-0	一年十二十二十二十二十二十二十二十二十二十二十二十二十二十二十二十二十二十二十二
M60-64 Don Grosh Hall Wallace M65-69 Boo Morcom Dave Brown Jim Johnson	OR 9-0 ID 5-0 NH 10-4	2
M60-64 Don Grosh Hall Wallace M65-69 Boo Morcom Dave Brown Jim Johnson Les Hintz A U Ricciardi	OR 9-0 ID 5-0 NH 10-4 CA 9-0 CA 8-0	一年十二十二十二十二十二十二十二十二十二十二十二十二十二十二十二十二十二十二十二
M60-64 Don Grosh Hall Wallace M65-69 Boo Morcom Dave Brown Jim Johnson Les Hintz A U Ricciardi M70-74	OR 9-0 ID 5-0 NH 10-4 CA 9-0 CA 8-0 OR 7-6 NV 7-0	一年十二十二十二十二十二十二十二十二十二十二十二十二十二十二十二十二十二十二十二
M60-64 Don Grosh Hall Wallace M65-69 Boo Morcom Dave Brown Jim Johnson Les Hintz A U Ricciardi M70-74 Jim Vernon	CO 11-6 OR 9-0 ID 5-0 NH 10-4 CA 9-0 CA 8-0 OR 7-6 NV 7-0 CA 9-6	The state of the state of
M60-64 Don Grosh Hall Wallace M65-69 Boo Morcom Dave Brown Jim Johnson Les Hintz A U Ricciardi M70-74 Jim Vernon H Morningstar Bill Patterson	CO 11-6 OR 9-0 ID 5-0 NH 10-4 CA 9-0 CA 8-0 OR 7-6 NV 7-0 CA 9-6 MI 7-0	The state of the state of
M60-64 Don Grosh Hall Wallace M65-69 Boo Morcom Dave Brown Jim Johnson Les Hintz A U Ricciardi M70-74 Jim Vernon H Morningstar Bill Patterson M75-79	CO 11-6 OR 9-0 ID 5-0 NH 10-4 CA 9-0 CA 8-0 OR 7-6 NV 7-0 CA 9-6 MI 7-0 NC 7-0	The state of the state of
M60-64 Don Grosh Hall Wallace M65-69 Boo Morcom Dave Brown Jim Johnson Les Hintz A U Ricciardi M70-74 Jim Vernon H Morningstar Bill Patterson	CO 11-6 OR 9-0 ID 5-0 NH 10-4 CA 9-0 CA 8-0 OR 7-6 NV 7-0 CA 9-6 MI 7-0 NC 7-0	The state of the state of
M60-64 Don Grosh Hall Wallace M65-69 Boo Morcom Dave Brown Jim Johnson Les Hintz A U Ricciardi M70-74 Jim Vernon H Morningstar Bill Patterson M75-79 Carol Johnston Claude Hills	CO 11-6 OR 9-0 ID 5-0 NH 10-4 CA 9-0 CA 8-0 OR 7-6 NV 7-0 CA 9-6 MI 7-0 NC 7-0 CA 9-0 PA 6-6	The state of the s
M60-64 Don Grosh Hall Wallace M65-69 Boo Morcom Dave Brown Jim Johnson Les Hintz A U Ricciardi M70-74 Jim Vernon H Morningstar Bill Patterson M75-79 Carol Johnston Claude Hills M85-89 Arling Pitcher	CO 11-6 OR 9-0 ID 5-0 NH 10-4 CA 9-0 CA 8-0 OR 7-6 NV 7-0 CA 9-6 MI 7-0 NC 7-0 CA 9-0 PA 6-6	The state of the state of
M60-64 Don Grosh Hall Wallace M65-69 Boo Morcom Dave Brown Jim Johnson Les Hintz A U Ricciardi M70-74 Jim Vernon H Morningstar Bill Patterson M75-79 Carol Johnston Claude Hills	CO 11-6 OR 9-0 ID 5-0 NH 10-4 CA 9-0 CA 8-0 OR 7-6 NV 7-0 CA 9-6 MI 7-0 NC 7-0 CA 9-0 PA 6-6 IN 5-0	The state of the s
M60-64 Don Grosh Hall Wallace M65-69 Boo Morcom Dave Brown Jim Johnson Les Hintz A U Ricciardi M70-74 Jim Vernon H Morningstar Bill Patterson M75-79 Carol Johnston Claude Hills M85-89 Arling Pitcher W40-44	CO 11-6 OR 9-0 ID 5-0 NH 10-4 CA 9-0 CA 8-0 OR 7-6 NV 7-0 CA 9-6 MI 7-0 NC 7-0 CA 9-0 PA 6-6 IN 5-0	N
M60-64 Don Grosh Hall Wallace M65-69 Boo Morcom Dave Brown Jim Johnson Les Hintz A U Ricciardi M70-74 Jim Vernon H Morningstar Bill Patterson M75-79 Carol Johnston Claude Hills M85-89 Arling Pitcher W40-44 Phil Raschker	CO 11-6 OR 9-0 ID 5-0 NH 10-4 CA 9-0 CA 8-0 OR 7-6 NV 7-0 CA 9-6 MI 7-0 NC 7-0 CA 9-0 PA 6-6 IN 5-0	The state of the s
M60-64 Don Grosh Hall Wallace M65-69 Boo Morcom Dave Brown Jim Johnson Les Hintz A U Ricciardi M70-74 Jim Vernon H Morningstar Bill Patterson M75-79 Carol Johnston Claude Hills M85-89 Arling Pitcher W40-44 Phil Raschker	CO 11-6 OR 9-0 ID 5-0 NH 10-4 CA 9-0 CA 8-0 OR 7-6 NV 7-0 CA 9-6 MI 7-0 NC 7-0 CA 9-0 PA 6-6 IN 5-0 ** GA 8-1	Man A Control of the
M60-64 Don Grosh Hall Wallace M65-69 Boo Morcom Dave Brown Jim Johnson Les Hintz A U Ricciardi M70-74 Jim Vernon H Morningstar Bill Patterson M75-79 Carol Johnston Claude Hills M85-89 Arling Pitcher W40-44 Phil Raschker*	ON 11-6 OR 9-0 ID 5-0 NH 10-4 CA 9-0 CA 8-0 OR 7-6 NV 7-0 CA 9-6 MI 7-0 NC 7-0 CA 9-6 IN 5-0 * GA 8-½	N
M60-64 Don Grosh Hall Wallace M65-69 Boo Morcom Dave Brown Jim Johnson Les Hintz A U Ricciardi M70-74 Jim Vernon H Morningstar Bill Patterson M75-79 Carol Johnston Claude Hills M85-89 Arling Pitcher W40-44 Phil Raschker* ————————————————————————————————————	CO 11-6 OR 9-0 ID 5-0 NH 10-4 CA 9-0 CA 8-0 OR 7-6 NV 7-0 CA 9-6 MI 7-0 NC 7-0 CA 9-6 IN 5-0 * GA 8-½	Man A Control of the
M60-64 Don Grosh Hall Wallace M65-69 Boo Morcom Dave Brown Jim Johnson Les Hintz A U Ricciardi M70-74 Jim Vernon H Morningstar Bill Patterson M75-79 Carol Johnston Claude Hills M65-89 Arling Pitcher W40-44 Phil Raschker LONG JUMP M30-34 Jerry McCorkle Tony Brooks Joe Wilson M35-39	CO 11-6 OR 9-0 ID 5-0 NH 10-4 CA 9-0 CA 8-0 OR 7-6 NV 7-0 CA 9-6 MI 7-0 NC 7-0 CA 9-0 PA 6-6 IN 5-0 * GA 8-½ NC 23-¼ FL 21-10 OH 19-7 3/4	The state of the s
M60-64 Don Grosh Hall Wallace M65-69 Boo Morcom Dave Brown Jim Johnson Les Hintz A U Ricciardi M70-74 Jim Vernon H Morningstar Bill Patterson M75-79 Carol Johnston Claude Hills M85-89 Arling Pitcher W40-44 Phil Raschker* ———————————————————————————————————	CO 11-6 OR 9-0 ID 5-0 NH 10-4 CA 9-0 CA 8-0 OR 7-6 NV 7-0 CA 9-6 MI 7-0 NC 7-0 PA 6-6 IN 5-0 ** GA 8-\frac{1}{2} NC 23-\frac{1}{4} FL 21-10 OH 19-7 3/4 OR 21-2\frac{1}{2}	Manual Control of the
M60-64 Don Grosh Hall Wallace M65-69 Boo Morcom Dave Brown Jim Johnson Les Hintz A U Ricciardi M70-74 Jim Vernon H Morningstar Bill Patterson M75-79 Carol Johnston Claude Hills M85-89 Arling Pitcher W40-44 Phil Raschker* ———————————————————————————————————	CO 11-6 OR 9-0 ID 5-0 NH 10-4 CA 9-0 CA 8-0 OR 7-6 NV 7-0 CA 9-6 MI 7-0 NC 7-0 CA 9-6 IN 5-0 * GA 8-½ NC 23-¼ FL 21-10 OH 19-7 3/4 OR 21-2½ FL 20-9¼	The state of the s
M60-64 Don Grosh Hall Wallace M65-69 Boo Morcom Dave Brown Jim Johnson Les Hintz A U Ricciardi M70-74 Jim Vernon H Morningstar Bill Patterson M75-79 Carol Johnston Claude Hills M85-89 Arling Pitcher W40-44 Phil Raschker* ———————————————————————————————————	CO 11-6 OR 9-0 ID 5-0 NH 10-4 CA 9-0 CA 8-0 OR 7-6 NV 7-0 CA 9-6 MI 7-0 NC 7-0 CA 9-6 IN 5-0 * GA 8-½ ** GA 8-½ OR 21-½ FL 21-10 OH 19-7 3/4 OR 21-½ FL 20-9¼ TX 20-4% CA 20-4%	M
M60-64 Don Grosh Hall Wallace M65-69 Boo Morcom Dave Brown Jim Johnson Les Hintz A U Ricciardi M70-74 Jim Vernon H Morningstar Bill Patterson M75-79 Carol Johnston Claude Hills M85-89 Arling Pitcher W40-44 Phil Raschker* ———————————————————————————————————	CO 11-6 OR 9-0 ID 5-0 NH 10-4 CA 9-0 CA 8-0 OR 7-6 NV 7-0 CA 9-6 MI 7-0 NC 7-0 CA 9-0 PA 6-6 IN 5-0 * GA 8-½ NC 23-¼ FL 21-10 OH 19-7 3/4 OR 21-2½ FL 20-9¼ TX 20-4¼ CA 20-4¼ MI 19-7 3/4	M
M60-64 Don Grosh Hall Wallace M65-69 Boo Morcom Dave Brown Jim Johnson Les Hintz A U Ricciardi M70-74 Jim Vernon H Morningstar Bill Patterson M75-79 Carol Johnston Claude Hills M85-89 Arling Pitcher W40-44 Phil Raschker* ———————————————————————————————————	CO 11-6 OR 9-0 ID 5-0 NH 10-4 CA 9-0 CA 8-0 OR 7-6 NV 7-0 CA 9-6 MI 7-0 NC 7-0 CA 9-0 PA 6-6 IN 5-0 * GA 8-1 * CA 8-1 OR 21-21 FL 21-10 OH 19-7 3/4 OR 21-21 FL 20-91 TX 20-41 CA 20-41 CA 20-41 MI 19-7 3/4 FL 19-3	M
M60-64 Don Grosh Hall Wallace M65-69 Boo Morcom Dave Brown Jim Johnson Les Hintz A U Ricciardi M70-74 Jim Vernon H Morningstar Bill Patterson M75-79 Carol Johnston Claude Hills M85-89 Arling Pitcher W40-44 Phil Raschker* ———————————————————————————————————	CO 11-6 OR 9-0 ID 5-0 NH 10-4 CA 9-0 CA 8-0 OR 7-6 NV 7-0 CA 9-6 MI 7-0 NC 7-0 CA 9-6 IN 5-0 * GA 8-½ ** GA 8-½ ** FL 21-10 OH 19-7 3/4 OR 21-2½ FL 20-9¼ TX 20-4¼ MI 19-7 3/4 FL 19-3 CA 22-1½ ** CA 22-1½	M
M60-64 Don Grosh Hall Wallace M65-69 Boo Morcom Dave Brown Jim Johnson Les Hintz A U Ricciardi M70-74 Jim Vernon H Morningstar Bill Patterson M75-79 Carol Johnston Claude Hills M85-89 Arling Pitcher W40-44 Phil Raschker* ———————————————————————————————————	CO 11-6 OR 9-0 ID 5-0 NH 10-4 CA 9-0 CA 8-0 OR 7-6 NV 7-0 CA 9-6 MI 7-0 NC 7-0 CA 9-0 PA 6-6 IN 5-0 * GA 8-½ NC 23-¼ FL 21-10 OH 19-7 3/4 OR 21-2½ FL 20-9¼ TX 20-4¼ CA 20-4¼ CA 20-4¼ MI 19-7 3/4 FL 19-3 CA 22-1½ TX 20-7	M
M60-64 Don Grosh Hall Wallace M65-69 Boo Morcom Dave Brown Jim Johnson Les Hintz A U Ricciardi M70-74 Jim Vernon H Morningstar Bill Patterson M75-79 Carol Johnston Claude Hills M85-89 Arling Pitcher W40-44 Phil Raschker* ———————————————————————————————————	CO 11-6 OR 9-0 ID 5-0 NH 10-4 CA 9-0 CA 8-0 OR 7-6 NV 7-0 CA 9-6 MI 7-0 NC 7-0 PA 6-6 IN 5-0 * GA 8-½ NC 23-¼ FL 21-10 OH 19-7 3/4 FL 20-9¼ TX 20-4¼ MI 19-7 3/4 FL 19-3 CA 22-1½ TX 20-7 NJ 20-3 3/4 FL 19-11	M
M60-64 Don Grosh Hall Wallace M65-69 Boo Morcom Dave Brown Jim Johnson Les Hintz A U Ricciardi M70-74 Jim Vernon H Morningstar Bill Patterson M75-79 Carol Johnston Claude Hills M85-89 Arling Pitcher W40-44 Phil Raschker* ———————————————————————————————————	CO 11-6 OR 9-0 ID 5-0 NH 10-4 CA 9-0 CA 8-0 OR 7-6 NV 7-0 CA 9-6 MI 7-0 NC 7-0 CA 9-6 IN 5-0 **GA 8-½ **CA 8-½ **CA 8-½ **CA 20-¼ FL 21-10 OH 19-7 3/4 FL 19-3 CA 22-1½ TX 20-4 MI 19-7 3/4 FL 19-3 CA 22-1½ TX 20-7 NJ 20-3 3/4 FL 19-3 CA 19-3/4 FL 19-3 CA 19-3/4	M
M60-64 Don Grosh Hall Wallace M65-69 Boo Morcom Dave Brown Jim Johnson Les Hintz A U Ricciardi M70-74 Jim Vernon H Morningstar Bill Patterson M75-79 Carol Johnston Claude Hills M85-89 Arling Pitcher W40-44 Phil Raschker W40-44 Phil Raschker Jerry McCorkle Tony Brooks Joe Wilson M35-39 Randy Kruse Nate Robinson Tom Thompson John Kuechle Jerry Woolfolk Paul Katauskas M40-44 Stan Whitley Ed Jones Ken Brinker Tyrone Carlis John Nortcn J A Topliss	CO 11-6 OR 9-0 ID 5-0 NH 10-4 CA 9-0 CA 8-0 OR 7-6 NV 7-0 CA 9-6 MI 7-0 NC 7-0 PA 6-6 IN 5-0 * GA 8-½ NC 23-¼ FL 21-10 OH 19-7 3/4 FL 20-9¼ TX 20-4¼ MI 19-7 3/4 FL 19-3 CA 22-1½ TX 20-7 NJ 20-3 3/4 FL 19-11	M
M60-64 Don Grosh Hall Wallace M65-69 Boo Morcom Dave Brown Jim Johnson Les Hintz A U Ricciardi M70-74 Jim Vernon H Morningstar Bill Patterson M75-79 Carol Johnston Claude Hills M85-89 Arling Pitcher W40-44 Phil Raschker* ————————————————————————————————————	CO 11-6 OR 9-0 ID 5-0 NH 10-4 CA 9-0 CA 8-0 OR 7-6 NV 7-0 CA 9-6 MI 7-0 NC 7-0 PA 6-6 IN 5-0 ** GA 8-½ ** GA 8-½ ** FL 21-10 OH 19-7 3/4 OR 21-2½ FL 20-9¼ TX 20-4¼ MI 19-7 3/4 FL 19-3 CA 22-1½ TX 20-7 NJ 20-3 3/4 FL 19-11 OR 19-3/4 UK 18-6 3/4 MD 18-10¼	M
M60-64 Don Grosh Hall Wallace M65-69 Boo Morcom Dave Brown Jim Johnson Les Hintz A U Ricciardi M70-74 Jim Vernon H Morningstar Bill Patterson M75-79 Carol Johnston Claude Hills M85-89 Arling Pitcher W40-44 Phil Raschker* ————————————————————————————————————	CO 11-6 OR 9-0 ID 5-0 NH 10-4 CA 9-0 CA 8-0 OR 7-6 NV 7-0 CA 9-6 MI 7-0 NC 7-0 CA 9-6 IN 5-0 * GA 8-½ * GA 8-½ NC 23-¼ FL 21-10 OH 19-7 3/4 OR 21-2½ FL 20-9¼ TX 20-4¼ TX 20-4¼ CA 22-1½ TX 20-7 NJ 20-3 3/4 FL 19-3 CA 22-1½ TX 20-7 NJ 20-3 3/4 FL 19-3/4 UK 18-6 3/4 MD 18-10¼ MS 17-9 3/4	M
M60-64 Don Grosh Hall Wallace M65-69 Boo Morcom Dave Brown Jim Johnson Les Hintz A U Ricciardi M70-74 Jim Vernon H Morningstar Bill Patterson M75-79 Carol Johnston Claude Hills M65-89 Arling Pitcher W40-44 Phil Raschker M65-89 Arling Pitcher W40-44 Phil Raschker M53-39 Randy Kruse Nate Robinson Tom Thompson John Kuechle Jerry Woolfolk Paul Katauskas M40-44 Stan Whitley Ed Jones Ken Brinker Tyrone Carlis John Nortcn J A Topliss M45-49 Kirt Vener Emil Paulik Leroy McClain	CO 11-6 OR 9-0 ID 5-0 NH 10-4 CA 9-0 CA 8-0 OR 7-6 NV 7-0 CA 9-6 MI 7-0 NC 7-0 CA 9-6 IN 5-0 * GA 8-1 * GA 8-1 * FL 21-10 OH 19-7 3/4 OR 21-2 FL 20-9 TX 20-4 AUX 19-3 CA 22-1 TX 20-7 NJ 20-3 3/4 FL 19-11 OR 19-3/4 OR 18-10 MD 18-10 MS 17-9 3/4 OH 16-10 3/4 OH 16-10 3/4	M
M60-64 Don Grosh Hall Wallace M65-69 Boo Morcom Dave Brown Jim Johnson Les Hintz A U Ricciardi M70-74 Jim Vernon H Morningstar Bill Patterson M75-79 Carol Johnston Claude Hills M85-89 Arling Pitcher W40-44 Phil Raschker* ———————————————————————————————————	CO 11-6 OR 9-0 ID 5-0 NH 10-4 CA 9-0 CA 8-0 OR 7-6 NV 7-0 CA 9-6 MI 7-0 NC 7-0 CA 9-6 IN 5-0 **GA 8-½ **GA 8-½ **CA 20-½ FL 21-10 OH 19-7 3/4 FL 21-10 OH 19-7 3/4 FL 19-3 CA 22-1½ TX 20-4¼ MI 19-7 3/4 FL 19-11 OR 19-3/4 UK 18-6 3/4 MD 18-10¼ MS 17-9 3/4 OH 16-10 3/4 16-8¼ WI 16-6 3/4	M
M60-64 Don Grosh Hall Wallace M65-69 Boo Morcom Dave Brown Jim Johnson Les Hintz A U Ricciardi M70-74 Jim Vernon H Morningstar Bill Patterson M75-79 Carol Johnston Claude Hills M85-89 Arling Pitcher W40-44 Phil Raschker W40-44 Phil Raschker Jerry McCorkle Tony Brooks Joe Wilson M35-39 Randy Kruse Nate Robinson Tom Thompson John Kuechle Jerry Wolfolk Paul Katauskas M40-44 Stan Whitley Ed Jones Ken Brinker Tyrone Carlis John Nortcn J A Topliss M45-49 Kirt Vener Emil Paulik Leroy McClain Scott Tyler John Ewing Don Dvorak	CO 11-6 OR 9-0 ID 5-0 NH 10-4 CA 9-0 CA 8-0 OR 7-6 NV 7-0 CA 9-6 MI 7-0 NC 7-0 PA 6-6 IN 5-0 * GA 8-½ NC 23-¼ FL 21-10 OH 19-7 3/4 OR 21-2½ FL 20-9¼ TX 20-4¼ CA 20-4¼ MI 19-7 3/4 FL 19-3 CA 22-1½ TX 20-7 NJ 20-3 3/4 FL 19-11 OR 19-3/4 UK 18-6 3/4 MD 18-10¼ MS 17-9 3/4 OH 16-10 3/4 HG 16-10 3/4 HG 16-10 3/4 HG 16-10 3/4	M
M60-64 Don Grosh Hall Wallace M65-69 Boo Morcom Dave Brown Jim Johnson Les Hintz A U Ricciardi M70-74 Jim Vernon H Morningstar Bill Patterson M75-79 Carol Johnston Claude Hills M85-89 Arling Pitcher W40-44 Phil Raschker M30-34 Jerry McCorkle Tony Brooks Joe Wilson M35-39 Randy Kruse Nate Robinson John Kuechle Jerry Woolfolk Paul Katauskas M40-44 Stan Whitley Ed Jones Ken Brinker Tyrone Carlis John Nortcn J A Topliss Ken Brinker Tyrone Carlis John Nortcn J A Topliss M45-49 Kirt Vener Emil Paulik Leroy McClain Scott Tyler John Ewing Don Dvorak M50-54	CO 11-6 OR 9-0 ID 5-0 NH 10-4 CA 9-0 CA 8-0 OR 7-6 NV 7-0 CA 9-6 MI 7-0 NC 7-0 CA 9-0 PA 6-6 IN 5-0 * GA 8-\frac{1}{2} NC 23-\frac{1}{4} FL 21-10 OH 19-7 3/4 OR 21-2\frac{1}{2} FL 20-9\frac{1}{4} CA 20-4\frac{1}{4} CA 20-4\frac{1}{4} CA 20-4\frac{1}{4} CA 20-3 AND 18-10\frac{1}{4} MS 17-9 3/4 OH 16-10 3/4 16-8\frac{1}{4} WI 16-6 3/4 CA 16-4\frac{1}{2}	M
M60-64 Don Grosh Hall Wallace M65-69 Boo Morcom Dave Brown Jim Johnson Les Hintz A U Ricciardi M70-74 Jim Vernon H Morningstar Bill Patterson M75-79 Carol Johnston Claude Hills M85-89 Arling Pitcher W40-44 Phil Raschker W40-44 Phil Raschker Jerry McCorkle Tony Brooks Joe Wilson M35-39 Randy Kruse Nate Robinson Tom Thompson John Kuechle Jerry Wolfolk Paul Katauskas M40-44 Stan Whitley Ed Jones Ken Brinker Tyrone Carlis John Nortcn J A Topliss M45-49 Kirt Vener Emil Paulik Leroy McClain Scott Tyler John Ewing Don Dvorak	CO 11-6 OR 9-0 ID 5-0 NH 10-4 CA 9-0 CA 8-0 OR 7-6 NV 7-0 CA 9-6 MI 7-0 NC 7-0 CA 9-6 IN 5-0 * GA 8-½ * GA 8-½ * CA 20-¼ TX 20-4¼ TX 20-4¼ TX 20-4¼ TX 20-4¼ CA 20-¼ TX 20-3 3/4 FL 19-3 CA 22-1½ TX 20-7 NJ 20-3 3/4 FL 19-3 CA 16-8¼ WI 16-6 3/4 CA 16-8½ CA 19-3½ OH 18-4 3/4	M
M60-64 Don Grosh Hall Wallace M65-69 Boo Morcom Dave Brown Jim Johnson Les Hintz A U Ricciardi M70-74 Jim Vernon H Morningstar Bill Patterson M75-79 Carol Johnston Claude Hills M85-89 Arling Pitcher W40-44 Phil Raschker M50-34 Jerry McCorkle Tony Brooks Joe Wilson M35-39 Randy Kruse Nate Robinson Tom Thompson John Kuechle Jerry Wolfolk Paul Katauskas M40-44 Stan Whitley Ed Jones Ken Brinker Tyrone Carlis John Nortcn J A Topliss M45-49 Kirt Vener Emil Paulik Leroy McClain Scott Tyler John Ewing Don Dvorak M50-54 Alvin Henry Paul Williams John Kelly	CO 11-6 OR 9-0 ID 5-0 NH 10-4 CA 9-0 CA 8-0 OR 7-6 NV 7-0 CA 9-6 MI 7-0 NC 7-0 CA 9-6 MI 7-0 NC 7-0 * GA 8-½ * * * * * * * * * * * * *	M
M60-64 Don Grosh Hall Wallace M65-69 Boo Morcom Dave Brown Jim Johnson Les Hintz A U Ricciardi M70-74 Jim Vernon H Morningstar Bill Patterson M75-79 Carol Johnston Claude Hills M85-89 Arling Pitcher W40-44 Phil Raschker W10-44 Phil Raschker Tony Brooks Joe Wilson M35-39 Randy Kruse Nate Robinson Tom Thompson John Kuechle Jerry Woolfolk Paul Katauskas M40-44 Stan Whitley Ed Jones Ken Brinker Tyrone Carlis John Nortcn J A Topliss M45-49 Kirt Vener Emil Paulik Leroy McClain Scott Tyler John Ewing Don Dvorak M50-54 Alvin Henry Paul Williams John Kelly Rick Schmidt	CO 11-6 OR 9-0 ID 5-0 NH 10-4 CA 9-0 CA 8-0 OR 7-6 NV 7-0 CA 9-6 MI 7-0 NC 7-0 PA 6-6 IN 5-0 * GA 8-½ * GA 8-½ * FL 21-10 OH 19-7 3/4 OR 21-2½ FL 20-9¼ TX 20-4¼ MI 19-7 3/4 FL 19-3 CA 22-1½ TX 20-7 NJ 20-3 3/4 FL 19-11 OR 19-3/4 UK 18-6 3/4 UK 18-6 3/4 UK 18-6 3/4 CA 16-4½ CA 19-3½ OH 16-10 3/4 I 16-8¼ WI 16-6 3/4 CA 16-4½ CA 19-3½ CA 18-1½ CA 19-3½ CA 18-1½	M
M60-64 Don Grosh Hall Wallace M65-69 Boo Morcom Dave Brown Jim Johnson Les Hintz A U Ricciardi M70-74 Jim Vernon H Morningstar Bill Patterson M75-79 Carol Johnston Claude Hills M85-89 Arling Pitcher W40-44 Phil Raschker M50-34 Jerry McCorkle Tony Brooks Joe Wilson M35-39 Randy Kruse Nate Robinson Tom Thompson John Kuechle Jerry Wolfolk Paul Katauskas M40-44 Stan Whitley Ed Jones Ken Brinker Tyrone Carlis John Nortcn J A Topliss M45-49 Kirt Vener Emil Paulik Leroy McClain Scott Tyler John Ewing Don Dvorak M50-54 Alvin Henry Paul Williams John Kelly	CO 11-6 OR 9-0 ID 5-0 NH 10-4 CA 9-0 CA 8-0 OR 7-6 NV 7-0 CA 9-6 MI 7-0 NC 7-0 PA 6-6 IN 5-0 * GA 8-½ * GA 8-½ * FL 21-10 OH 19-7 3/4 OR 21-2½ FL 20-9¼ TX 20-4¼ MI 19-7 3/4 FL 19-3 CA 22-1½ TX 20-7 NJ 20-3 3/4 FL 19-11 OR 19-3/4 UK 18-6 3/4 UK 18-6 3/4 UK 18-6 3/4 CA 16-4½ CA 19-3½ OH 16-10 3/4 I 16-8¼ WI 16-6 3/4 CA 16-4½ CA 19-3½ CA 18-1½ CA 19-3½ CA 18-1½	M

National M	aster
M55-59	M4
Phil Mulkey GA 18-1 Dave Jackson CA 17-4 3/4 Doug McFetters AZ 16-4 Pay Carstensen NY 14-3 Alvin Clark GA 13-9 Richard Hauge FL 13-3	C
Doug McFetters AZ 16-44	E
Alvin Clark GA 13-9	M5
Richard Hauge FL 13-3 M60-64	B
Buck Bradbarry At. 17-4	J
Ed Schuller FL 16-4 3/4 Jim McShane FL 11-24	T S
Manny Herscher NY 13-62	J
MBJ-07 M	M5
R H Cavicchi OH 13-8½	Le Je
Boo Morcom NH 13-7 3/4 D.R. Domenech 12-8 3/4	J
Frank Bowles CO 12-14	M60
W30-34 Irene Thompson 15-8½	Pł Do
C Mehmedbasich CA 10-2½ W35-39 Farster-Gilkey OR 15-1	Ha
	Ja
W40-44 Phil Raschker GA 14-74 Cassandra ClarkNY 4-6	W3C
W45-49	Vi
Ann Carter GA 11-12 W50-54	W35
Irene Obera CA 14-4 Essie Kea OH 11-5	W4C
Essie Kea OH 11-5 W55-59	Br
M Kuehne CA 12-0 M A Cavicchi OH 5-7	W45
W60-64	W50
Jos Sullivan SC 9-11½ M E Norckauer LA 7-10	W55 Sa
A Principle of the Control of the Co	M
TRIPLE JUMP	W60 Be
M30-34 Glen Turner GA 43-7	
Glen Turner GA 43-7 Allen PendletonPA 42-10 3/4 Tom Stuthard AR 40-5½	Ji
M35-39	Carried Control
Jerry Woolfolk MI 42-51 Scott ThornsleyPA 39-7 3/4 IVA AL NY 36-0	DISC
Ivan Black NY 36-0	M30- Sco
M40-44 Bob Lucci FL 43-21/4 Johnie Meisner IL 38-11/2	Jef
Fd Jones TV 37-6	Rod M35-
Bill Busby NC 34-4 3/4	Den Bar
	Mar Roge
Ken Winters KS 38-64 John Ewing WI 36-64 Kirt Vener MD 36-4 3/4	Don
Harold DrumgoleGA 32-10½ Jack Karbens NV 32-3/4	M40-
50-54	Al N
John Kelly NM 39-9 3/4 Al Henry CA 39-6 3/4 N Delaneuville FL 33-8½	Ken Hect
Earl Mege PA 29-1	M45-
155-59 Dave Jackson CA 39-111	Lar
Phil Mulkey GA 35-10 3/4 Doug McFetters AZ 35-5	Vir
Bill Clark NJ 32-5½ Tony Nasralla CA 31-6 3/4-	Geor
Al Clark GA 28-81	M50- Bob
M60-64 Buck BrandberryAL 33-5 3/4	Bil
buck brancherry 33-3 3/4	
Ed Schuler FL 30-12	Her Ton
Ed Schuler FL 30-1½ M65-69 Tom Kennell FL 30-5	Ton Hal
Ed Schuler FL 30-1½ M65-69 Tom Kennell FL 30-5 Dave Brown CA 29-7¼	Ton Hall Jul MSS-
Ed Schuler FL 30-1½ M65-69 Tom Kennell FL 30-5 Dave Brown CA 29-14 Jim Johnson CA 29-4 3/4 Brown Morroom NH 27-101	Ton Hall Jul
Ed Schuler FL 30-1½ M65-69 Tom Kennell FL 30-5 Dave Brown CA 29-7½ Jim Johnson CA 29-7½ Boo Morcom NH 27-10½ R H Cavicchi OH 27-3 3/4 Frank Bowles CO 26-9 3/4	Ton Hall Jul M55- D (Mai Ler
Ed Schuler FL 30-1½ M65-69 Tom. Kennell FL 30-5 Dave Brown CA 29-7½ Jim Johnson CA 29-7½ Jim Johnson CA 29-10½ R H Cavicchi CH 27-3 3/4 Frank Bowles CO 26-9 3/4 M75-79 Claude Hills PA 25-3½	Ton Hall Jul MS5- D (Mar Ler Phi Rar
Ed Schuler FL 30-1½ M65-69 Tom Kennell FL 30-5 Dave Brown CA 29-7½ Jim Johnson CA 29-7½ Jim Johnson CA 29-10½ R H Cavicchi OH 27-10½ Frank Bowles M75-79 Claude Hills PA 25-3½ Fred White TX 24-7½	Tom Hall Jul MS5- D (Mai Ler Phi Rar Lui M60-
Ed Schuler FL 30-1½ M65-69 Tom Kennell FL 30-5 Dave Brown CA 29-7¼ Jim Johnson CA 29-4 3/4 Boo Morcom NH 27-10¼ R H Cavicchi CH 27-3 3/4 Frank Bowles C6-9 3/4 M75-79 Claude Hills PA 25-3½ Tred White Al Nellis SC 7-11¼ M85-89	Ton Hall Jul MS5- D (Mar Ler Phi Rar
Ed Schuler FL 30-1½ M65-69 Tom Kennell Dave Brown Jim Johnson Boo Morcom R H Cavicchi Prank Bowles M75-79 Claude Hills FR Ed 24-7½ Al Nellis SC 7-11½ M85-89 Herb Anderson CD 20-2	Ton Hal Jul M55- D (Max Ler Phi Rai Lui M60- Phi Hal
Ed Schuler FL 30-1½ M65-69 Tom Kennell FL 30-5 Dave Brown CA 29-7¼ Jim Johnson CA 29-7¼ CA 29-4 3/4 NH 27-10¼ R H Cavicchi CH 27-3 3/4 Frank Bowles CO 26-9 3/4 M75-79 Claude Hills PA 25-3½ Fred White TX 24-7¼ Al Nellis SC 7-11¼ M85-89 Herb Anderson CO 20-¼ Arling Pitcher IN 15-11¼ W40-44	Tom Hall Jul M55- D (Mai Ler Phi Rar Lui M60- Phi Hal Jac
Ed Schuler FL 30-1½ M65-69 Tom Kennell Dave Brown Jim Johnson Boo Morcom R H Cavicchi Frank Bowles M75-79 Claude Hills Fred White Al Nellis SC 7-11¼ M85-89 Herb Anderson Arling Pitcher W40-44 Phil Raschker W65-69 FL 30-1½ FL 30-1½ CA 29-4 A/4 CO 29-4 3/4 CO 26-9 3/4 TX 24-7¼ Al Nellis SC 7-11¼ M85-89 Herb Anderson CO 20-¼ Arling Pitcher IN 15-11¼ W40-44 Phil Raschker GA 33-1	Tom Hall Jul MS5- D C Main Ler Phi Rar Lui M60- Phi Hall Jac
Ed Schuler FL 30-1½ M65-69 Tom Kennell FL 30-5 Dave Brown CA 29-7¼ Jim Johnson CA 29-7¼ Boo Morcom NH 27-10¼ R H Cavicchi CH 27-3 3/4 Frank Bowles C6-9 3/4 M75-79 Claude Hills PA 25-3½ Fred White TX 24-7¼ Al Nellis SC 7-11¼ M85-89 Herb Anderson CO 20-¼ Arling Pitcher IN 15-11¼ W40-44 Phil Raschker GA 33-1 W45-49 Ann Carter GA 22-¼ W50-54	Tom Hall Jul MS5- D C Mai Ler Phi Rar Lui M60- Phi Jac Dor Bol M65- F1c
Ed Schuler FL 30-1½ M65-69 Tom Kennell FL 30-5 Dave Brown CA 29-7¼ Jim Johnson CA 29-7¼ Boo Morcom NH 27-10¼ R H Cavicchi CH 27-3 3/4 Frank Bowles CO 26-9 3/4 M75-79 Claude Hills PA 25-3½ Al Nellis SC 7-11¼ M85-89 Herb Anderson CO 20-¼ Arling Pitcher IN 15-11¼ W40-44 Phil Raschker GA 33-1 W45-49 Ann Carter GA 22-¼ W50-54 Christel Miller CA 27-2½	Ton Hal Jul M55- D C Maa Ler Phi Rar Lui M60- Phi Jac Dor Bob M65- F16 Roos Ker
Ed Schuler FL 30-1½ M65-69 Tom Kennell FL 30-5 Dave Brown CA 29-7¼ Jim Johnson CA 29-7¼ CA 29-4 3/4 R H Cavicchi CH 27-3 3/4 Frank Bowles CO 26-9 3/4 M75-79 Claude Hills PA 25-3½ Fred White TX 24-7¼ Al Nellis SC 7-11¼ M85-89 Herb Anderson CO 20-¼ Arling Pitcher IN 15-11¼ W40-44 Phil Raschker GA 33-1 W45-49 Ann Carter GA 22-¼ W50-54 Christel Miller CA 27-2½ W55-59 Magdalena Kuehne*	Ton Hall Jul M55- D (C Mai Leir Phi Ran Lui M60- Phi Hall Jac Dor Bob M65- File Roy Ker A I I M70-
Ed Schuler Ed Schuler M65-69 Tom Kennell Dave Brown CA 29-7 Jim Johnson Boo Morcom R H Cavicchi Frank Bowles M75-79 Claude Hills Fred White Al Nellis SC 7-11 M85-89 Herb Anderson Arling Pitcher W40-44 Phil Raschker W40-44 Phil Raschker W40-54 Ann Carter GA 22-1 W55-59 Magdalena Kuehne* CA 27-7 M A Cavicchi M A Cavicchi FL 30-1 FL 30-1 TL 30-5 TL	Ton Hal Jul M55- D (Max Lere Phi Rar Lu M60- Phi Jac Dor Bool M65- F16 Roy Kea
Ed Schuler FL 30-1½ M65-69 Tom Kernell FL 30-5 Dave Brown CA 29-7¼ Jim Johnson CA 29-7¼ Jim Johnson CA 29-4 3/4 Boo Morcom NH 27-10¼ R H Cavicchi CH 27-3 3/4 Frank Bowles C26-9 3/4 M75-79 Claude Hills PA 25-3½ Fred White TX 24-7¼ Al Nellis SC 7-11¼ M85-89 Herb Anderson CO 20-¼ Arling Pitcher IN 15-11¼ W40-44 Phil Raschker GA 33-1 W45-49 Ann Carter GA 22-¼ W55-59 Magdalena Kuehne* CA 27-7¼ M A Cavicchi CH 12-8 3/4 W60-64 Bernice Holland*	Tom Hall Jul M55- D (C Max Ler Phi Rar Lui M60- Phi —— Hal Jac Dor Bol M65- F1c Roy Ker A (M70- Dar Tor Hal
Ed Schuler FL 30-1½ M65-69 Tom Kennell FL 30-5 Dave Brown CA 29-7½ Jim Johnson CA 29-7½ CA 29-4 3/4 Boo Morcom NH 27-10½ R H Cavicchi CH 27-3 3/4 Frank Bowles CO 26-9 3/4 M75-79 Claude Hills PA 25-3½ Fred White TX 24-7½ Al Nellis SC 7-11½ M85-89 Herb Anderson CO 20-½ Arling Pitcher IN 15-11¼ W40-44 Phil Raschker GA 33-1 W45-49 Ann Carter GA 22-¼ W50-54 Christel Miller CA 27-2½ W55-59 Magdalena Kuehne* CA 27-7¼ M A Cavicchi W60-64	Tom Hal Juli M55- D (Max Lere Phi Rar Lui M60- Phi Hal Jac Dor Bolo K65- F1(Roy K64 A (M70- Dan Tom Hal Fri Gee
Ed Schuler Ed Schuler FL 30-1½ M65-69 Tom Kennell Dave Brown CA 29-7½ Jim Johnson CA 29-7½ CA 29-4 3/4 NH 27-10½ R H Cavicchi Frank Bowles M75-79 Claude Hills Fred White Al Nellis SC 7-11½ M85-89 Herb Anderson Arling Pitcher W40-44 Phil Raschker W40-44 Phil Raschker W40-44 Phil Raschker GA 33-1 W45-49 Ann Carter GA 22-½ M55-59 Magdalena Kuehne* CA 27-7½ M A Cavicchi W60-64 Bernice Holland* OH 22-10½ SHOT PUT	Ton Hal Jul M55- D (C Mai Ler Phi Rar Lui M60- Phi Jac Dor Bol M65- File Roy Ker A I I M70- Dau Fro Ge Wi M75-
Ed Schuler FL 30-1½ M65-69 Tom Kennell Dave Brown CA 29-7½ Jim Johnson Boo Morcom R H Cavicchi Frank Bowles M75-79 Claude Hills Fred White Al Nellis SC 7-11½ Al Nellis SC 7-11¼ M85-89 Herb Anderson Arling Pitcher M40-44 Phil Raschker GA 33-1 W45-49 Ann Carter W45-54 Christel Miller CA 27-2½ W55-59 Magdalena Kuehne* CA 27-7¼ M A Cavicchi W60-64 Bernice Holland* OH 22-10½ SHOT PUT	Ton Hal Jul M55- D (C Max Lere Phi Rar Lum M60- Phi Jac Dor Hal Jac Cor Hof Ken A (M70- Dan Ton Hau Fr G G W W I
Ed Schuler FL 30-1½ M65-69 Tom Kennell Dave Brown CA 29-7½ Jim Johnson Boo Morcom R H Cavicchi Frank Bowles M75-79 Claude Hills Fred White Al Nellis SC 7-11½ Al Nellis SC 7-11¼ M85-89 Herb Anderson Arling Pitcher M40-44 Phil Raschker GA 33-1 W45-49 Ann Carter W45-54 Christel Miller CA 27-2½ W55-59 Magdalena Kuehne* CA 27-7¼ M A Cavicchi W60-64 Bernice Holland* OH 22-10½ SHOT PUT	Tom Hall July M55- D (C Mat Letter Phit Ram M60- Phit Jac Dor Bob M65- F1c Roy Ketter A (M70- Dat Tom Tom Hall F7c Gee Wi M75 Let Jiii Gi
Ed Schuler Ed Schuler M65-69 Tom Kennell Dave Brown CA 29-7 Jim Johnson Boo Morcom R H Cavicchi Prank Bowles M75-79 Claude Hills Fred White Al Nellis SC 7-11 Al Nellis SC 7-11 M85-89 Herb Anderson Arling Pitcher M40-44 Phil Raschker GA 33-1 W45-49 Ann Carter W45-59 Magdalena Kuehne* CA 27-7 M A Cavicchi M60-64 Bernice Holland* OH 22-10 SHOT PUT M30-34 Roy Silvers Jeffrey Baty Scott Bull MD 39-2	Tom Hal Juli M55- D (Max Lere Phi Rar Lui M60- Phi Hal Jac Dor Bolo M65- F1(Roy Ker A (M70- Dan Tom Hau Fr. Gee Wi M7.5- Ge Jin Go Go
Ed Schuler FL 30-1½ M65-69 Tom. Kennell Dave Brown CA 29-7½ CA 29-4 3/4 Boo Morcom R H Cavicchi Frank Bowles M75-79 Claude Hills Fred White Al Nellis SC 7-11½ M85-89 Herb Anderson Arling Pitcher IN 15-11¼ W40-44 Phil Raschker GA 33-1 W45-49 Ann Carter GA 22-¼ W50-54 Christel Miller CA 27-2½ W55-59 Magdalena Kuehne* CA 27-7¼ M60-64 Bernice Holland* OH 12-8 3/4 W60-64 Bernice Holland* OH 22-10½ SHOT PUT M30-34 Roy Silvers Jeffrey Baty Soctt Bull MD 41-11½	Tom Hall Jul M55- D (C Mai Leir Phi Rar Lui M600- Phi —— Hall Jac Dor Bol M65- File Roy Ker M700 Dai Tro Tro Ge Will M75- Lei Jin Gil
Ed Schuler Ed Schuler FL 30-1½ M65-69 Tom Kennell FL 30-5 Dave Brown CA 29-7¼ CA 29-7¼ CA 29-4 3/4 Boo Morcom NH 27-10¼ R H Cavicchi CH 27-3 3/4 Frank Bowles M75-79 Claude Hills FL 30-5 CA 29-4 3/4 M29-4 3/4 M29-4 3/4 M29-4 3/4 M29-3 3/4 M25-3½ Fred White TX 24-7¼ Al Nellis SC 7-11¼ M35-89 Herb Anderson CO 20-¼ Arling Pitcher IN 15-11¼ W40-44 Phil Raschker GA 33-1 W45-49 Ann Carter GA 22-¼ W50-54 Christel Miller CA 27-7¼ M A Cavicchi MH A Cavicchi W60-64 Bernice Holland* CH 22-10½ SHOT PUT M30-34 Roy Silvers Jeffrey Baty Scott Bull Pete Collins D Prevatt Rod Atherton M35-32 Rod Atherton M35-32 FL 38-8½ Rod Atherton M35-32 FL 36-3½	Tom Hal Juli M55- D (Max Ler Phi Rar Lui M60- Phi Hal Jac Dor Hol Got Hal File M70- Cae Wi M75- Ge Wi M75- Ge Wi M75- Ge Wi M75- Ge Wi M75- Bolo Bolo Bolo Bolo Bolo Bolo Bolo Bol
Ed Schuler Ed Schuler Ed Schuler Ed Schuler Ed 30-1½ M65-69 Tom. Kennell FL 30-5 Dave Brown CA 29-7½ CA 29-7½ CA 29-4 3/4 ROO Morcom NH 27-10½ R H Cavicchi CH 27-3 3/4 Frank Bowles M75-79 Claude Hills FR 26-3½ Fred White TX 24-7¼ Al Nellis SC 7-11½ M85-89 Herb Anderson CO 20-½ Arling Pitcher IN 15-11½ W40-44 Phil Raschker GA 33-1 W45-49 Ann Carter GA 22-¼ W50-54 Christel Miller CA 27-2½ W55-59 Magdalena Kuehne* CA 27-7¼ CH 12-8 3/4 W60-64 Bernice Holland* OH 12-8 3/4 W60-64 Bernice Holland* OH 22-10½ SHOT PUT M30-34 Roy Silvers Jeffrey Baty Soott Bull Pete Collins D Prevatt Rod Atherton Roger Kamla TX 51-6 M 12-6	Tom Hall July M55- D (C Mar Lere Phi Rar Lui M60- Phi Ac Jac Dor Hal Jac Dor Hal Jac Dor Hal Jac Dor Holo M65- Fla Roy Ken M70- Dan Tom Hal M75- Lee Wi M75- Lee Wi M80 Bu Bu Bu Bu W30
Ed Schuler Ed Schuler Ed Schuler Ed Schuler Ed 30-1½ M65-69 Tom. Kennell FL 30-5 Dave Brown CA 29-7½ CA 29-7½ CA 29-4 3/4 ROO Morcom NH 27-10½ R H Cavicchi CH 27-3 3/4 Frank Bowles M75-79 Claude Hills FR 26-3½ Fred White TX 24-7¼ Al Nellis SC 7-11½ M85-89 Herb Anderson CO 20-½ Arling Pitcher IN 15-11½ W40-44 Phil Raschker GA 33-1 W45-49 Ann Carter GA 22-¼ W50-54 Christel Miller CA 27-2½ W55-59 Magdalena Kuehne* CA 27-7¼ CH 12-8 3/4 W60-64 Bernice Holland* OH 12-8 3/4 W60-64 Bernice Holland* OH 22-10½ SHOT PUT M30-34 Roy Silvers Jeffrey Baty Soott Bull Pete Collins D Prevatt Rod Atherton Roger Kamla TX 51-6 M 12-6	Tom Hal Juli M55- D (Mar Lere Phi Rar Lum M60- Phi Jac Dor Bool M65- F1(Roy Roy Roy M70- Dau Tor Hal Ffce Wi M75- Lere Wi M80 Bu Bi
Ed Schuler Ed Schuler M65-69 Tom Kennell Dave Brown CA 29-7 Jim Johnson CA 29-7 Jim Johnson CA 29-7 Jim Johnson CA 29-7 Jim Johnson CA 29-7 CA 29-7 Jim Johnson CA 29-7 Jim Johnson CA 29-7 CA 29-7 CA 29-7 CA 29-7 CA 29-7 Jim Zohler CO 26-9 Jim Acavicchi CO 26-9 Jim Acavichi CO 20-4 Anling Pitcher IN 15-11 AND 15-11 W40-44 Phil Raschker GA 33-1 W45-49 Ann Carter GA 22-1 W50-54 Christel Miller CA 27-7 M50-54 Christel Miller CA 27-7 M60-64 Bernice Holland* OH 22-10 SHOT PUT M30-34 Roy Silvers Jeffrey Baty Scott Bull Pete Collins D Prevatt Rod Atherton M35-39 Roger Kamla Mark Dupuis Don Morrison Paul Brown Jim Accardi TX 51-6 Mark Dupuis Don Morrison Paul Brown Jim Accardi L 41-8 Jim Accardi AL 40-5	Tom Hall July M55- D (C Mar Lerer Phi Rar Lur M60- Phi Jac Dor Hall Hall Hall Jac Gi Jili Gi Jili Gi Jili W30 Lut Vi W35
Ed Schuler Ed Schuler M65-69 Tom Kennell Dave Brown CA 29-7 Jim Johnson Boo Morcom R H Cavicchi Frank Bowles M75-79 Claude Hills Fred White Al Nellis SC 7-11 M85-89 Herb Anderson Arling Pitcher M40-44 Phil Raschker W40-44 Phil Raschker GA 33-1 W45-49 Ann Carter GA 22-1 W55-59 Magdalena Kuehne* CA 27-7 M60-64 Bernice Holland* OH 22-10 SHOT PUT M30-34 Roy Silvers D Prevatt Rod Atherton M35-39 Roger Kamla TX 51-6	Tom Hal Juli M55- D (Max Lere Phi Rar Lui M60- Phi Hal Jac Dor Bolol M65- F1(M70- Dan Tom Hau Fri Ge Wi M75- Lee Jin Gi Jin Go Ja M80 Bu Bi W30 Livi

sters News			
M45-49		W45-49	15 146
Carl Klehm Virgil Johnson		Vanessa Hilliard W50-54	FL 90-7.
Ed Bradway	PA 34-10	Christel Miller	
Morris Corsey M50-54	NJ 31-12	Joan Youngs Marti Thielman	CT 70-10 WA 57-5
Bill Bolton	FL 45-7	W55-59	and the light
Jeff Wenig	CA 45-0 NY 43-10½	Sally Polk Magdalena Kuehne	NM 71-7 CA 57-8
Tom Wesselowski	KS 43-4	M A Cavicchi	OH 52-6
Stan Zak J Nunez Arana	GA 36-5 30-9	W60-64 Bernice Holland	OH 90-0
M55-59		Shirley Dietderic M E Norckauer	chCA 65-5
Phil Mulkey Co Len Olson V	A 43-5	Aida Amoroz Jimmie Reid	52-0
Jerry England I	N 39-3½ L 35-10½	Jimmie Reid Audrey Bergenback	
Martin Kintish N		The party of the second	NEW COT
M60-64 Phil Brusca M	D 47-0	The second	THE PARTY NAMED IN
Don Reid F	L 36-9½	HAMMER M30-34	TO ROLL
Don Henry N	D 36-8 U 31-11	Peter Collins	
	Y 31-4	Jeff Baty	FL 129-4 LA 104-3
Linn Dunton C	A 37-3	Art Stokey Tim Saiter	FL 58-5 Il 46-1
Vicki Johnson I W35-39	A 25-2 3/4	M35-39	The late
B C Searcy N	Y 31-4	Ed Daniels Gary Kelmenson	NH 145-0 CA 142-1
	A 34-0	Paul Brown	F1 102-7
Brenda Pantaja G W45-49		Dale Danver Mike Gibson	FL 89-7 Fl 63-9
V Hilliard F	L 33-21	M40-44	70000
W50-54 C Miller C	A 31-3 3/4	Phil Martinez Joe Ross	NM 131-8 FL 120-4
W55-59	A TOWN	Al Neville R Vlaardingerbro	NH 119-11
	M 25-11 H 16-8	Tony Bianehi	SC 116-3
W60-64 Bernice HollandO		Glenn Weaver M45-49	NJ 97-10
Aida Amoroz	21-6 3/4	Lloyd Higgins	CA 154-10
M E Norckauer L Jimmie Reid V		C Klehm Jack Karbens	IL 119-1 NV 91-0
		M50-54 Bob Humphreys	AND THE PARTY
DISCUS	ar agency	Tim Twomey	SC 141-0
DISCUS M30-34	L Parking	J Nunez Arana M55-59	133-9
	MD 130-8 LA 130-7	Jerry England	IN 137-11
Rod Atherton	FL 120-1	Martin Engel Len Olson	NY 135-6 VA 127-0
M35-39 Dennis Umshler	NM 160-7	Luis Velee Pay Carstensen	125-9 NY 110-0
Barry White	VA 159-10 MA 155-8	M60-69	
Roger Kamla	TX 154-10	Dick Bergenback Phil Brusca	MO 119-0
	TX 128-8 CA 117-10	Don Reid Jacob Stein	FL 114-1 KY 103-1
M40-44 Sid Truckenbrad	The state of the s	Don Henry	NJ 79-4
Al Neville	NH 125-10 MO 110-11		NV 95-10
Hector Hernandez	MO 110-11 PR 94-8	M70-74 Tom McDermott	FL 139-0
M45-49 Lloyd Higgins	CA 168-4	Dan Aldrich	CA 132-8 F1 124-4
Larry Pratt Eulogio Arroyo	DE 147-10 142-9	Nate Heard	F1 105-4
Virgil Johnson	MO 123-7	M75-79 Jim York	CA 101-8
	AZ 115-7 IL 105-9	Leon Joslin	WA 72-2
M50-54	CA 163-0	Jack Wood Gordon Powell	NC 68-10 FL 63-4
Bob Humphreys Bill Bolton	FL 132-6	M80-84 Burt DeGroot	CA 56-0
Henry Davenport Tom Wesselowski	WV 129-10 KS 129-6	W30-34	7, 11 3
Hal Smith	CA 124-6	Sheila Carpenter Linn Dunton	CA 94-0 CA 88-5
Julian Nunez Aran M55-59	A She	W55-59	TO THE WE
D Gonzalez Martin Kintish	PR 153-0 NY 140-6	Sally Polk	NM 78-6
Len Olson	VA 133-8	-	14 W
Phil Mulkey Randy Cooper	GA 126-5 FL 121-10	JAVELIN	
Luis Velee	93-9	M30-34	ND 166 11
M60-64 Phil Brusca	MO 143-3	Scott Bull Jeff Baty	MD 166-11 LA 159-4
Gillcrist	FL 130-8 ID 130-3	M35-39	PA 203-5
Hal Wallace Jacob Stein	KY 122-6	Bob Sing Joe Greenberg	CA 202-9
Don Reid Bob Seligman	FL 120-2 VA 115-9	Nate Robinson Don Morrison	FL 179-9 TX 166-1
M65-69	1000	Richard Watson	TN 152-5
Floyd Simmons Roy McCloy	NC 114-11 FL 102-11	Paul Brown M40-44	F1 131-6
Ken Wheeler A U Ricciardi	HI 102-0 NV 95-10	Ed Morland	KS#201-7 PA 194-3
M70-74		Terry Halmi Bill Buffalce	PA 188-3
Dan Aldrich Tom McDermott	CA 126-4 FL 121-10	R Vlaardingerbroo Glenn Weaver	NJ 168-9
Ham Morningstar Francisco Colon	MI 106-9	Bill Busby	NC 145-7
George Frushour	FL 90-3	M45-49 George Reynolds	PA#172-0
Wilbur Ott M75-79	FL 70-10	Lloyd Higgins Eulogio Arroyo	CA 164-11 130-1
Leon Joslin	WA 106-2	Jack Karbens	NV 128-2
Jim York Gil Gonzalez	CA 98-10 FL 97-2	Carl Klehm M50-54	IL 80-6
Jim Knott	IL 95-2 FL 84-8	Larry Stuart	CA 194-6 GA 181-6
Gordon Powell Jack Wood	NC 78-6		VA 149-9
M80-84 Burt DeGroot	CA 85-5	Bob Youngs Hal Smith	CN 147-0 CA 136-3
Bill Garthune	VA 57-2	Harold Creson	
W30-34 Linn Dunton	CA 127-7	M55-59 Jack Shields	GA#150-9
Vicki Johnson	IA 70-7	Randy Cooper	FL 145-10
W35-39 Lorraine Green	CO 74-8	Phil Mulkey Len Olson	GA 130-5 VA 123-0
W40-44 Lurline Strupped	k LA 98-11	Bill Mondell Chuck Coutts	FL 123-2 CA 113-0
	March 1		
The same	A STATE OF		
AND THE PARTY		A STATE OF THE STA	

W50-54	FL 90-7.	Phil Brusca MD 129-8 Hal Wallace ID 122-8
Christel Miller	CA 78-7	Jacob Stein KY 116-6
Joan Youngs	CT 70-10	Dick Klein CA 103-9
Marti Thielman	WA 57-5	Don Reid FL 95-7 Manny Herscher NY 84-8
W55-59	N 21 7	
Sally Polk Magdalena Kuehne	NM 71-7 CA 57-8	M65-69 Floyd Simmons NC 139-0
M A Cavicchi	OH 52-6	A U Ricciardi NV 91-3
W60-64 Bernice Holland	OH 90-0	Roy McCloy F1 56-4 M70-74
Shirley Dietderic		Francisco Colon PR 108-5
M E Norckauer	LA 56-11	Ham Morningstar MI 102-5
Aida Amoroz Jimmie Reid	52-0 VA 50-11	Milo Lightfoot IN 88-2
Audrey Bergenback		M75-79 Jack Wood NC 86-6
HART SALE OF A SHORE	A PROPERTY AND A PROP	Gil Gonzalez FL 85-5
-	The second	Leon Joslin WA 67-8
HAMMER		M80-84 Almand Coleman VA 67-2
M30-34		M85-89
Peter Collins Roy Silvers	MD 143-9 FL 129-4	Herb Anderson 00 59-1
Jeff Baty	LA 104-3	Arling Pitcher IN 47-0 W30-34
Art Stokey	FL 58-5	Sheila Carpenter CA 165-10
Tim Saiter M35-39	II 46-1	Linn Dunton CA 136-10
Ed Daniels	NH 145-0	Vicki Johnson IA 101-0 W35-39
Gary Kelmenson	CA 142-1	Lorraine Green CO 73-4
Paul Brown Dale Danver	F1 102-7 FL 89-7	W40-44
Mike Gibson	Fl 63-9	Lurline Struppeck LA 133-1 W50-54
M40-44		Christel Miller CA 96-4
Phil Martinez Joe Ross	NM 131-8 FL 120-4	Joan Youngs CT 66-3
Al Neville	NH 119-11	W55-59 Sally Polk NM 68-4
R Vlaardingerbro	ckFL 118-2	Magdalena Kuehne CA 57-2
Tony Bianehi Glenn Weaver	SC 116-3 NJ 97-10	W60-64
M45-49	150 31-10	Bernice Hollland OH 83-2 S Dietderich CA 66-6
Lloyd Higgins	CA 154-10	M E Norckauer LA 53-6
C Klehm Jack Karbens	IL 119-1 NV 91-0	Jimmie Reid VA 49-4
M50-54		Jos Sullivan SC 45-6 Audrey Bergenback TN 31-0
Bob Humphreys	CA 151-2	#World record-new 800g
J Nunez Arana	SC 141-0 133-9	Company of the second
M55-59	of mentals	5000m WALK
Jerry England	IN 137-11	M30-34
Martin Engel Len Olson	NY 135-6 VA 127-0	Jim Heiring WI 21:43.50
Luis Velee	125-9	Terry Harville FL 27:23.10 Alvia Gaskill NC 27:26.30
Pay Carstensen M60-69	NY 110-0	Tim Saiter IL 27:30.40
Dick Bergenback	TN 123-6	M35-39 GA 33:25.80
Phil Brusca	MO 119-0	Ray Funkhouser NJ 22:18.60
Don Reid Jacob Stein	FL 114-1 KY 103-1	Joe Barbuzynski OR 23:28.50 Steve ChristliebFL 30:51.70
Don Henry	NJ 79-4	C Rotchstein FL 37:15.80
M65-69 A U Ricciardi	NV 95-10	M40-44 John Fredericks FL 23:42.40
M70-74	10 75 AND THE REST	Gary Null NY 23:46.80
Tom McDermott Dan Aldrich	FL 139-0 CA 132-8	Gil Amezcua 25:19.40 Neal Schuster WI 27:14.60
Stan Laski	F1 124-4	G Lattarulo MA 28:49.6
Stan Laski Nate Heard	F1 124-4 F1 105-4	Paul Alvord IN 29:52.20
Nate Heard M75-79	Fl 105-4	Paul Alvord IN 29:52.20 M45-49
Nate Heard M75-79 Jim York		Paul Alvord IN 29:52.20 M45-49 Sam Skinner NY 26:08.0 John Knifton TX 26:10.2
Nate Heard M75-79 Jim York Leon Joslin Jack Wood	F1 105-4 CA 101-8 WA 72-2 NC 68-10	Paul Alvord IN 29:52.20 M45-49 Sam Skinner NY 26:08.0 John Knifton TX 26:10.2 Bernie Finch WY 26:46.1
Nate Heard M75-79 Jim York Leon Joslin Jack Wood Gordon Powell	F1 105-4 CA 101-8 WA 72-2	Paul Alvord IN 29:52.20 M45-49 Sam Skinner NY 26:08.0 John Knifton TX 26:10.2
Nate Heard M75-79 Jim York Leon Joslin Jack Wood	F1 105-4 CA 101-8 WA 72-2 NC 68-10	Paul Alvord IN 29:52.20 M45-49 Sam Skinner NY 26:08.0 John Knifton TX 26:10.2 Bernie Finch WY 26:46.1 Robert Brezenk WI 27:47.7 Dale Arthun MT 28:24.6 Walt Lubzik MI 28:52.2
Nate Heard M75-79 Jim York Leon Joslin Jack Wood Gordon Powell M80-84 Burt DeGroot W30-34	F1 105-4 CA 101-8 WA 72-2 NC 68-10 FL 63-4 CA 56-0	Paul Alvord IN 29:52.20 M45-49 Sam Skinner NY 26:08.0 John Knifton TX 26:10.2 Bernie Finch WY 26:46.1 Robert Brezenk WI 27:47.7 Dale Arthun MT 28:24.6 Walt Lubzik MI 28:52.2 Bill Halford FL 29:24.0
Nate Heard M75-79 Jim York Leon Joslin Jack Wood Gordon Powell M80-84 Burt DeGroot W30-34 Sheila Carpenter	F1 105-4 CA 101-8 WA 72-2 NC 68-10 FL 63-4 CA 56-0 CA 94-0	Paul Alvord IN 29:52.20 M45-49 Sam Skinner NY 26:08.0 John Knifton TX 26:10.2 Bernie Finch WY 26:46.1 Robert Brezenk WI 27:47.7 Dale Arthun MT 28:24.6 Walt Lubzik MI 28:52.2 Bill Halford FL 29:24.0 Rex Cleveland FL 29:33.3 Doug Brown FL 30:19.6
Nate Heard M75-79 Jim York Leon Joslin Jack Wood Gordon Powell M80-84 Burt DeGroot W30-34	F1 105-4 CA 101-8 WA 72-2 NC 68-10 FL 63-4 CA 56-0 CA 94-0 CA 88-5	Paul Alvord IN 29:52.20 M45-49 Sam Skinner NY 26:08.0 John Knifton TX 26:10.2 Bernie Finch WY 26:46.1 Robert Brezenk WI 27:47.7 Dale Arthun MT 28:24.6 Walt Lubzik MI 28:52.2 Bill Halford FL 29:24.0 Rex Cleveland Doug Brown FL 30:19.6 Jerry Newsome GA 30:26.2
Nate Heard M75-79 Jim York Leon Joslin Jack Wood Gordon Powell M80-84 Burt DeGroot W30-34 Sheila Carpenter Linn Dunton	F1 105-4 CA 101-8 WA 72-2 NC 68-10 FL 63-4 CA 56-0 CA 94-0	Paul Alvord IN 29:52.20 M45-49 Sam Skinner NY 26:08.0 John Knifton TX 26:10.2 Bernie Finch WY 26:46.1 Robert Brezenk WI 27:47.7 Dale Arthun MT 28:52.2 Bill Halford FL 29:24.0 Rex Cleveland FL 29:33.3 Doug Brown FL 30:19.6 Jerry Newsome GA 30:26.2 Bill Farrell GA 31:04.0
Nate Heard M75-79 Jim York Leon Joslin Jack Wood Gordon Powell M80-84 Burt DeGroot W30-34 Sheila Carpenter Linn Dunton W55-59	F1 105-4 CA 101-8 WA 72-2 NC 68-10 FL 63-4 CA 56-0 CA 94-0 CA 88-5	Paul Alvord IN 29:52.20 M45-49 Sam Skinner NY 26:08.0 John Knifton TX 26:10.2 Bernie Finch WY 26:46.1 Robert Brezenk WI 27:47.7 Dale Arthun MT 28:24.6 Walt Lubzik MI 28:52.2 Bill Halford FL 29:24.0 Rex Cleveland FL 29:33.3 Doug Brown FL 30:19.6 Jerry Newsome GA 30:26.2 Bill Farrell GA 31:04.0 Jerry Wilson FL 35:56.1 John Elwarner MI DQ
Nate Heard M75-79 Jim York Leon Joslin Jack Wood Gordon Powell M80-84 Burt DeGroot W30-34 Sheila Carpenter Linn Dunton W55-59	F1 105-4 CA 101-8 WA 72-2 NC 68-10 FL 63-4 CA 56-0 CA 94-0 CA 88-5	Paul Alvord IN 29:52.20 M45-49 Sam Skinner IV 26:08.0 John Knifton IV 26:10.2 Bernie Finch WY 26:46.1 Robert Brezenk WI 27:47.7 Dale Arthun MT 28:52.2 Bill Halford FL 29:24.0 Rex Cleveland FL 29:23.3 Doug Brown FL 30:19.6 Jerry Newsome GA 30:26.2 Bill Farrell GA 31:04.0 Jerry Wilson FL 35:56.1 John Elwarner MI DQ M50-54
Nate Heard M75-79 Jim York Leon Joslin Jack Wood Gordon Powell M80-84 Burt DeGroot W30-34 Sheila Carpenter Linn Dunton W55-59 Sally Polk	F1 105-4 CA 101-8 WA 72-2 NC 68-10 FL 63-4 CA 56-0 CA 94-0 CA 88-5	Paul Alvord IN 29:52.20 M45-49 Sam Skinner NY 26:08.0 John Knifton TX 26:10.2 Bernie Finch WY 26:46.1 Robert Brezenk WI 27:47.7 Dale Arthun MT 28:24.6 Walt Lubzik MI 28:52.2 Bill Halford FL 29:24.0 Rex Cleveland FL 29:33.3 Doug Brown FL 30:19.6 Jerry Newsome GA 30:26.2 Bill Farrell GA 31:04.0 Jerry Wilson FL 35:556.1 John Elwarner MI DQ
Nate Heard M75-79 Jim York Leon Joslin Jack Wood Gordon Powell M80-84 Burt DeGroot W30-34 Sheila Carpenter Linn Dunton W55-59 Sally Polk JAVELIN M30-34	F1 105-4 CA 101-8 WA 72-2 NC 68-10 FL 63-4 CA 56-0 CA 94-0 CA 88-5 NM 78-6	Paul Alvord IN 29:52.20 M45-49 Sam Skinner IV 26:08.0 John Knifton IV 26:10.2 Bernie Finch WY 26:46.1 Robert Brezenk WI 27:47.7 Dale Arthun MT 28:52.2 Bill Halford FL 29:24.0 Rex Cleveland FL 29:33.3 Doug Brown FL 30:19.6 Jerry Newsome GA 30:26.2 Bill Farrell GA 31:04.0 Jerry Wilson FL 35:56.1 John Elwarner MI DQ M50-54 Gerald Bocci MI 26:55.3 Dick Oliver CA 26:57.6 Bill Saxton FL 33:28.4
Nate Heard M75-79 Jim York Leon Joslin Jack Wood Gordon Powell M80-84 Burt DeGroot W30-34 Sheila Carpenter Linn Dunton W55-59 Sally Polk	F1 105-4 CA 101-8 WA 72-2 NC 68-10 FL 63-4 CA 56-0 CA 94-0 CA 88-5	Paul Alvord IN 29:52.20 M45-49 Sam Skinner John Knifton TX 26:10.2 Bernie Finch WY 26:46.1 Robert Brezenk WI 27:47.7 Dale Arthun MT 28:52.2 Bill Halford FL 29:24.0 Rex Cleveland FL 29:23.3 Doug Brown FL 30:19.6 Jerry Newsome GA 30:26.2 Bill Farrell GA 31:04.0 Jerry Wilson FL 35:56.1 John Elwarner MI DQ M50-54 Gerald Bocci MI 26:55.3 Dick Oliver CA 26:57.6 Bill Saxton FL 33:28.4 Jorge Dorantes
Nate Heard M75-79 Jim York Leon Joslin Jack Wood Gordon Powell M80-84 Burt DeGroot W30-34 Sheila Carpenter Linn Dunton W55-59 Sally Polk JAVELIN M30-34 Scott Bull Jeff Baty M35-39	F1 105-4 CA 101-8 WA 72-2 NC 68-10 FL 63-4 CA 56-0 CA 94-0 CA 88-5 NM 78-6 MD 166-11 LA 159-4	Paul Alvord IN 29:52.20 M45-49 Sam Skinner IV 26:08.0 John Knifton IX 26:10.2 Bermie Finch WY 26:46.1 Robert Brezenk WI 27:47.7 Dale Arthun MT 28:24.6 Walt Lubzik MI 28:52.2 Bill Halford FL 29:24.0 Rex Cleveland FL 29:33.3 Doug Brown FL 30:19.6 Jerry Newsome GA 30:26.2 Bill Farrell GA 31:04.0 Jerry Wilson FL 35:56.1 John Elwarner MI DQ M50-54 Gerald Bocci MI 26:55.3 Dick Oliver CA 26:57.6 Bill Saxton FL 33:28.4 Jorge Dorantes M55-59 Tom White FL 27:11.1
Nate Heard M75-79 Jim York Leon Joslin Jack Wood Gordon Powell M80-84 Burt DeGroot W30-34 Sheila Carpenter Linn Dunton W55-59 Sally Polk JAVELIN M30-34 Scott Bull Jeff Baty M35-39 Bob Sing	F1 105-4 CA 101-8 WA 72-2 NC 68-10 FL 63-4 CA 56-0 CA 94-0 CA 88-5 NM 78-6 MD 166-11 LA 159-4 PA 203-5	Paul Alvord IN 29:52.20 M45-49 Sam Skinner John Knifton TX 26:10.2 Bernie Finch WY 26:46.1 Robert Brezenk WI 27:47.7 Dale Arthun MT 28:52.2 Bill Halford FL 29:24.0 Rex Cleveland Doug Brown FL 30:19.6 Jerry Newsome GA 30:26.2 Bill Farrell GA 31:04.0 Jerry Wilson FL 35:56.1 John Elwarner MI DQ M50-54 Gerald Bocci MI 26:55.3 Dick Oliver CA 26:57.6 Bill Saxton FL 33:28.4 Jorge Dorantes M55-59 Tom White FL 27:11.1 Max Green MI 27:12.0
Nate Heard M75-79 Jim York Leon Joslin Jack Wood Gordon Powell M80-84 Burt DeGroot W30-34 Sheila Carpenter Linn Dunton W55-59 Sally Polk JAVELIN M30-34 Scott Bull Jeff Baty M35-39	F1 105-4 CA 101-8 WA 72-2 NC 68-10 FL 63-4 CA 56-0 CA 94-0 CA 88-5 NM 78-6 MD 166-11 LA 159-4	Paul Alvord IN 29:52.20 M45-49 Sam Skinner John Knifton TX 26:10.2 Bernie Finch WY 26:46.1 Robert Brezenk WI 27:47.7 Dale Arthun MT 28:24.6 Walt Lubzik MI 28:52.2 Bill Halford FL 29:24.0 Rex Cleveland FL 29:23.3 Doug Brown FL 30:19.6 Jerry Newsome GA 30:26.2 Bill Farrell GA 31:04.0 Jerry Wilson FL 35:56.1 John Elwarner MI DQ M50-54 Gerald Bocci MI 26:55.3 Dick Oliver CA 26:57.6 Bill Saxton FL 33:28.4 Jorge Dorantes M55-59 Tom White FL 27:11.1 Max Green MI 27:12.0 Bob Fine FL 28:26.3
Nate Heard M75-79 Jim York Leon Joslin Jack Wood Gordon Powell M80-84 Burt DeGroot W30-34 Sheila Carpenter Linn Dunton W55-59 Sally Polk JAVELIN M30-34 Scott Bull Jeff Baty M35-39 Bob Sing Joe Greenberg Nate Robinson Don Morrison	F1 105-4 CA 101-8 WA 72-2 NC 68-10 FL 63-4 CA 56-0 CA 94-0 CA 88-5 NM 78-6 MD 166-11 LA 159-4 PA 203-5 CA 202-9 FL 179-9 TX 166-1	Paul Alvord IN 29:52.20 M45-49 Sam Skinner John Knifton TX 26:10.2 Bernie Finch WY 26:46.1 Robert Brezenk WI 27:47.7 Dale Arthun MT 28:24.6 Walt Lubzik MI 28:52.2 Bill Halford FL 29:24.0 Rex Cleveland Doug Brown FL 30:19.6 Jerry Newsome GA 30:26.2 Bill Farrell GA 31:04.0 Jerry Wilson FL 35:56.1 John Elwarner MI DQ M50-54 Gerald Bocci MI 26:55.3 Dick Oliver CA 26:57.6 Bill Saxton FL 33:28.4 Jorge Dorantes M55-59 Tom White FL 27:11.1 Max Green MI 27:12.0 Bob Fine FL 28:26.3 Bob Moore AZ 28:56.4 Jim Bryan WA 29:11.0
Nate Heard M75-79 Jim York Leon Joslin Jack Wood Gordon Powell M80-84 Burt DeGroot W30-34 Sheila Carpenter Linn Dunton W55-59 Sally Polk JAVELIN M30-34 Scott Bull Jeff Baty M35-39 Bob Sing Joe Greenberg Nate Robinson Don Morrison Richard Watson	F1 105-4 CA 101-8 WA 72-2 NC 68-10 FL 63-4 CA 56-0 CA 94-0 CA 88-5 NM 78-6 MD 166-11 LA 159-4 PA 203-5 CA 202-9 FL 179-9 TX 166-1 TN 152-5	Paul Alvord IN 29:52.20 M45-49 Sam Skinner JOhn Knifton TX 26:10.2 Bernie Finch WY 26:46.1 Robert Brezenk WI 27:47.7 Dale Arthun MT 28:22.6 Bill Halford FL 29:24.0 Rex Cleveland Doug Brown FL 30:19.6 Jerry Newsome GA 30:26.2 Bill Farrell GA 31:04.0 Jerry Wilson FL 35:56.1 John Elwarner MI DQ M50-54 Gerald Bocci MI 26:55.3 Dick Oliver CA 26:57.6 Bill Saxton FL 33:28.4 Jorge Dorantes M55-59 Tom White FL 27:11.1 Max Green MI 27:12.0 Bob Fine FL 28:26.3 Bob Moore AZ 28:56.4 Jim Bryan WA 29:11.0 Wayne Nicoll GA 29:11.2
Nate Heard M75-79 Jim York Leon Joslin Jack Wood Gordon Powell M80-84 Burt DeGroot W30-34 Sheila Carpenter Linn Dunton W55-59 Sally Polk JAVELIN M30-34 Scott Bull Jeff Baty M35-39 Bob Sing Joe Greenberg Nate Robinson Don Morrison	F1 105-4 CA 101-8 WA 72-2 NC 68-10 FL 63-4 CA 56-0 CA 94-0 CA 88-5 NM 78-6 MD 166-11 LA 159-4 PA 203-5 CA 202-9 FL 179-9 TX 166-1	Paul Alvord IN 29:52.20 M45-49 Sam Skinner JOhn Knifton TX 26:10.2 Bernie Finch WY 26:46.1 Robert Brezenk WI 27:47.7 Dale Arthun MT 28:24.6 Walt Lubzik MI 28:52.2 Bill Halford FL 29:24.0 Rex Cleveland Doug Brown FL 30:19.6 Jerry Newsome GA 30:26.2 Bill Farrell GA 31:04.0 Jerry Wilson FL 35:56.1 John Elwarner MI DQ M50-54 Gerald Bocci MI 26:55.3 Dick Oliver CA 26:57.6 Bill Saxton FL 33:28.4 Jorge Dorantes M55-59 Tom White FL 27:11.1 Max Green MI 27:12.0 Bob Fine FL 28:26.3 Bob Moore AZ 28:56.4 Jim Bryan WA 29:11.0 Wayne Nicoll GA 29:11.2 Leo Rivera NY 31:10.6
Nate Heard M75-79 Jim York Leon Joslin Jack Wood Gordon Powell M80-84 Burt DeGroot W30-34 Sheila Carpenter Linn Dunton W55-59 Sally Polk JAVELIN M30-34 Scott Bull Jeff Baty M35-39 Bob Sing Joe Greenberg Nate Robinson Don Morrison Richard Watson Paul Browm M40-44 Ed Morland	F1 105-4 CA 101-8 WA 72-2 NC 68-10 FL 63-4 CA 56-0 CA 94-0 CA 88-5 NM 78-6 MD 166-11 LA 159-4 PA 203-5 CA 202-9 FL 179-9 TX 166-1 TN 152-5 F1 131-6 KS#201-7	Paul Alvord IN 29:52.20 M45-49 Sam Skinner John Knifton TX 26:10.2 Bernie Finch WY 26:46.1 Robert Brezenk Dale Arthun MT 28:24.6 Walt Lubzik MI 28:52.2 Bill Halford FL 29:24.0 Rex Cleveland Doug Brown FL 30:19.6 Jerry Newsome GA 30:26.2 Bill Farrell GA 31:04.0 Jerry Wilson FL 35:56.1 John Elwarner MI DQ M50-54 Gerald Bocci MI 26:55.3 Dick Oliver CA 26:57.6 Bill Saxton FL 33:28.4 Jorge Dorantes M55-59 Tom White FL 27:11.1 Max Green MI 27:12.0 Bob Fine FL 28:26.3 Bob Moore AZ 28:56.4 Jim Bryan WA 29:11.0 Wayne Nicoll GA 29:11.2 Leo Rivera NY 31:10.6 M60-64 Robert Mimm NJ 27:21.9
Nate Heard M75-79 Jim York Leon Joslin Jack Wood Gordon Powell M80-84 Burt DeGroot W30-34 Sheila Carpenter Linn Dunton W55-59 Sally Polk JAVELIN M30-34 Scott Bull Jeff Baty M35-39 Bob Sing Joe Greenberg Nate Robinson Don Morrison Richard Watson Paul Brown M40-44 Ed Morland Terry Halmi	F1 105-4 CA 101-8 WA 72-2 NC 68-10 FL 63-4 CA 56-0 CA 94-0 CA 88-5 NM 78-6 MD 166-11 LA 159-4 PA 203-5 CA 202-9 FL 179-9 TX 166-1 TN 152-5 F1 131-6 KS#201-7 PA 194-3	Paul Alvord IN 29:52.20 M45-49 Sam Skinner NY 26:08.0 John Knifton TX 26:10.2 Bernie Finch WY 26:46.1 Robert Brezenk WI 27:47.7 Dale Arthun MT 28:24.6 Walt Lubzik MI 28:52.2 Bill Halford FL 29:33.3 Doug Brown FL 30:19.6 Jerry Newsome GA 30:26.2 Bill Farrell GA 31:04.0 Jerry Wilson FL 35:56.1 John Elwarner MI DQ M50-54 Gerald Bocci MI 26:55.3 Dick Oliver GA 26:57.6 Bill Saxton FL 33:28.4 Jorge Dorantes M55-59 Tom White FL 27:11.1 Max Green MI 27:12.0 Bob Fine FL 28:26.3 Bob Moore AZ 28:56.4 Jim Bryan Waye Nicoll GA 29:11.2 Leo Rivera NY 31:10.6 M60-64 Robert Mimm Joe Vituoci OH 31:22.8
Nate Heard M75-79 Jim York Leon Joslin Jack Wood Gordon Powell M80-84 Burt DeGroot W30-34 Sheila Carpenter Linn Dunton W55-59 Sally Polk JAVELIN M30-34 Scott Bull Jeff Baty M35-39 Bob Sing Joe Greenberg Nate Robinson Don Morrison Richard Watson Paul Brown M40-44 Ed Morland Terry Halmi Bill Buffaloe R Vlaardingerbrood	F1 105-4 CA 101-8 WA 72-2 NC 68-10 FL 63-4 CA 56-0 CA 94-0 CA 88-5 NM 78-6 MD 166-11 LA 159-4 PA 203-5 CA 202-9 FL 179-9 TX 166-1 TN 152-5 F1 131-6 KS#201-7 PA 194-3 PA 188-3 ExFL 175-10	Paul Alvord IN 29:52.20 M45-49 Sam Skinner IV 26:08.0 John Knifton IX 26:10.2 Bermie Finch IV 26:10.2 Bill Balford IV 28:52.2 Bill Halford IV 29:33.3 Doug Brown IV 30:19.6 Jerry Newsome IV 30:19.6 Jerry Newsome IV 30:19.6 Jerry Wilson IV 30:19.6 Bill Saxton IV 30:26.5 Bill Saxton IV 30:26.5 Bill Saxton IV 33:28.4 Jorge Dorantes IV 33:28.4 Jorge Dorantes IV 37:12.0 Bob Fine IV 28:26.3 Bob Moore IV 28:26.3 Bob Moore IV 28:26.4 Jim Bryan IV 30:10.6 M60-64 Robert Mimm IV 27:21.9 Joe Vitucci IV 31:22.8 Joe Lavenberg IV 32:03.0
Nate Heard M75-79 Jim York Leon Joslin Jack Wood Gordon Powell M80-84 Burt DeGroot W30-34 Sheila Carpenter Linn Dunton W55-59 Sally Polk JAVELIN M30-34 Scott Bull Jeff Baty M35-39 Bob Sing Joe Greenberg Nate Robinson Don Morrison Richard Watson Paul Brown M40-44 Ed Morland Terry Halmi Bill Buffaloe R Vlaardingerbrood Glenn Weaver	F1 105-4 CA 101-8 WA 72-2 NC 68-10 FL 63-4 CA 56-0 CA 94-0 CA 88-5 NM 78-6 MD 166-11 LA 159-4 PA 203-5 CA 202-9 FL 179-9 TX 166-1 TN 152-5 F1 131-6 KS#201-7 PA 194-3 PA 188-3 **FL 175-10 NJ 168-9	Paul Alvord IN 29:52.20 M45-49 Sam Skinner John Knifton TX 26:10.2 Bernie Finch WY 26:46.1 Robert Brezenk Dale Arthun MT 28:24.6 Walt Lubzik MI 28:52.2 Bill Halford FL 29:24.0 Rex Cleveland Doug Brown FL 30:19.6 Jerry Newsome GA 30:26.2 Bill Farrell GA 31:04.0 Jerry Wilson FL 35:56.1 John Elwarner MI DQ M50-54 Gerald Bocci MI 26:55.3 Dick Oliver CA 26:57.6 Bill Saxton FL 33:28.4 Jorge Dorantes MI 27:12.0 Bob Fine FL 27:11.1 Max Green MI 27:12.0 Bob Fine FL 28:26.3 Bob Moore AZ 28:56.4 Jim Bryan WA 29:11.0 Wayne Nicoll GA 29:11.2 Leo Rivera NY 31:10.6 M60-64 Robert Mimm NJ 27:21.9 Joe Vitucci Joe Lavenberg AT Clevenger MA 33:34.0 SC 33:44.8
Nate Heard M75-79 Jim York Leon Joslin Jack Wood Gordon Powell M80-84 Burt DeGroot W30-34 Sheila Carpenter Linn Dunton W55-59 Sally Polk JAVELIN M30-34 Scott Bull Jeff Baty M35-39 Bob Sing Joe Greenberg Nate Robinson Don Morrison Richard Watson Paul Brown M40-44 Ed Morland Terry Halmi Bill Buffaloe R Vlaardingerbrood	F1 105-4 CA 101-8 WA 72-2 NC 68-10 FL 63-4 CA 56-0 CA 94-0 CA 88-5 NM 78-6 MD 166-11 LA 159-4 PA 203-5 CA 202-9 FL 179-9 TX 166-1 TN 152-5 F1 131-6 KS#201-7 PA 194-3 PA 188-3 ExFL 175-10	Paul Alvord IN 29:52.20 M45-49 Sam Skinner NY 26:08.0 John Knifton TX 26:10.2 Bermie Finch WY 26:46.1 Robert Brezenk WI 27:47.7 Dale Arthun MT 28:24.6 Walt Lubzik MI 28:52.2 Bill Halford FL 29:33.3 Doug Brown FL 30:19.6 Jerry Newsome GA 30:26.2 Bill Farrell GA 31:04.0 Jerry Wilson FL 35:56.1 John Elwarner MI DQ M50-54 Gerald Bocci MI 26:55.3 Dick Oliver CA 26:57.6 Bill Saxton FL 33:28.4 Jorge Dorantes M55-59 Tom White FL 27:11.1 Max Green MI 27:12.0 Bob Fine FL 28:26.3 Bob Moore AZ 28:56.4 Jim Bryan WA 29:11.0 Wayne Nicoll GA 29:11.2 Leo Rivera NY 31:10.6 M60-64 Robert Mimm NJ 27:21.9 Joe Lavenberg AT Clevenger WA 33:344.0 Jerome Kauffman FL 36:32.3
Nate Heard M75-79 Jim York Leon Joslin Jack Wood Gordon Powell M80-84 Burt DeGroot W30-34 Sheila Carpenter Linn Dunton W55-59 Sally Polk JAVELIN M30-34 Scott Bull Jeff Baty M35-39 Bob Sing Joe Greenberg Nate Robinson Don Morrison Richard Watson Paul Brown M40-44 Ed Morland Terry Halmi Bill Buffaloe R Vlaardingerbroo Glenn Weaver Bill Busby M45-49 George Reynolds	F1 105-4 CA 101-8 WA 72-2 NC 68-10 FL 63-4 CA 56-0 CA 94-0 CA 88-5 NM 78-6 MD 166-11 LA 159-4 PA 203-5 CA 202-9 FL 179-9 TX 166-1 TN 152-5 F1 131-6 KS#201-7 PA 194-3 PA 188-3 EXFL 175-10 NJ 168-9 NC 145-7 PA#172-0	Paul Alvord IN 29:52.20 M45-49 Sam Skinner John Knifton TX 26:10.2 Bernie Finch WY 26:46.1 Robert Brezenk WI 27:47.7 Dale Arthun MT 28:24.6 Walt Lubzik MI 28:52.2 Bill Halford FL 29:33.3 Doug Brown FL 30:19.6 Jerry Newsome GA 30:26.2 Bill Farrell GA 31:04.0 Jerry Wilson FL 35:56.1 John Elwarner MI DQ M50-54 Gerald Bocci MI 26:55.3 Dick Oliver CA 26:57.6 Bill Saxton FL 33:28.4 Jorge Dorantes MI 27:12.0 Bob Moore AL 28:56.3 Bob Moore MI 27:12.0 Bob Fine FL 27:11.1 Max Green MI 27:12.0 Bob Fine FL 28:26.3 Bob Moore AL 28:56.4 Jim Bryan WA 29:11.0 Wayne Nicoll GA 29:11.2 Leo Rivera NY 31:10.6 M60-64 Robert Mimm NJ 27:21.9 Joe Vitucci OH 31:22.8 Joe Lavenberg JJ 32:03.0 Art Clevenger WA 33:34.0 SC 33:44.8
Nate Heard M75-79 Jim York Leon Joslin Jack Wood Gordon Powell M80-84 Burt DeGroot W30-34 Sheila Carpenter Linn Dunton W55-59 Sally Polk JAVELIN M30-34 Scott Bull Jeff Baty M35-39 Bob Sing Joe Greenberg Nate Robinson Don Morrison Richard Watson Paul Brown M40-44 Ed Morland Terry Halmi Bill Buffaloe R Vlaardingerbroo Glenn Weaver Bill Busby M45-49 George Reynolds Lloyd Higgins	F1 105-4 CA 101-8 WA 72-2 NC 68-10 FL 63-4 CA 56-0 CA 94-0 CA 88-5 NM 78-6 MD 166-11 LA 159-4 PA 203-5 CA 202-9 FL 179-9 TX 166-1 TN 152-5 F1 131-6 KS#201-7 PA 194-3 PA 188-3 ExFL 175-10 NJ 168-9 NC 145-7 PA#172-0 CA 164-11	Paul Alvord IN 29:52.20 M45-49 Sam Skinner
Nate Heard M75-79 Jim York Leon Joslin Jack Wood Gordon Powell M80-84 Burt DeGroot W30-34 Sheila Carpenter Linn Dunton W55-59 Sally Polk JAVELIN M30-34 Scott Bull Jeff Baty M35-39 Bob Sing Joe Greenberg Nate Robinson Don Morrison Richard Watson Paul Brown M40-44 Ed Morland Terry Halmi Bill Buffaloe R Vlaardingerbroo Glenn Weaver Bill Busby M45-49 George Reynolds	F1 105-4 CA 101-8 WA 72-2 NC 68-10 FL 63-4 CA 56-0 CA 94-0 CA 88-5 NM 78-6 MD 166-11 LA 159-4 PA 203-5 CA 202-9 FL 179-9 TX 166-1 TN 152-5 F1 131-6 KS#201-7 PA 194-3 PA 188-3 EXFL 175-10 NJ 168-9 NC 145-7 PA#172-0	Paul Alvord IN 29:52.20 M45-49 Sam Skinner IV 26:08.0 John Knifton IX 26:10.2 Bermie Finch IV 26:10.2 Bill Farrell IV 28:52.2 Bill Halford IV 28:52.2 Bill Halford IV 29:33.3 Doug Brown IV 30:19.6 Jerry Newsome IV 30:19.6 Jerry Wilson IV 30:19.6 Jerry Wilson IV 30:56.1 John Elwarner IV DQ M50-54 Gerald Bocci IV 26:55.3 Dick Oliver IV 33:28.4 Jorge Dorantes IV 33:28.4 Jorge Dorantes IV 27:11.1 Max Green IV 27:11.1 Max Green IV 28:26.3 Bob Fine IV 28:26.3 Bob Fine IV 28:26.3 Bob Fine IV 28:26.3 Bob Moore IV 28:56.4 Jim Bryan IV 29:11.0 Wayne Nicoll IV 29:11.0 Wayne Nicoll IV 29:11.0 M60-64 Robert Mimm IV 27:21.9 Joe Vitucci IV 31:22.8 Joe Lavenberg IV 32:03.0 Art Clevenger IV 32:03.0 Art Clevenger IV 33:344.8 Jerome Kauffman IV 36:58.5 M65-69 Harold Wright IV 30:30:30.6 G Heller IV 30:30.9
Nate Heard M75-79 Jim York Leon Joslin Jack Wood Gordon Powell M80-84 Burt DeGroot W30-34 Sheila Carpenter Linn Dunton W55-59 Sally Polk JAVELIN M30-34 Scott Bull Jeff Baty M35-39 Bob Sing Joe Greenberg Nate Robinson Don Morrison Richard Watson Paul Brown M40-44 Ed Morland Terry Halmi Bill Buffaloe R Vlaardingerbroo Glenn Weaver Bill Busby M45-49 George Reynolds Lloyd Higgins Eulogio Arroyo Jack Karbens Carl Klehm	F1 105-4 CA 101-8 WA 72-2 NC 68-10 FL 63-4 CA 56-0 CA 94-0 CA 88-5 NM 78-6 MD 166-11 IA 159-4 PA 203-5 CA 202-9 FL 179-9 TX 166-1 TN 152-5 F1 131-6 KS#201-7 PA 194-3 PA 188-3 Extl 175-10 NJ 168-9 NC 145-7 PA#172-0 CA 164-11 130-1	Paul Alvord IN 29:52.20 M45-49 Sam Skinner John Knifton TX 26:10.2 Bernie Finch WY 26:46.1 Robert Brezenk Dale Arthun MT 28:24.6 Walt Lubzik MI 28:52.2 Bill Halford FL 29:24.0 Rex Cleveland Doug Brown FL 30:19.6 Jerry Newsome GA 30:26.2 Bill Farrell GA 31:04.0 Jerry Wilson FL 35:56.1 John Elwarner MI DQ M50-54 Gerald Bocci MI 26:55.3 Dick Oliver CA 26:57.6 Bill Saxton FL 33:28.4 Jorge Dorantes MI 27:12.0 Bob Moore AZ 28:56.4 Jim Bryan MA 29:11.0 Wayne Nicoll GA 29:11.2 Leo Rivera NY 31:10.6 M60-64 Robert Mimm NJ 27:21.9 Joe Vitucci OH 31:22.8 Joe Lavenberg JJ 32:03.0 Art Clevenger MA 33:34.0 Jerone Kaufman FL 36:32.3 Sandy Crawford M65-69 Harold Wright CO 30:30.6
Nate Heard M75-79 Jim York Leon Joslin Jack Wood Gordon Powell M80-84 Burt DeGroot W30-34 Sheila Carpenter Linn Dunton W55-59 Sally Polk JAVELIN M30-34 Scott Bull Jeff Baty M35-39 Bob Sing Joe Greenberg Nate Robinson Don Morrison Richard Watson Paul Brown M40-44 Ed Morland Terry Halmi Bill Buffaloe R Vlaardingerbroo Glenn Weaver Bill Busby M45-49 George Reynolds Lloyd Higgins Eulogio Arroyo Jack Karbens Carl Klehm M50-54	F1 105-4 CA 101-8 WA 72-2 NC 68-10 FL 63-4 CA 56-0 CA 94-0 CA 88-5 NM 78-6 MD 166-11 IA 159-4 PA 203-5 CA 202-9 FL 179-9 TX 166-1 TN 152-5 F1 131-6 KS#201-7 PA 194-3 PA 188-3 ExFL 175-10 NJ 168-9 NC 145-7 PA#172-0 CA 164-11 130-1 NV 128-2 IL 80-6	Paul Alvord IN 29:52.20 M45-49 Sam Skinner NY 26:08.0 John Knifton TX 26:10.2 Bermie Finch WY 26:46.1 Robert Brezenk WI 27:47.7 Dale Arthun MT 28:24.6 Walt Lubzik MI 28:52.2 Bill Halford FL 29:33.3 Doug Brown FL 30:19.6 Jerry Newsome GA 30:26.2 Bill Farrell GA 31:04.0 Jerry Wilson FL 35:56.1 John Elwarner MI DQ M50-54 Gerald Bocci MI 26:55.3 Dick Oliver GA 26:57.6 Bill Saxton FL 33:28.4 Jorge Dorantes M55-59 Tom White FL 27:11.1 Max Green MI 27:12.0 Bob Fine FL 28:26.3 Bob Moore AZ 28:56.4 Jim Bryan WA 29:11.0 Wayne Nicoll GA 29:11.2 Leo Rivera NY 31:10.6 M60-64 Robert Mimm NJ 27:21.9 Joe Vitucci OH 31:22.8 Joe Lavenberg NJ 32:03.0 Art Clevenger NJ 32:03.0 M55-69 Harold Wright G 30:30.6 G Heller NJ 30:39.9 Tim Dyas NJ 31:58.9 Newlie Hewson DC 33:40.5 Jim Gross TX 33:46.0
Nate Heard M75-79 Jim York Leon Joslin Jack Wood Gordon Powell M80-84 Burt DeGroot W30-34 Sheila Carpenter Linn Dunton W55-59 Sally Polk JAVELIN M30-34 Scott Bull Jeff Baty M35-39 Bob Sing Joe Greenberg Nate Robinson Don Morrison Richard Watson Paul Brown M40-44 Ed Morland Terry Halmi Bill Buffaloe R Vlaardingerbroo Glenn Weaver Bill Busby M45-49 George Reynolds Lloyd Higgins Eulogio Arroyo Jack Karbens Carl Klehm	F1 105-4 CA 101-8 WA 72-2 NC 68-10 FL 63-4 CA 56-0 CA 94-0 CA 88-5 NM 78-6 MD 166-11 LA 159-4 PA 203-5 CA 202-9 FL 179-9 TX 166-1 TN 152-5 F1 131-6 KS#201-7 PA 194-3 PA 188-3 PA 188-6 CA 194-6	Paul Alvord IN 29:52.20 M45-49 Sam Skinner John Knifton TX 26:10.2 Bermie Finch WI 26:46.1 Robert Brezenk WI 27:47.7 Dale Arthun MT 28:24.6 Walt Lubzik MI 28:52.2 Bill Halford FL 29:33.3 Doug Brown FL 30:19.6 Jerry Newsome GA 30:26.2 Bill Farrell GA 31:04.0 Jerry Wilson FL 35:56.1 John Elwarner MI DQ M50-54 Gerald Bocci MI 26:55.3 Dick Oliver CA 26:57.6 Bill Saxton FL 33:28.4 Jorge Dorantes M55-59 Tom White FL 27:11.1 Max Green MI 27:212.0 Bob Fine FL 28:26.3 Bob Moore AZ 28:56.4 Jim Bryan WA 29:11.0 Wayne Nicoll GA 29:11.2 Leo Rivera NY 31:10.6 M60-64 Robert Mimm MJ 27:21.9 Joe Vitucci OH 31:22.8 Joe Lavenberg MJ 32:03.0 Art Clevenger John Snaden Jerome Kauffman FL 36:32.3 Sandy Crawford M65-69 Harold Wright OJ 30:30.6 G Heller NJ 30:39.9 Tim Dyas NJ 31:58.9 Newlie Hewson Joe Burke TX 33:46.0 Jim Gross TX 33:46.0 Jim Gross TX 33:46.0 Joe Burke TX 33:55.2
Nate Heard M75-79 Jim York Leon Joslin Jack Wood Gordon Powell M80-84 Burt DeGroot W30-34 Sheila Carpenter Linn Dunton W55-59 Sally Polk JAVELIN M30-34 Scott Bull Jeff Baty M35-39 Bob Sing Joe Greenberg Nate Robinson Don Morrison Richard Watson Paul Brown M40-44 Ed Morland Terry Halmi Bill Buffaloe R Vlaardingerbroo Glenn Weaver Bill Busby M45-49 George Reynolds Lloyd Higgins Eulogio Arroyo Jack Karbens Carl Klehm M50-54 Larry Stuart Wm Duckworth Phil Scudieri	F1 105-4 CA 101-8 WA 72-2 NC 68-10 FL 63-4 CA 56-0 CA 94-0 CA 88-5 NM 78-6 MD 166-11 LA 159-4 PA 203-5 CA 202-9 FL 179-9 TX 166-1 TN 152-5 F1 131-6 KS#201-7 PA 194-3 PA 188-3 ExFL 175-10 NJ 168-9 NC 145-7 PA#172-0 CA 164-11 130-1 NV 128-2 IL 80-6 CA 194-6 GA 181-6 VA 149-9	Paul Alvord IN 29:52.20 M45-49 Sam Skinner
Nate Heard M75-79 Jim York Leon Joslin Jack Wood Gordon Powell M80-84 Burt DeGroot W30-34 Sheila Carpenter Linn Dunton W55-59 Sally Polk JAVELIN M30-34 Scott Bull Jeff Baty M35-39 Bob Sing Joe Greenberg Nate Robinson Don Morrison Richard Watson Paul Brown M40-44 Ed Morland Terry Halmi Bill Buffaloe R Vlaardingerbroc Glenn Weaver Bill Busby M45-49 George Reynolds Lloyd Higgins Eulogio Arroyo Jack Karbens Carl Klehm M50-54 Larry Stuart Wm Duckworth Phil Scudieri Bob Youngs	F1 105-4 CA 101-8 WA 72-2 NC 68-10 FL 63-4 CA 56-0 CA 94-0 CA 88-5 NM 78-6 MD 166-11 LA 159-4 PA 203-5 CA 202-9 FL 179-9 TX 166-1 TN 152-5 F1 131-6 KS#201-7 PA 194-3 PA 188-3 PA 188-6 CA 194-6	Paul Alvord IN 29:52.20 M45-49 Sam Skinner John Knifton TX 26:10.2 Bermie Finch W2 26:46.1 Robert Brezenk WI 27:47.7 Dale Arthun MT 28:24.6 Walt Lubzik MI 28:52.2 Bill Halford FL 29:33.3 Doug Brown FL 30:19.6 Jerry Newsome GA 30:26.2 Bill Farrell GA 31:04.0 Jerry Wilson FL 35:56.1 John Elwarner MI DQ M50-54 Gerald Bocci MI 26:55.3 Dick Oliver FL 33:28.4 Jorge Dorantes M55-59 Tom White FL 27:11.1 Max Green MI 27:12.0 Bob Fine FL 28:26.3 Bob Moore AZ 28:56.4 Jim Bryan WA 29:11.0 Wayne Nicoll GA 29:11.2 Leo Rivera NY 31:10.6 M60-64 Robert Mimm NJ 27:21.9 Joe Vitucci OH 31:22.8 Joe Lavenberg NJ 32:03.0 Art Clevenger NJ 31:10.6 M65-69 Harold Wright OJ 30:30.6 G Heller NJ 30:39.9 Tim Dyas NJ 31:58.9 Newlie Hewson DJ 33:40.5 Jim Gross TX 33:46.0 Joe Burke TX 33:55.2 Paul Geyer FL 33:58.3 John Evans TX 34:49.1
Nate Heard M75-79 Jim York Leon Joslin Jack Wood Gordon Powell M80-84 Burt DeGroot W30-34 Sheila Carpenter Linn Dunton W55-59 Sally Polk JAVELIN M30-34 Scott Bull Jeff Baty M35-39 Bob Sing Joe Greenberg Nate Robinson Don Morrison Richard Watson Paul Brown M40-44 Ed Morland Terry Halmi Bill Buffaloe R Vlaardingerbroo Glenn Weaver Bill Busby M45-49 George Reynolds Lloyd Higgins Eulogio Arroyo Jack Karbens Carl Klehm M50-54 Larry Stuart Wm Duckworth Phil Scudieri	F1 105-4 CA 101-8 WA 72-2 NC 68-10 FL 63-4 CA 56-0 CA 94-0 CA 88-5 NM 78-6 MD 166-11 IA 159-4 PA 203-5 CA 202-9 FL 179-9 TX 166-1 TN 152-5 F1 131-6 KS#201-7 PA 194-3 PA 188-3 ExFL 175-10 NJ 168-9 NC 145-7 PA#172-0 CA 164-11 130-1 NV 128-2 IL 80-6 CA 194-6 GA 181-6 VA 149-9 CN 147-0	Paul Alvord IN 29:52.20 M45-49 Sam Skinner John Knifton TX 26:10.2 Bermie Finch Wi 26:46.1 Robert Brezenk Wi 27:47.7 Dale Arthun MT 28:24.6 Walt Lubzik MI 28:52.2 Bill Halford FL 29:24.0 Rex Cleveland FL 29:33.3 Doug Brown FL 30:19.6 Jerry Newsome GA 30:26.2 Bill Farrell GA 31:04.0 Jerry Wilson FL 35:56.1 John Elwarner MI DQ M50-54 Gerald Bocci MI 26:55.3 Dick Oliver CA 26:57.6 Bill Saxton FL 33:28.4 Jorge Dorantes M55-59 Tom White FL 27:11.1 Max Green MI 27:12.0 Bob Fine FL 28:26.3 Bob Moore AZ 28:56.4 Jim Bryan Wa 29:11.0 Mayne Nicoll GA 29:11.2 Leo Rivera NY 31:10.6 M60-64 Robert Mimm NJ 27:21.9 Joe Vitucci Joe Lavenberg NJ 32:03.0 Art Clevenger NJ 32:03.0 Art Clevenger NJ 32:03.0 Art Clevenger NJ 30:39.9 Art Clevenger NJ 30:39.9 Tim Dyas NJ 31:58.9 Newlie Hewson DC 33:46.0 Jim Gross TX 33:46.0 Joe Burke TX 33:55.2 Paul Geyer FL 33:58.3 John Evans TX 34:49.1 M70-74 Max Gould 29:45.8
Nate Heard M75-79 Jim York Leon Joslin Jack Wood Gordon Powell M80-84 Burt DeGroot W30-34 Sheila Carpenter Linn Dunton W55-59 Sally Polk JAVELIN M30-34 Scott Bull Jeff Baty M35-39 Bob Sing Joe Greenberg Nate Robinson Don Morrison Richard Watson Paul Brown M40-44 Ed Morland Terry Halmi Bill Buffaloe R Vlaardingerbroc Glenn Weaver Bill Busby M45-49 George Reynolds Lloyd Higgins Eulogio Arroyo Jack Karbens Carl Klehm M50-54 Larry Stuart Wm Duckworth Phil Scudieri Bob Younos Hal Smith Harold Creson M55-59	F1 105-4 CA 101-8 WA 72-2 NC 68-10 FL 63-4 CA 56-0 CA 94-0 CA 88-5 NM 78-6 MD 166-11 IA 159-4 PA 203-5 CA 202-9 FL 179-9 TX 166-1 TN 152-5 F1 131-6 KS#201-7 PA 194-3 PA 188-3 ExFL 175-10 NJ 168-9 NC 145-7 PA#172-0 CA 164-11 130-1 NV 128-2 IL 80-6 CA 194-6 GA 181-6 VA 149-9 CN 147-0 CA 136-3 AZ 102-6	Paul Alvord IN 29:52.20 M45-49 Sam Skinner John Knifton TX 26:10.2 Bermie Finch WY 26:46.1 Robert Brezenk WI 27:47.7 Dale Arthun MT 28:24.6 Walt Lubzik MI 28:52.2 Bill Halford FL 29:33.3 Doug Brown FL 30:19.6 Jerry Newsome GA 30:26.2 Bill Farrell GA 31:04.0 Jerry Wilson FL 35:56.1 John Elwarner MI DQ M50-54 Gerald Bocci MI 26:55.3 Dick Oliver FL 33:28.4 Jorge Dorantes M55-59 Tom White FL 27:11.1 Max Green MI 27:12.0 Bob Fine FL 28:26.3 Bob Moore AZ 28:56.4 Jim Bryan WA 29:11.0 Wayne Nicoll GA 29:11.2 Leo Rivera NY 31:10.6 M60-64 Robert Mimm NJ 27:21.9 Joe Vitucci OH 31:22.8 John Snaden SC 33:44.0 Scale Lavenberg NJ 32:03.0 Art Clevenger NJ 32:34.0 John Snaden SC 33:44.8 John Snaden SC 33:46.0 Joe Burke NJ 30:39.9 Tim Dyas NJ 31:58.9 Newlie Hewson DC 33:40.5 Jim Gross TX 33:46.0 Joe Burke TX 33:55.2 Paul Geyer FL 33:24.1 M70-74 Max Gould 29:45.8 Don Johnson NJ 32:12.2 Ery Luchs FL 33:24.1
Nate Heard M75-79 Jim York Leon Joslin Jack Wood Gordon Powell M80-84 Burt DeGroot W30-34 Sheila Carpenter Linn Dunton W55-59 Sally Polk JAVELIN M30-34 Scott Bull Jeff Baty M35-39 Bob Sing Joe Greenberg Nate Robinson Don Morrison Richard Watson Paul Brown M40-44 Ed Morland Terry Halmi Bill Buffaloe R Vlaardingerbroo Glenn Weaver Bill Busby M45-49 George Reynolds Lloyd Higgins Eulogio Arroyo Jack Karbens Carl Klehm M50-54 Larry Stuart Wm Duckworth Phil Scudieri Bob Younos Hal Smith Harold Creson M55-59 Jack Shields	F1 105-4 CA 101-8 WA 72-2 NC 68-10 FL 63-4 CA 56-0 CA 94-0 CA 88-5 NM 78-6 MD 166-11 LA 159-4 PA 203-5 CA 202-9 FL 179-9 TX 166-1 TN 152-5 F1 131-6 KS#201-7 PA 194-3 PA 188-3 PA	Paul Alvord IN 29:52.20 M45-49 Sam Skinner John Knifton TX 26:10.2 Bermie Finch WY 26:46.1 Robert Brezenk WI 27:47.7 Dale Arthun MT 28:24.6 Walt Lubzik MI 28:52.2 Bill Halford FL 29:33.3 Doug Brown FL 30:19.6 Jerry Newsome GA 30:26.2 Bill Farrell GA 31:04.0 Jerry Wilson FL 35:56.1 John Elwarner MI DQ M50-54 Gerald Bocci MI 26:55.3 Dick Oliver CA 26:57.6 Bill Saxton FL 33:28.4 Jorge Dorantes M55-59 Tom White FL 27:11.1 Max Green MI 27:21.2 Bob Fine FL 28:26.3 Bob Moore AZ 28:56.4 Jim Bryan WA 29:11.0 Wayne Nicoll GA 29:11.2 Leo Rivera NY 31:10.6 M60-64 Robert Mimm MJ 27:21.9 Joe Vitucci CH 31:22.8 Joe Lavenberg MJ 32:03.0 Art Clevenger MJ 32:03.0 Art Clevenger MJ 33:34.0 Jerome Kauffman FL 36:32.3 Sandy Crawford M65-69 Harold Wright CD 30:30.6 G Heller NJ 30:39.9 Tim Dyas NJ 31:58.9 Newlie Hewson DC 33:46.0 Jim Gross TX 33:46.0 John Svans TX 33:48.3 John Evans TX 34:49.1 M70-74 Max Gould Don Johnson NJ 32:12.2 Erv Luchs FL 33:24.1 Harry Drazin NJ 36:30.1
Nate Heard M75-79 Jim York Leon Joslin Jack Wood Gordon Powell M80-84 Burt DeGroot W30-34 Sheila Carpenter Linn Dunton W55-59 Sally Polk JAVELIN M30-34 Scott Bull Jeff Baty M35-39 Bob Sing Joe Greenberg Nate Robinson Don Morrison Richard Watson Paul Brown M40-44 Ed Morland Terry Halmi Bill Buffaloe R Vlaardingerbroo Glenn Weaver Bill Busby M45-49 George Reynolds Lloyd Higgins Eulogio Arroyo Jack Karbens Carl Klehm M50-54 Larry Stuart Wm Duckworth Phil Scudieri Bob Youngs Hal Smith Harold Creson M55-59 Jack Shields Randy Cooper Phil Mulkey	F1 105-4 CA 101-8 WA 72-2 NC 68-10 FL 63-4 CA 56-0 CA 94-0 CA 88-5 NM 78-6 MD 166-11 LA 159-4 PA 203-5 CA 202-9 FL 179-9 TX 166-1 TN 152-5 FI 131-6 KS#201-7 PA 194-3 PA 188-3 PA 194-6 GA 181-6 VA 149-9 CN 147-0 CA 136-3 AZ 102-6 GA#150-9 FL 145-10 GA 130-5	Paul Alvord IN 29:52.20 M45-49 Sam Skinner John Knifton TX 26:10.2 Bermie Finch WY 26:46.1 Robert Brezenk WI 27:47.7 Dale Arthun MT 28:24.6 Walt Lubzik MI 28:52.2 Bill Halford FL 29:24.0 Rex Cleveland FL 29:33.3 Doug Brown FL 30:19.6 Jerry Newsome GA 30:26.2 Bill Farrell GA 31:04.0 Jerry Wilson FL 35:56.1 John Elwarner MI DQ MI 26:55.3 Dick Oliver CA 26:57.6 Bill Saxton FL 33:28.4 Jorge Dorantes M55-59 Tom White FL 27:11.1 Max Green MI 27:12.0 Bob Fine FL 28:26.3 Bob Moore AZ 28:56.4 Jim Bryan WA 29:11.0 Wayne Nicoll GA 29:11.2 Leo Rivera NY 31:10.6 M60-64 Robert Mimm NJ 27:21.9 Joe Vitucci Joe Lavenberg NJ 32:03.0 Art Clevenger NJ 32:03.0 Art Clevenger NJ 33:34.0 John Snaden SC 33:44.8 Jerome Kauffman Sandy Crawford FL 36:58.5 M65-69 Harold Wright G 30:30.6 G Heller NJ 30:39.9 Newlie Hewson DC 33:40.5 Jim Gross TX 33:46.0 John Evans TX 34:49.1 M70-74 Max Gould 29:45.8 Don Johnson NJ 32:12.2 Erv Luchs FL 33:24.1 Harry Drazin NJ 36:30.1 M75-79
Nate Heard M75-79 Jim York Leon Joslin Jack Wood Gordon Powell M80-84 Burt DeGroot W30-34 Sheila Carpenter Linn Dunton W55-59 Sally Polk JAVELIN M30-34 Scott Bull Jeff Baty M35-39 Bob Sing Joe Greenberg Nate Robinson Don Morrison Richard Watson Paul Brown M40-44 Ed Morland Terry Halmi Bill Buffaloe R Vlaardingerbroc Glenn Weaver Bill Busby M45-49 George Reynolds Lloyd Higgins Eulogio Arroyo Jack Karbens Carl Klehm M50-54 Larry Stuart Wm Duckworth Phil Scudieri Bob Youngs Hal Smith Harold Creson M55-59 Jack Shields Randy Cooper Phil Mulkey Len Olson	F1 105-4 CA 101-8 WA 72-2 NC 68-10 FL 63-4 CA 56-0 CA 94-0 CA 88-5 NM 78-6 MD 166-11 IA 159-4 PA 203-5 CA 202-9 FL 179-9 TX 166-1 TN 152-5 F1 131-6 KS#201-7 PA 194-3 PA 188-3 ExFL 175-10 NJ 168-9 NC 145-7 PA#172-0 CA 164-11 130-1 NV 128-2 IL 80-6 CA 194-6 GA 181-6 CA 194-6 CA 181-6 CA 194-6 CA 194-6 CA 181-6 CA 194-6 CA 181-6 CA 194-6 CA 181-6 CA 194-6 CA 194-6 CA 181-6 CA 194-6 CA 194-7 CA 136-3 CA 194-9 CN 147-9 CN 147-9 CA 136-3 CA 194-9 CN 147-9 CN 136-3	Paul Alvord IN 29:52.20 M45-49 Sam Skinner John Knifton TX 26:10.2 Bermie Finch WY 26:46.1 Robert Brezenk WI 27:47.7 Dale Arthun MT 28:24.6 Walt Lubzik MI 28:52.2 Bill Halford FL 29:24.0 Rex Cleveland FL 29:33.3 Doug Brown FL 30:19.6 Jerry Newsome GA 30:26.2 Bill Farrell GA 31:04.0 Jerry Wilson FL 35:56.1 John Elwarner MI DQ M50-54 Gerald Bocci MI 26:55.3 Dick Oliver CA 26:57.6 Bill Saxton FL 33:28.4 Jorge Dorantes M55-59 Tom White FL 27:11.1 Max Green MI 27:12.0 Bob Fine FL 28:26.3 Bob Moore AZ 28:56.4 Jim Bryan WA 29:11.0 Wayne Nicoll GA 29:11.2 Leo Rivera NY 31:10.6 M60-64 Robert Mimm NJ 27:21.9 Joe Lavenberg NJ 32:03.0 Art Clevenger NJ 32:03.0 Art Clevenger NJ 32:03.0 Art Clevenger NJ 32:03.0 Art Clevenger NJ 30:39.9 Newlie Hewson DC 33:46.0 Joe Burke TX 33:55.2 Paul Geyer FL 33:58.3 John Evans TX 34:49.1 M70-74 Max Gould 29:45.8 Don Johnson NJ 32:12.2 Erv Luchs FL 33:24.1 Harry Drazin NJ 36:30.1 M75-79
Nate Heard M75-79 Jim York Leon Joslin Jack Wood Gordon Powell M80-84 Burt DeGroot W30-34 Sheila Carpenter Linn Dunton W55-59 Sally Polk JAVELIN M30-34 Scott Bull Jeff Baty M35-39 Bob Sing Joe Greenberg Nate Robinson Don Morrison Richard Watson Paul Brown M40-44 Ed Morland Terry Halmi Bill Buffaloe R Vlaardingerbroo Glenn Weaver Bill Busby M45-49 George Reynolds Lloyd Higgins Eulogio Arroyo Jack Karbens Carl Klehm M50-54 Larry Stuart Wm Duckworth Phil Scudieri Bob Youngs Hal Smith Harold Creson M55-59 Jack Shields Randy Cooper Phil Mulkey	F1 105-4 CA 101-8 WA 72-2 NC 68-10 FL 63-4 CA 56-0 CA 94-0 CA 88-5 NM 78-6 MD 166-11 LA 159-4 PA 203-5 CA 202-9 FL 179-9 TX 166-1 TN 152-5 FI 131-6 KS#201-7 PA 194-3 PA 188-3 PA 194-6 GA 181-6 VA 149-9 CN 147-0 CA 136-3 AZ 102-6 GA#150-9 FL 145-10 GA 130-5	Paul Alvord IN 29:52.20 M45-49 Sam Skinner John Knifton TX 26:10.2 Bernie Finch WY 26:46.1 Robert Brezenk WI 27:47.7 Dale Arthun MT 28:24.6 Walt Lubzik MI 28:52.2 Bill Halford FL 29:33.3 Doug Brown FL 30:19.6 Jerry Newsome GA 30:26.2 Bill Farrell GA 31:04.0 Jerry Wilson FL 35:56.1 John Elwarner MI DQ M50-54 Gerald Bocci MI 26:55.3 Dick Oliver CA 26:57.6 Bill Saxton FL 33:28.4 Jorge Dorantes John Short M55-59 Tom White FL 27:11.1 Max Green MI 27:12.0 Bob Fine FL 28:26.3 Bob Moore AZ 28:56.4 Jim Bryan WA 29:11.0 WAyne Nicoll GA 29:11.2 Leo Rivera NY 31:10.6 M60-64 Robert Mimm NJ 27:21.9 Joe Vitucci OH 31:22.8 Joe Vitucci OH 31:22.8 John Snaden SC 33:44.8 Jerome Kauffman SL 36:32.3 FL 36:32.3

100	page 37
M60-64 Phil Brusca	MO 129-8
Hal Wallace	ID 122-8 KY 116-6
Jacob Stein Dick Klein	CA 103-9
Don Reid Manny Herscher	FL 95-7 NY 84-8
M65-69	
Floyd Simmons A U Ricciardi	NC 139-0 NV 91-3
Roy McCloy M70-74	F1 56-4
Francisco Colon	PR 108-5
Ham Morningstar Milo Lightfoot	MI 102-5 IN 88-2
M75-79 Jack Wood	NC 86-6
Gil Gonzalez Leon Joslin	FL 85-5 WA 67-8
M80-84	
Almand Coleman M85-89	VA 67-2
Herb Anderson Arling Pitcher	O 59-1 IN 47-0
W30-34 Sheila Carpente	
Linn Dunton	CA 136-10
Vicki Johnson W35-39	IA 101-0
Lorraine Green W40-44	00 73-4
Lurline Struppe	ck LA 133-1
W50-54 Christel Miller	CA 96-4
Joan Youngs W55-59	CT 66-3
Sally Polk Magdalena Kuehn	NM 68-4 e CA 57-2
W60-64	
Bernice Hollland S Dietderich	CA 66-6
M E Norckauer Jimmie Reid	LA 53-6 VA 49-4
Jos Sullivan Audrey Bergenbac	SC 45-6
#World record-ne	w 800g
•	
5000m WALK M30-34	TAUTE OF
Jim Heiring Terry Harville	WI 21:43.50 FL 27:23.10
Alvia Gaskill	NC 27:26.30
Tim Saiter Larry Aviles	IL 27:30.40 GA 33:25.80
M35-39 Ray Funkhouser	NJ 22:18.60
Joe Barbuzynski Steve Christlie	OR 23:28.50 bFL 30:51.70
C Rotchstein	FL 37:15.80
John Fredericks Gary Null	FL 23:42.40 NY 23:46.80
Gil Amezcua Neal Schuster	25:19.40 WI 27:14.60
G Lattarulo Paul Alvord	MA 28:49.6 IN 29:52.20
M45-49	MARCHAN, MARCHAN
Sam Skinner John Knifton	NY 26:08.0 TX 26:10.2
Bernie Finch Robert Brezenk	WY 26:46.1 WI 27:47.7
Dale Arthun Walt Lubzik	MT 28:24.6 MI 28:52.2
Bill Halford Rex Cleveland	FL 29:24.0 FL 29:33.3
Doug Brown	FL 30:19.6
Jerry Newsome Bill Farrell	GA 30:26.2 GA 31:04.0
Jerry Wilson John Elwarner	FL 35:56.1
M50-54 Gerald Bocci	MI 26:55.3
Dick Oliver	CA 26:57.6
Bill Saxton Jorge Dorantes	FL 33:28.4 35:50.3
M55-59 Tom White	FL 27:11.1
Max Green Bob Fine	MI 27:12.0 FL 28:26.3
Bob Moore	AZ 28:56.4
Jim Bryan . Wayne Nicoll	WA 29:11.0 GA 29:11.2
Leo Rivera M60-64	NY 31:10.6
Robert Minn	NJ 27:21.9 OH 31:22.8
Joe Lavenberg	NJ 32:03.0
Art Clevenger John Snaden	WA 33:34.0 SC 33:44.8
Jerome Kauffman Sandy Crawford	FL 36:32.3 FL 36:58.5
M65-69	œ 30:30.6
Harold Wright G Heller	NJ 30:39.9
Tim Dyas Newlie Hewson	NJ 31:58.9 DC 33:40.5
Jim Gross Joe Burke	TX 33:46.0 TX 33:55.2
Paul Geyer	FL 33:58.3 TX 34:49.1
John Evans M70-74	Market Ex
Max Gould Don Johnson	29:45.8 NJ 32:12.2
Erv Luchs	FL 33:24.1 NJ 36:30.1
Harry Drazin M75-79	
Al Nellis Dick Donahue	SC 38:09.6 FL 42:22.7
The same of the sa	THE PERSON NAMED IN

SET Conti

800m

1:30

N35 N40 N45

€0

65 N75 N30

1500

H35

M50 150

3000 M30 M35 :440 M50 M55 5000 M45 ME5

10,00 M30 M50 M60

100m h 160 J M55 F

M65 M

high N35. 1

H40 H50 M55

pole

M30 M35 M50 M55 M75

long M30

M45 M50

M55

M60

M70

W75 tripl

M35

H55

M70 M75

page 38				Vational M	asters News			
Of ones	20K WALK		1 M65-69	and to Reply	400m		Garden State Games	Mas
Continued from previous page	M30-34		Harold Wright	2:14:43	M30 James Brown	0:51.9	Edison, NJ; July	7-10
W30-34	Jim Heiring	1:38:20	George Heller		M35 Karl Castor	0:53.7	Luison, 143, 301y	-
Kathy Nelson SD 32:28.6	Al Gaskill	1:55:00	Tim Dyas	2:17:21	Ken Bauersfeld	0:57.4	100m	
Juliet Newsome GA 35:27.2	Tim Saiter	2:03:54	John Evans	2:25:42	M40 Greg Marshall	0:54.4	M40 Ken Brinker	
W35-39	Terry Harville	2:06:56	Paul Geyer	2:30:21	Carl Grossman	1:02.3	Willie Mitchel	.1
Viisha Sedlak CO 26:00.9	Kelly Kesterson	2:27:35	M70-74	2:11:49	Al Draft M45 Jim Bantum	1:09.1	Booker T Jones	
Icrraine Green @ 29:07.4	Larry Aviles	2:31:02	Max Gould Don Johnson	2:17:00	MSO Dayson Pratt	1:03.0	M50 Roosevelt Weav	er
Rebecca Burns FL 32:55.3	MJ5-39		Harry Drazin	2:37:24	M55 Daniel Ross	1:17.7	Rich Barreta	
Karen Coburn FL 36:08.1	Ray Funkhouser	1:43:17	and the same of th	2.3,.21	M60 Oscar Harris	1:20.4	Leon Trout	
W40-44	Jozef Barbuzynski		W30-34 Kathy Nelson	2:21:41	W40 Kathy Pierce	1:06.4	M60 Jim Manno	
Linda Kroesen CA 32:19.2	John Alfonso	1:55:54	W35-39	2.21.41	900-	-	M70 Fred d'Elia W80 Estelle Marsha	.11
Adrianne Halford FL 34:09.4	ALTERNATION AND ADDRESS.		Viisha Sedlak	1:55:21	800m		WOU EStelle Marsha	11
Carole LangenbachWA 36:35.2	M40-44		Lorraine Green		M30 Jim McBeath	2:23.7	400m	
Nancy Harris FL 40:34.2	John Fredericks	1:50:10	Rebecca Burns	2:30:40	M35 Jim Shank	2:06.4	M40 Ken Brinker	
:445-49	Gil Amezcua	1:51:11	Karen Coburn	2:34:44	M40 Richard Myers	2:14.3	Bob Williams	
Jeanne Bocci MI 30:03.0	Gary Null	2:04:43	Corrine Howard	2:37:24	Tim Dickens	2:20.8	Bob Ihne	
Doris Miller FL 34:24.0	George Lattarule Paul Alvord	2:14:41	W40-44		Ken Underwood Charles Jackson	2:21.9	M50 Bill Clarke	
Verna Buchs FL 36:35.2	Faul Alvord	2	Linda Kroesen	2:24:52	M45 Sam Huckel	2:09.0	Irwin Bersten	
W50-54	M45-49	W WILLIAM	Brenda Pantaja	2:40:44	M50 Bruce Gilbert	2:23.1	John Snell	
Sheila Smith CA 29:47.0	John Knifton	1:52:51	W45-49	2.05.22	M55 Daniel Ross	3:05.6	M60 Kelsey Brown	
Jill Latham CA 30:12.1	Victor Sipes	1:53:36	Jeanne Bocci	2:05:33	W30 Mary Ellen Malloy		S Thompson	
Alpha Bennett GA 31:08.0	Robert Brezenk Walter Lubzik	2:04:35	Doris Miller W50-54	2:25:28	W50 Cherrie Butler	3:35.0	Jim Manno	
Joy Clingman FL 31:13.5	Bill Halford	2:14:23	Sheila Smith	2:10:29	1500m		1500m	
Sybil Gerughty FL 37:03.5	Bill Farrell	2:22:57	Jill Latham	2:18:20	The said have to		M40 Harry Nolan	4:
Joan Troy NC 37:17.3	4.5	San Constitution	Alpha Bennett	2:23:02	M30 Jim McBeath	4:51.4	Sam Huckel	4:
Joan Joesting FL 39:30.1	M50-54 Richard Oliver	1:55:45	Joan Troy	2:33:45	M35 Russell Floyd	4:31.9	Sid Howard M60 Kelsey Brown	4: 5:
W55-59	Gerald Bocci	1:57:25	W60-64		M40 Ken Underwood M50 Bruce Gilbert	4:43.7 4:54.6	Jim McGilvay	6:
Helen Peare IN 35:08.0	Lee Teffner	2:01:54	Marie Henry	2:33:19	M55 Daniel Ross	6:23.1	M70 Robert Hull	7:
NCO CA	The same and the same of the s	Standard Comment	Martha Vitucci	2:44:20	W50 Cherrie Butler	7:08.3	mo nobele male	-
W60-64 Ruth Leff.★ WI 32:11.0.	M55-59	1:57:12	** Age-group w	atld record	A STATE OF THE STA		5000m	
Marie Henry NJ 34:24.1	Max Green Tom White	1:58:49	* Age-group U.		3000m		M40 Charles Weschl	er 18
Martha Vitucce OH 35:55.9	Robert Moore	2:06:37	The state of the state of	stat ST	· ···································	0.31.3	10 000-	8 10
Queenie Thompson NY 37:52.9	Jim Bryan	2:10:12		The second	M30 Joe Kern M35 Bob Richey	9:31.3 10:12.3	10,000m W40 Louise Weschler	J. Y
W65-69	Bob Fine	2:13:17		The state of	M35 Bob Richey Larry Hart	10:15.6	W40 Louise Weschie	: 42
Lavonne HottensmiOH 35:06.1	Wayne Nicoll	2:14:26	Disparate par		M55 Daniel Ross	13:16.9	High Jump	
Olivia Newsome GA 39:30.0	M60-64	THE RESERVE OF			110m hurdles		M40 Bob Williams	
Etta Hicks GA 54:07.4	Robert Mimm	1:59:35			The second second		Jerry Sullivan	
But printed by the state of the	Joe Vitucci	2:16:06			M40 Patrick Walker	0:17.2	M50 Bill Clark	
W70-74	Joe Lavenberg	2:23:03			John Bateman	0:21.9	Leon Trout	
Velma Jacobs CO 35:07.0	John Snaden	2:34:45	Miles Aller	***	son burdles		Mort Hahn	9
9	Jerome Kauffman	2:45:05			100m hurdles	THE SHAPE	The second of the second	
Contract the second description	Andreas he had no been	34 . 34 1 44	A State of the same of the same	the party of the party of the	M55 George Taylor	0:21.5	M40 Ken Brinker	
TAC No	ational Masters Pentath	lon Champ	ionshins		M65 Walker Pierson	0:20.5	M50 Bill Clark	
	Emmitsburg, MD		Oliships		W40 Kathy Pierce (33")	0:20.8	Leon Trout	
(1) · · · · · · · · · · · · · · · · · · ·	Emmitsburg, MD	Julie 20	San horses		A STATE OF THE STA		John Snell	ALE:
	LJ JAV	200	DIS 1500	TOTAL	4 x 100m relay	In the state of	A CONTRACT OF THE PERSON	1107
man was a second of the second			建筑设施的		Maria Caramana Paris Carama	And American	Shot Put	1
1. Jeff Watry, 33, VA	6.07 39.44			2981	M30 Ken Bauersfeld, Fr		M40 William Scarola	0000
2. Jeff Bilderbeck, 31, N	M 6.24 50.04			2893	roe, James Brown, M35 Dawson Pratt, Carl		Joseph Kalnos	1918 A
3. Andy Miller, 30, CT	6.03 51.70 5.78 44.48			2769 2721	Karl Castor, Jim Bantum		M50 Leon Trout	110
4. David Veshears, 34, TN 5. Ron Nelson, 31, NY	5.08 39.04			2635	James Galbreath, W		Tom Jackson	17 36
6. Jesse James, 30, DC	5.87 39.44			2328	Mitchell, Bill Clark, A	11 Walton	John Adams	6-18
- Jeff Baty, 33, LA	5.22 45.74	25.46	18.42 W	Town Sales	Man Manager Com Manager	0:47.9	M60 Matt Newman Herman Herr	7-1
1. Scott Thornsley, 36, 1	A 6.12 42.48	24.30	30.94 4:45.6	2884	W30 Karen Guy, Mariann ters, Kathy Pierce, Mar	ilvn		5
2. Bob Green, 39. 5C	FA 6.12 42.48 5.31 42.30			2791	Mangrum	0:58.9	Discus	1113
3. Al Walton, 37, NY	6.16 38.54			2680	W35 Sinkfield, Scott,	Street,	M40 W Scarola	312
4. Casper Poyel, 39, NY	5.17 36.58			2365	Brown	1:05.2	M50 Tom Smith M60 Herman Hart	1 5
5. Rich Watson, 35. TN	5.04 48.64			2304	Lando, Sinkfield, Collins	1:07.7	HOO HEIHEIT HEIC	-5 5-
6. Ivan Black, 39, NY 7. Don Torok, 37, OH	5.54 36.56 5.09 46.34			2300 2134	11.50	3 54	5000m Walk	200
8. Jim Accardi, 38, AL	4.77 38.62			1787	high jump	KI ON	M40 Pat Bivona	28
- Bill Schooler, 39, IA	5.07 38.82		2.72	10:102 TA LAN	Ja Vita Palenty (St.)	V 5 3 (83	Ralph Edwards	
OBJECT TOWN SECTION OF THE OBJECT	DOLDS TO MAIN	the same the latter	MAN AND AS AS	Walter Barrie	M40 Patrick Walker	1.55m	M50 Elliot Denman	30
1. Rex Harvey, 41. IA	6.06 46.80			2882	M45 John Bateman	1.32m	W40 Donna Cetrulo	31
2. Ken Brinker, 40, NJ	6.63 36.20			2836	Jai Singh M70 Bob Detweiler	1.22m	Marge Taggerty	
3. Jim Hollister, CA	6.08 37.76			2760	M75 Claude Hills	1.17	W50 Dolores Randazz	
4. Bill Forsyth, 41, NM	5.46 48.50			2575	W30 Mary Ellen Malloy		Kate McCracken	36
5. Bob Kester, 40 DE 6. Gregg Marshall, 40, VA				2571 2396	W40 Kathy Pierce	1.290	THE STATE OF THE STATE OF	
7. Bill Walsh. 42. ND	5.79 46.94		36.34 W	yer St. Art	· · · · · · · · · · · · · · · · · · ·	Contraction of the second	10,000m Walk	17-

17 经减少的	LJ	JAV	200	DIS	1500	TOTAL
1. Jeff Watry, 33, VA 2. Jeff Bilderbeck, 31, NM 3. Andy Miller, 30, CT 4. David Yeshears, 34, TN 5. Ron Nelson, 31, NY 6. Jesse James, 30, DC	6.07 6.24 6.03 5.78 5.08 5.87	39.44 50.04 51.70 44.48 39.04 39.44	24.34 25.07 25.21 24.51 25.05 23.54	35.96 34.54 39.54 34.98 32.68 24.34	4:37.11 5:08.73 5:47.32 5:16.79 4:38.40 6:04.73	2981 2893 2769 2721 2635 2328
Jeff Baty, 33, LA 1. Scott Thornsley, 36, PA 2. Bob Green, 39, SC 3. Al Walton, 37, NY 4. Jasper Royel, 39, NY 5. Rich Matson, 35, TN 6. Ivan Black, 39, NY 7. Don Torok, 37, OH	5.22 6.12 5.31 6.16 5.17 5.04 5.54 5.09	45.74 42.48 42.30 38.54 36.58 48.64 36.56 46.34	25.46 24.30 23.50 22.73 24.77 28.40 25.67 27.42	38.42 30.94 36.68 30.78 18.42 31.74 22.62 28.38	4:45.6 5:04.2 5:40.9 4:38.5 5:10.9 5:02.7 5:40.5	2884 2791 2680 2365 2304 2300 2134
B. Jim Accardi, J8, AL Bill Schooler, J9, IA 1. Rex Harvey, 41, IA 2. Ken Brinker, 40, NJ 3. Jim Hollister, CA 4. Bill Forsyth, 41, NM	4.77 5.07 6.06 6.63 6.08 5.46	38.62 38.82 46.80 36.20 37.76 48.50	28.21 30.30 24.00 22.89 24.12 26.87	31.26 22.72 40.56 28.46 29.66 32.68	5:35.63 5:12.18 4:52.05 4:59.87	2882 2836 2760 2575
5. Bob Kester, 40 DE 6. Gregg Marshall, 40, VA 7. Bill Walsh, 42, MD - Mike Holtzgang, 40, CA 1. Tom Cronan, 46, TN	6.10 5.59 5.79 5.05	41.44 26.36 46.94 34.98	25.02 23.77 27.54 25.80	35.80 22.76 36.34	5:47.80 4:51.44 5:23.87	2571 2571 2396
- Mike Marrington, 47, VA - Robin Ficker, 45, MD 1. Gary Miller, 50, CA 2. Haig Bohigian, 52, NY 3. Ralph Summerlin, 53, AL 4. Ray Fitzhugn, E3, 4A	4.32 4.65 6.13 5.27 4.17 4.72	35.24 26.48 51.70 33.56 31.46 35.64	29.94 28.34 24.50 27.26 25.42 29.31	38.90 33.42 27.48 32.04	5:18.80 5:55.23 5:49.30 6:41.49	2976 2030 1849 1626
1. Oscar Harris, 64, PA 2. Manny Herschier, 62, NY	3.74 4.25 4.15	24.56 28.22 21.84 25.86	29.27 32.44 29.91 29.41	25.88 18.16 29.10 15.90	6:35.31 6:50.46 6:56.34 6:56.36	903 2628 2367
1. Boo Morcom, 67, NH 1. Claude Hills, 76, PA-Gil Gonzales, 75, PR - Kathy Pierce, 40, NY - Barbara Stewart, 45, NY	4.28 3.83 2.88 4.43 3.10	28.54 25.64 26.20 12.52	33.97 33.57 28.94 31.72	30.48 27.74 28.28 11.96	7:20.49 7:46.56 6:20.44 8:35.94	3815
FAT/Anemometer used: Implem	ents weight	d.	-			The state of

FAT/Anemometer used; Implements weighed.
1985 1AAF:M30-M59; '87 WAVA:M60+
Implements: M30-59-"new rule" 800g javelin; M30-49 - 2.00k discus;
M50-59 - 1.50 discus: M60+ 1.00k discus: M60+ - 600g javelin

	ntic TAC Ma nbler, PA; Ju		M50	Dawson Pratt Robert Drumwright Ed Quier	0:12.5	M40	Greg Marshall	0:24.1
			M60 M65 M70	Oscar Harris Bert Lancaster Walker Pierson Bob Detweiler	0:16. 0:14.2 0:14.4 0:14.3 0:22.9		Willie Mitchell James Galbreath Tim Dickens Carl Grossman Al Draft Roy Rodriguez	0:25.2 0:25.2 0:26.1 0:28.0 0:28.3 0:28.7
N30 Dave Qu N35 Warren	Spikes	0:13. 0:11.3 0:11.3	W75	Claude Hills Donald Ernst Marilyn Mangrum	0:16.9 0:18.3 0:12.9	M45	Frank Honroe	0:29.7
Al Walt John Bo MAO Greg Ma	orden	0:12.6	W35	Marianne Winters	0:16.7	M50	Jim Bantum Dawson Pratt	0:25.5 0:24.5
Villie	Mitchell	0:11.7	200m H30	James Brown	0:23.1		Ceorge Taylor	0:26.5 0:32.8
M45 Jim Bar Carl Gr John Ba	rant	0:13.6 0:12.2 0:12.2 0:14.0	M35	Ken Bauersfeld Al Walton Earl Castor Russell Floyd	0:23.3		Bert Lancaster Oscar Harris Walker Pierson Donald Ernst	0:28.2 0:29.7 0:29.7 0:41.8

7	400m	Garden State Games Masters	-
3	M20 James Beown 0:51 0	Edison, NJ; July 7-10	-
5	M30 James Brown 0:51.9 M35 Karl Castor 0:53.7 Ken Bauersfeld 0:57.4 M40 Greg Marshall 0:54.4 Carl Grossman 1:02.3 Al Draft 1:09.1 M45 Jim Bantum 1:00.3 M50 Dawson Pratt 1:03.0	Edison, 113, 3diy 7 20	
2	Ken Bauersfeld 0:57.4	100m	
	M40 Greg Marshall 0:54.4	M40 Ken Brinker 11.4 Willie Mitchell 12.0	1
	Al Draft 1:09.1	Willie Mitchell 12.0 Booker T Jones 12.9	40
9	M45 Jim Bantum 1:00.3	M50 Roosevelt Weaver 12.7	~
2	MSS Daniel Ross 1:17.7	Rich Barreta 13.0	r
•	M50 Dauson Pratt 1:03.0 M55 Daniel Ross 1:17.7 M60 Oscar Harris 1:20.4 W40 Kathy Pierce 1:06.4	Leon Trout 13.1 M60 Jim Manno 15.3	2
	W40 Kathy Pierce 1:06.4	M60 Jim Manno 15.3 M70 Fred d'Elia 17.5	(
	800m	W80 Estelle Marshall 34.9	ſ
	The state of the s		b
2	M30 Jim McBeath 2:23.7 M35 Jim Shank 2:06.4	400m M40 Ken Brinker 51.5	-
í	M40 Richard Hyers 2:14.3 Tim Dickens 2:20.8	Bob Williams 54.1	
	Tim Dickens 2:20.8	Bob Ihne 54.4	4
	Ken Underwood 2:21.9 Charles Jackson 2:44.1	M50 Bill Clarke 61.9	
2	M45 Sam Huckel 2:09.0	Irwin Bersten 63.3	1
	M45 Sam Huckel 2:09.0 M50 Bruce Gilbert 2:23.1 M55 Daniel Ross 3:05.6	M60 Kelsey Brown 64.7	
3		S Thompson 64.9	i.
3	W50 Cherrie Butler 3:35.0	Irwin Bersten 63.3 John Snell 65.3 M60 Kelsey Brown 64.7 S Thompson 64.9 Jim Manno 71.7	4
	1500m	1500m M40 Harry Nolan 4:09.4	7
)	The same of the same of	Sam Huckel 4:15.6	4
2	M30 Jlm McBeath 4:51.4 M35 Russell Floyd 4:31.9	Sam Huckel 4:15.6 Sid Howard 4:31.9	
•	MUO Yen Underwood A-12 7	M60 Kelsey Brown 5:49.1	
,	M50 Bruce Gilbert 4:54.6	Jim McGilvay 6:43.9	- 6
)	M55 Daniel Ross 6:23.1 W50 Cherrie Butler 7:08.3	M70 Robert Hull 7:00.8	5-
		5000m	1
	3000m	M40 Charles Weschler 18:26.8	
5	M30 Joe Kern 9:31.3	10,000m	1
	M35 Bob Richey 10:12.3	W40 Louise Weschler 42:22.8	1
1	Larry Hart 10:15.6 M55 Daniel Ross 13:16.9	High Jump	13
	110m hurdles	M40 Bob Williams 5-2	15
- *	A STATE OF THE STA	M40 Bob Williams 5-2 Jerry Sullivan 4-3	
	M40 Patrick Walker 0:17.2 John Bateman 0:21.9	M50 Bill Clark 4-8	1
	John Bateman 0:21.9	Leon Trout 4-6 Mort Hahn 4-4	1
N.	100m hurdles	The second of the second of the second	13
-	M55 George Taylor 0:21.5	Long Jump	
4	M55 George Taylor 0:21.5 M65 Walker Pierson 0:20.5	M40 Ken Brinker 6.05 M50 Bill Clark 5.02	
2	W40 Kathy Pierce (33") 0:20.8	M50 Bill Clark 5.02 Leon Trout 4.81	1.3
	h = 100	John Snell 4.77	1 3
	4 x 100m relay	Shot Put	1 1
9	M30 Ken Bauersfeld, Frank Mon-	M40 William Scarola 11.80	13
32	roe, James Brown, 0:50.4 M35 Dawson Pratt, Carl Grant,	Joseph Kalnos 11.80	
7	Karl Castor, Jim Bantum 0:47.6	M50 Leon Trout 10.98	1
4	James Galbreath, Willie	Tom Jackson 10.78	-
	Mitchell, Bill Clark, Al Walton 0:47.9	John Adams 9.67 M60 Matt Newman 11.21	
	W30 Karen Guy, Marianne Win-	Herman Herr 10.42	1
7	ters, Kathy Pierce, Marilyn Mangrum 0:58.9	Discus	12
	W35 Sinkfield, Scott, Street, Brown 1:05.2	M40 W Scarola 37.17 M50 Tom Smith 36.48 M60 Herman Hart 30.18	
8	Brown 1:05.2 Lando, Sinkfield, Spady,	M60 Herman Hart 30.18	
80	Collins 1:07.7	THE SECTION OF THE PARTY OF THE	
F	high jump	5000m Walk M40 Pat Bivona 28:26.6	
100	产业产业的企业企业企业。1985年11日 1985	Ralph Edwards 28:42.5	1
G.	M40 Patrick Walker 1.55m M45 John Bateman 1.32m	M50 Elliot Denman 30:42.6	1
	Jai Singh 1.22m	W40 Donna Cetrulo 31:25.1	
37	M70 Bob Detweiler 0.97m	W50 Dolores Randazzo 31:51.3	15
	W30 Mary Ellen Malloy 1.27m	Kate McCracken 36:57.2	
K	W30 Mary Ellen Malloy 1.27m W40 Kathy Pierce 1.29m		
	是"Balling Table 1000000000000000000000000000000000000	10,000m Walk M40 Pat Bivona 59:17.0	
7	long jump	R Edwards 59:19.0	
1	M30 James Brown 4.45m	M50 E Denman 63:20.0	100
	M40 Greg Marshall 4.54m Patrick Walker 4.24m	M70 Don Johnson 67:02.0	1
-	Al Draft 3.79m	W40 Donna Cetrulo 63:25.0 Laura Neilson 66:18.0	14
Y	Frank Honroe 3.63m	W50 Dolores Randazzo 67:03.0	3.4
24	M45 John Bateman 4.63m M50 Robert Drumwright 4.28m	I was the support of the support	1
5	M55 George Taylor 3.63m	· 经规则 · 中国 · 中	1
2	MOU USCAR HAFF13 4.09	Philadelphia Masters	
	N70 Eugene Wood 2.29m N75 Claude Hills 3.28m	Runner's Pentathion	
-	W30 Marilyn Mangrum 4.45m	Camden, NJ, July 10	13
		Events: 3000m, 800m, 200m,	3
-	shot put	1500m, 400m.	1
7	M30 James Brown 7.12m	M30: Merel Watkins (2596)	21
77	M35 Roger Kamla 15.32m	10:04.8 (545), 2:10.0 (589),	
	Craig Shumaker 13.16m Richard Smith 10.80m	0:26.5 (437), 4:32.9 (570),	
1	M40 Frank Monroe 8.57m	0:59.3 (455)	
1	M45 Jai Singh 9.70m	2nd: Hansell Stedman (1880)	3
3	M50 Tom Jackson 11.38m Kurt Krastin 10.41m	10:40.6 (446), 2:19.0 (465),	18
3	M60 (161bs) Herb Cantor 10.02m	0:30.1 (200), 4:57.8 (420), 1:02.8 (349)	10
	(age 62 U.S. record) M70 Eugene Wood 9.71m		d
SE.	Bob Detweiler 7.88m	3rd: John Jenkins (1802)	
	W40 Kathy Pierce 9.88m	10:46.1 (431), 2:23.5 (409), 0:26.2 (460), 5:44.1 (199),	
		1:04.5 (303)	4 6

3rd: John Jenkins (1802) 10:46.1 (431), 2:23.5 (409), 0:26.2 (460), 5:44.1 (199), 1:04.5 (303)

37.82m 37.40m 47.48m 45.48m 33.72m 33.58m 25.90m 28.20m 31.04m 29.18m 21.86m 38.88m 27.24m 24.86m 27.68m 29.50m

discus

M30 John Kalnas
Tom Talbot
M35 Tim Williams
Roger Kamla
Craig Shumaker
H40 Patrick Walker
Frank Monroe
M45 Jai Singh
M50 Tom Jackson
Kurt Krastin
M55 George Taylor
M60 Herb Cantor
M70 Eugene Wood
Bob Detweiler
M75 Claude Hills
W40 Kathy Pierce

M40: Jim Sylvester (0590) 10:49.1 (590), injured.

M45: Dhamiri Abayomi (1878) 13:22.4 (296), 3:01.6 (261), 0:29.4 (475), 6:34.9 (206), 1:02.3 (640)

M55: George Studzinski (2871) 10:50.8 (789), 2:40.5 (604), 0:33.9 (311), 5:14.8 (687), 1:12.6 (480)

M75: Howie Ward (1384)
--, 3:31.7 (523), 0:39.0 (468),
--, 1:35.7 (393)

Conditions: hot, humid. Temp. reached 100 degrees later in the day.

Scoring: M30-34 by 1977 IAAF scoring table; other ages by age factoring based on 1987

world records and 5-year master records: Example, 800 record is 1:41.73; 75-79 record is 2:40.0: age factor is .6358. (1:41.73/2:40.0) Multiply runner's time by age factor and then score by IAAF book.

Phildelphia Invitational Collegeville, PA; July 16

-	Mickeylie, I'A, July	10
100m		of Table
H30	Phil Conzentino	0:12.1
	Brandon Laws	0:12.5
M35	Warren Spikes	0:11.0
	Al Walton	0:11.4
13.	Bert Peters	0:11.5
1	John Borden	0:12.3
	Karl Castor	0:12.4
M40	Greg Marshall	0:11.5
	Eddle Howard	0:12.4
	Bob Dudley	0:12.7
	Alan Mevis John Lewczak	0:12.7
M45	Robert Williams	0:12.9
H42	Jim Bantum	0:12.0
	Carl Grant	0:12.1
	John Clifford	0:12.5
M50	Mel Barnwell .	0:12.6
HOU	Robert Smith	0:13.1
100	Phil Plant	0:13.3
	Cliff Pauling	0:13.7
	Dave Martin	n.t.
1 115	Earl Mege	0:14.3
M55	Bob Keegan	0:12.8
	Eli Barkan	0:14.3
M60	Bert Lancaster	0:13.0
1	Oscar Harris	0:14.0
	Manny Heracher	0:14.3
M65	Walker Pierson	0:13.9
M70	Jay Sponseller	0:14.4
	Sen. Alan Cranston	0:16.5
H75	Claude Hills	0:15.9
1 4 51	Donald Ernst	0:17.7
W35	Sharon Osborne	0:13.4
A niti	Betty Clair-Searcy	0:13.9
W40	Skipper Clark dead	0:13.0
4.5	Jennifer Pinto heat	0:13.0
W45	Marilyn Mitchell	0:13.5
W50	Marilyn Fitzgerald	0:14.4
W75	Vivian Nelson	0:21.6
	The state of the s	tre Truly
	Maria Carlo Maria	market and the
200m	E.	DUD BUD
M30	Daryl Bovell	0:22.5
H30	Brandon Laws	0:26.5
M35	Warren Spikes	0:22.7
	Al Walton	0:23.0
1 513	Bert Peters	0:23.9
1 16.65	Ron McDonald	0:25.3
H40	Ken Brinker	0:22.7
	Greg Marshall	0:23.9
1 00	Eddle Howard	0:25.9
	Alan Hevis	0:26.6
		0.07 (

No. of the last	MITTI LICATO	0.20.0
	Carl Grossman	0:27.6
	Bob Dudley	0:29.2
M45	Robert Williams	0:23.6
	Carl Grant	0:24.8
4 -67	Jim Bantum	0:25.6
C. Replan	John Clifford	0:26.6
	Tom Hartman	0:26.7
M50	Mel Barnwell	0:25.8
11,50	Haig Bohigian	0:26.6
100	Robert Smith	0:26.9
	Phil Plant	0:27.0
M55	Bob Keegan	0:26.2
רכח	Eli Barkan	0:31.1
M60	Bert Lancaster	0:27.2
MOU	Oscar Harris	0:31.2
W70		0:30.3
H70	Jay Sponseller	
	Sen. Alan Cranston	0:37.2
H75	Donald Ernst	0:41.1
M30	Connie Hayes	0:27.5
W35	Sharon Osborne	0:28.4
775	Betty Clair-Searcy	0:28.8
W40	Jennifer Pinto	0:27.4
9 5 500	Kathy Pierce	0:30.1
W45	Marilyn Mitchell	0:28.4
W50	Marilyn Fitzgerald	0:30.6
W75	Vivian Nelson	0:56.4
105 -	THE POPULATION OF THE PARTY OF	

400	First Control of the last	
M30	Daryl Bovell	0:50.5
A Company	James Brown	0:51.0
	Adrian Sterrett	0:56.1
M35	Al Walton	0:53.8
	Karl Castor	0:54.0
1.3.	Dawud Saleem	0:57.9
	Ron McDonald	1:06.5
H40	Ken Brinker	0:51.0
	Greg Marshall	0:53.9
	Eddie Howard	0:58.2
M45	.Tom Hartman	1:03.5
M50	Cliff Pauling	1:00.0
	Jim Bradley	1:03.1
	Phil Plant	1:03.9
	Robert Smith	1:10.9
M55	William Clark	1:02.4
M60	Alfred Hunter	1:13.6
	Manny Herscher	1:13.6
H70	Jay Sponseller	1:08.0
W35	Betty Clair-Searcy	1:05.3
W40	Jennifer Pinto	1:03.4
	Kathy Pierce	1:07.9
W50	Marilyn Fitzgerald	1:12.9

Continued on next page

eptember, 1700		National M	isters News	The state of the s	page 37
Continued from previous page	shot put	200m	Tennis Ball Throw	Triple Jump	BOO HETERS
The state of the s	A STATE OF THE PARTY OF THE PAR	M50 Richard Rizzo 25.22	M50 Haig Bohigian 37.29	M70 Charles Hirshey 15-7	The second of
800m	M30 Jim Craig 12.38m John Kalnas 10.66m	M Barnwell 25.95	M60 Art Duffy 38.00	Shot Put	M30 Al Everhart 2:05.93
K30 Adrian Sterrett 2:02.5	Rich Ruffalo 10.50m	Cliff Pauling 26.53	R Rivodeneyra 32.82 M70 Jeremian Gaines 32.32	M70 Charles Hirshey 32-5 Discus	Jim Halsch 2:11.86 MJ5 Jack Todd 2:06.98
Gary Downs 2:06.1	M35 Craig Shumaker 12.86m Hank Kalnas 12.58m	M60 R Rivadeneyra 32.04 Art Duffy 25.95	W50 Joan Council 30.89	M30 Darrell Wilson 97-9	Norm Schaich 3:32.31
H35 Steve Zander 1:58.9	Ron Biesiada 9.32m	Leo McEvoy 36.26	Joan Dash 24.90	M70 Charles Hirshey 69-5	M40 John Danforth 2:05.77.
M40 Bob Clasen 2:34.1 M45 Sam Huckel 2:06.2	M40 Jack Cashion 10.995	M70 J Gaines 34.20	Jill Martin 21.24	5K Road Race	Bill Weldon 2:07.92
Jim Hodge 2:19.9	Rich Dunphy 10.90m Frank Monroe 9.98m	W50 M Fitzgerald 30.46	W60 P Auerbach 25.54 V Dwyer 17.14	M30 John Andrews 21:01 M40 Russ Smith 17:36	M45 M'riceMcDonald2:05.69 M55 Charles Rose 2:22.29
450 Cliff Pauling 2:19.1 Bruce Gilbert 2:20.3	M45 Joe Kalnas 10.91	Jill Martin 36.02 S Kallai 40.33	S Alaimo 14.13	30b Seidl 18:15	Dick Dunn 2:31.46
Bruce Gilbert 2:20.3 Haig Bohigian 2:36.2	Jai Singh 10.27m	W70 Snehashilla Alaimo 61.0	W70 S Schwartz 18.68	M45 Phil Little 18:56	Russ Glatz 2:35.43
155 Irwin Bernstein 2:25.4	Ed Bradway 10.02m Bill Simon 9.80m	W70 Marta Tamm 64.0	R Ruston 16.12	Dec Transport, Charles of the	Charles Sneed 2:51.42
Patrick Moriarty 2:38.9 M75 Howie Ward 3:47.8	M50 Tom Jackson 11.55#	400m		WILLIAM STREET, STREET	Ed Hamilton 3:16.7 Tom Bartenfeld3:08.80
W30 Mary Ellen Malloy 2:48.3	William Houck 10.81m Horton Hahn 7.03m	M50 R Rizzo 56.50 Cliff Pauling 58.40	Mile Walk M50 Tom Grey 10:00	The state of the s	M60 Milton Bliss 2:56.67.
	M55 Ned Curran 10.90m	H Bohigian 1:00.07	M60 F Lamorte 9:07		Bruce Hudson 3:12.81
1500m	Richard Walkup 9.70m	M60 R Rivadeneyra 1:14.65	G Dainesi 10:42		M65 Jim McGilvray 3:10.86
H35 Larry Hart 4:54.1	M60 Don Henry 9.32m Art Harris 9.15m	Giorgio Dainesi 1:27.53	Art Duffy 10:45	HUU	E. B. Lloyd 3:12.78 Bert Bailey 3:15.57
M40 Fred Dedrick 4:40.1 George Sauders 5:14.1	M70 Eugene Wood 9.49m	W50 M Fitzgerald 1:10.28 Jill Martin 1:16.20	W50 S Fallai 10:33 Lenora Moses 13:58	Name of Contract of the	Arnold Hecht 3:42.59
Carl Grossman 5:17.6	Data Consultant 2 Sha	B Bellinghausen 1:18.67	WiO S Alaimo 12:36		N70 Raiph Birchard* 3:22.8
H45 Jack Meade 5:48.8	Bob Detweiler 7.54m W55 Joan Dash 8.67m	W60 R Pascale 2:54	STATE OF THE PARTY	NCNB Carolina Masters	M75 Caldwell Mixon 3:40.5
M50 Bruce Gilbert 5:04.9 W55 Jim Sutton 4:48.1	discus	Snehashila Alaimo2:00.64	A Symmetry and a second	Championships	
Patrick Horiarty 5:32.5	26.26	1500m M50 Witold Bialokur 4:32	Reading TC Championships	Thomasville, NC; July 22-24	H35 Jack Todd 4:28.8
Earl Smith 5:37.8	M30 John Kalnas 36.36m Tom Talbot 35.84m	Gerald Lopez 4:39	Reading, PA; July 16	SO METERS	H35 Jack Todd 4:28.8 Ed Green 4:30.4
3000m	M35 Tim Williams 46.38m	Richard Rizzo 4:52	THE RESERVE THE RESERVE TO SELECTION OF THE PERSON OF THE	N30 Jerry McCorkie 6,09	M40 Bill Weldon 4:34.6
M30 Dave Dalton 12:35.8	Paul Corrigan 42.74m Henry Kalnas 40.86m	M60 John McManus 5:20	100m M30 Dean Krick 12.63	R. McCarragher 6,30	M45 Bill Jackson 5:00.9
M35 Larry Hart 11:45.2	Henry Kalnas 40.86m R ch Ruffalo 32.32m	R Rivadeneyra 6:14 Art Duffy 6:24	M40 Rick Kumor 12.57	Billy Hogans 6.31	MSO Alex Coffin 5:05.6 MSS Dick Dunn 5:37.8
Bob Richert 11:55.5	Ron Biesiada 30.56m	W50 Jill Martin 5:39	200m	Charles Jordan 6:65 M35 Richard Clary 6.02*	Rues Glate 5:52.2
740 Fred Dedrick 10:39.9 George Sanders 12:09.5	Ron Salvio 25.50m	Sulochana Kallai 7:05	M30 Dean Krick 27.26	Tom Mairs 6,31	M60 Milton Bliss 6:09.0
M50 Ed Fitzgerald 12:22.0	M40 John Abbott 43.00m G. Weaver 34.26m	Gloria Meier 8:18	M40 Rick Kumor 26.33 M60 Dave Roland nta	Thomas Little 6.65	Bruce Hudson 6:29.2 M65 Bert Bailey 6:35.1
M55 Larry Dickerson 12:13.5	Patrick Walker 32.96m	5000m M50 Gerald Lopez 17:28	AN THE REPORT OF THE PARTY OF T	Greg Marshall 6.30	E. B. Lloyd 6:38.1
5000m	Rich Dunphy 30.46m Jack Cashion 30.02m	Jack Greenshield 17:39	W30 Nick Morganti 60.56	Fred Rivera 6:43	Arnold Hecht 7:50.5
	Frank Honroe 24.62m	Joe Roche 18:52	M40 Rhett Oren 59.99	Gary Kochman 6,46	M70 Gatther Williams7:40.4 M75 Caldwell Nixon 7:57.5
M45 Gerry O'Connell 20:33.0 Jack Meade 20:53.0	John Lewczak 20.52a	M60 Giorgio Dainesi 23:25	M60 Dave Roland 68.82	Bill Busby 6.82	W65 Margaret Hagerty9:11.0
MSS Larry Dickerson 21:05.2	M45 Larry Pratt 44.44m Morris Corsey 32.96m	Frank Lamorte 25:44 Mike Guluzzi 25:52	800m	M45 Ervin Mitchell 6:45 Nat Carter 6:74	Control to the second second second
Al Petruzelli 24:43.3	Ed Bradway 30.50m	Mike Guluzzi 25:52	W30 Mike Conte 2:16.1	Jie Shoaf 7.20	3000 HETERS
10,030m	Jai Singh 26.68m M50 Tom Jackson 32.04m	W50 Jill Martin 11:42	W30 Terry Flannery 3:19.4 Mile	H75 Don Ernst 9:30*	H30 Alvin Everhart 9:16.8
TO STATE OF THE PARTY OF THE PA	M55 Len Olson 38.22m	Sulochara Kallai 14:55	M30 Barry Vukoder 4:53.7	Caldwell Nixon 10.31 W75 Vivian Nelson 10.86*	MSO Alex Coffin 11:13.3
M30 Neil Henry 51:28.5 M50 Jim Ramsey 45:59.6	Ned Curran 23.62m	Gloria Meier 19:25 W60 S Alaimo 19:37	M40 Dave Best 6:25.2	the second secon	M55 Jim Saxon 13:52.0
M60 Gerard Nolan 50:56.9	M55 (1.0kg) Len Olson 45.62m (age 56 American record)	WOO 3 ALALIND 19:37	W30 Terry Flannery 5:55.2	100 METERS	M65 Bert Bailey 14:16.2
	A ME TO MANDER TO THE STATE OF	High Jump	M30 John Kosmoski 16:42	of all property and	E. B. Lloyd 14:33.6 Arnold Hecht 18:45.8
100m hurdles	M60 Art Harris 32.50m Don Henry 30.86m	M50 Ralph Bacote 4-8	W30 Terry Flannery 21:16	H30 Jerry McCorkle 10.90 Frankie Smith 11.20	Arnold Hecht 18:45.8 W65 Margret Hagerty20:06.3
M50 Jim Bradley 0:18.8	M70 Eugene Wood 24.64m	H Bohigian 4-8 Morton Hahn 4-2	5000m Walk	R. McCarragher 11.40	5000 HETERS
Robert Smith 0:18.9 M55 Bill Clark 0:16.4	Bob Detweiler 21.12m	M60 James Gilchrist 4-10	M30 Qirt Sheller 25:16	M35 Tom Malik 11.10.	noon Stany Pearce 24:13
Lawrence Pratt 110:16.4	W40 Kathy Pierce 26.66m W50 Joan Youngs 18.28m	Art Duffy 3-10	M40 Bob Jennings 29:26 High Jump	Richard Clary 11.410 Thomas Little 11.05	M30 Elvis Davidson 17:06
George Taylor 0:21.3	W55 Joan Dash 19.48m	R Rivadeneyra 3-8 M70 B Eipel 3-8	M40 Dave Rathman 5-0	M40 Thad Bell 11.00*	M35 Eddie Midkiff 20:06 James McNeely 31:18
Eli Barkan 0:21.8 M60 Tom Delany 0:19.6	Javelin	M70 B Eipel 3-8 W50 Joan Young 3-6	Pole Vault M30 Don Severn 14-0	Greg Marchall 11.58	M45 Ray McRinnis 19:07
Manny Herscher 0:21.5	M30 Rich Ruffalo 140' 8 1/2"	Jill Martin 2-11	Long Jumo	Fred Rivera 11.946 H45 Ervin Mitchell 12.32	Chiu Chang 19:37
M65 Walker Pierson 0:21.2	James Brown 91'3"	Joan Council 2-11	M40 Dave Rathman 15-31	Bill Eubanke 12:74	MSS Charles Sneed 20:51 Ed Hamilton 22:02
80m hurdles	M35 Bob Sing 213'3"	W60 S Alaimo	Triple Jump M40 Dave Rathman 30-4	Bill Jeffrey T12.80 Nat Carter T12.80	Jim Saxon 24:29
W40 Kathy Pierce 0:15.4	M40 Dave Reiss 221'4"	M50 Haig Bohigian 5.20	Shot Put	Jim Shoaf 13.56	M60 Bruce Hudson 23:47 M65 Bert Bailey 24:39
	William Buffaio 194'8" G. Weaver 176'7"	Ed Kent 4.97	M30 Bob Hall 29-12	NSS George Crouse 15:82 H60 Jim Law 12:98*	Arnold Hecht 27:09
high jump	Jack Cashion 109' 3 1/2"	Ralph Bacote 4.57	M50 John Reider 36-9 M60 Al Selig 29-62	Bruce Hudson 17 94	W75 Caldwell Nixon 30:14
M35. Ivan Black 5'2"	M45 George Reynolds 176'8" Bill Simon 139'5"	M60 R Rivadeneyra 3.63 M70 J Gaines 3.77	Discus	H75 Don Ernst 18 03	W35 Vickie Hidkiff 24:00
Rob Schaible 5'0"	Richard Kaye 98'4"	Ernie Pascale 3.19	M30 Mike Piersol 113-5	W40 Joan Boger 16.45° W75 Vivian Welson 21.84°	110 HURDLES
Ron Salvio 4'6"	H50 William Houck 134'6"	B Eipel 2.95	M40 Rhett Oren 67-9	W/S VIVIAN RETSON STATE	THE RESERVE OF THE PARTY OF THE
M50 Earl Mege 4'6"	Horton Hann 111'3" H55 George Taylor 98'3"	W50 Jill Martin 2.52 Joan Council 2.46	M50 John Reider 99-7 160 Al Selig 95-3	200 HETERS	H30 Hark Williamson \$5:36 H35 Rich. Clary 15:10
Morton Hahn 4'2" M55 Walter Hutchins 4'10"	Richard Walkup 96'3"	S Kallai 2.34	BU AI SEIIG	A company of the problem of	Ton Halik 15:55
Laurence Pratt 4'10"	Ned Curran 90'0" M60 Manny Herscher 86'9"	W60 S Alaimo 2.34	M30 Bob Hall 148-0	H30 Jerry McCorkie 22.76 Frankie Smith 23,82	N40 Bill Busby 17:41
Ned Curran 3'8" M60 Art Harris 4'0"	Art Harris 84'1"	Shot Put	N40 Bill Simon 137-0	Charles Jordan 24.20	100 HETER HURDLES
W30 Mary Ellen Malloy 4'0"	M70 Eugene Wood 67'11" Bob Detweiler 56'7"	M50 Martin Kintish 11.24	M50 John Reider 119-7	K. McCarragher 24.38 Kirk Dickie 26.80	HSO Jack Gilmore 17.03
W40 Skipper Clark 4'4"	Bob Detweiler 56'7" M75 Claude Hills 81' 9 1/2"	H Bohigian 9.04 J Darrell 8.16	M70 Al Selig 86-7	H35 Thomas Little 24476	Jim Bradley 19.33
pole vault	W.O Joan Youngs 09'3"	M60 Don Henry 11.31	MSO Hal Brossman 44-1	M40 Thad Bell 23.34	Control of the contro
M30 Jim Fazio 12'9"	weight throw	R Rivadeneyra 9.82	25# Weight	Greg Marshall 24.02	SO METER HURDLES
M35 Ron Salvio 8'10" M50 Cave Martin 9'4"	M35 Paul Corrigan 10.99m	Art Duffy 7.41	M70 Paul Eberhardinger 36-4	Pred Rivera 24.82 N45 M'rice McDonald25.32	H75 Bob Boal 18:43
M55 George Taylor 6'4"	Ron Salvio 8.41m	M70 Bill Eipel 9.72 Alfred Skonberg 9.64	M50 Hal Brossman 24-9	Ervin Mitchell 25.86	
M75 Claude Hills 5'10"	Ron Biesiada 7.50m	Ernest Pascale 7.79	M70 Paul Euerhardinger 15-0	Bill Eubanks 26.74	300 METER HURDLES M3° Glen Turner 47.36
long jump	Frank Monroe 8.31m	W50 Joan Dash 9.00	The Later Company of	Bill Jeffrey 27.23	H35 Richard Clary 41.00
	Denny Ziemba 7.77m	Joan Council 7.51 Lenora Moses 5.80	SOUTHEAST	Jim Shoaf 28.46	M40 Bill Busby 49.20
M30 John Jenkins 17'3 1/2" James Brown 14'7 1/2"	M45 Morris Corsey 8.11m Jai Singh 7.42m	W60 Pearl Auerbach 6.60	SOUTHEAST	MSO Jack Gilmore 28.78. MSS Dick Dunn 30.27	MSO Jim Bradley 52.70
M35 William Corsey 20'0"	M50 Tom Jackson 7.61m	Snehashila Alaimo 5.56	All-Comers Meet & 5K RR	MSS Dick Dunn 30.27 Ed Hamilton 42.24	HIGH JUNP
Ivan Black 18'4" Taylor Tunstall 17'7"	M55 Len Olson 9.82m Ned Curran 5.89m	Virginia Dwyer 5.00	DeLand, FL; June 12	M70 Floyd Lennon 35.32.	The Company of the Company
Bob Richert . 16'9 1/2"	M60 Lev Mozhaev :2.88m	W70 Rose Ruston 6.47 Sylvia Schwartz 5.42	Detaile, I E, Julie 12	Ralph Birchard 37.13	H30 Hark Williamson 6-9
M40 Ken Brinker 19' 4 1/2"	Don Henry 9.70m Art Harris 9.27m	the state of the s	50y M35 Cleveland Smith 5.89	M75 Don Ernst 39.28° Caldwell Mixon 42.88	Mary Murphy 6-2
Frank Monroe 13' 3 1/2" M45 Richard Kaye 14'4"	M70 Bob Detweiler 6.52m	Discus M50 Al Oerter 58.45	Bill Bracken 6.40	W40 Joan Boger 34.72°	Johnny Dye 5-0
M50 Haig Bohigian 16'6"	Eugene Wood 5.86m	Steve Holmes 44.11	M40 Kent Dickinson 6.28	W75 Vivian Nelson 50.50*	Breeton Asbill 4-8
Ed Kent 15'8" Dave Martin 15'1"	1500m walk	Martin Kintish 41.90	100m	400 METERS	Bill Buchanan 4-8
Earl Mege 14' 9 1/2"	M35 Ron Salvio 7:53.7	M60 James Gilchrist 41.93 Don Henry 28.79	M35 Cleveland Smith 11.75 Bill Bracken 13.11	400 HEIERS	M40 Gary Kochman 5-0 George Cliette 4-10
M55 William Clark 16' 8 1/2"	M50 Morton Hahn 11:32.6	Don Henry 28.79 R Rivadeneyra 21.47	M40 Mike Purinton 12.21	M30 Charles Jordan 53.04	M45 Nat Carter 4-10
George Taylor 10'6"	M75 Albert Sabaroff 12:26.9	M70 Bill Eipel 28.99	Kent Dickinson 12.42	Jim Halsch 60.96 M35 George Wilson 54.20	Hike Valle 4-8
M60 Manny Herscher 13'3"	The state of the s	A Skonberg 25.32	W15 Joy MacDonald 15.08	Thomas Little 55.54	Jack James 4-4 MSO Jack Gilmore 4-10
Oscar Harris 12'1" Art Harris 10'0"	4th Annual Sri Chinmoy	Jeremiah Gaines 21.42	M35 Bill Bracken 27.54	N40 Greg Marshall 53.88*	M50 Jack Gilmore 4-10 M55 Tom Bartenfeld 4-2
M70 Eugene Wood 9'0"	Masters Games	W50 Joan Young 20.44 Joan Dash 20.37	M40 Mike Purinton 26.78	John Danforth 56.84 George Cliette 63.40	George Crouse 3-10
Bob Detweiler 2'9"	Forest Hills, NY; July 23	Joan Council 11.10	W45 Joy MacDonald 30.21	George Cliette 63.40 M45 M'rice McDonald 54.52	H70 Chas. Hirshey 3-0
W40 Skipper Clark 15'0"	100m	W60 Pearl Auerbach 16.26	W45 Joy MacDonald 72.10	Bill Jeffrey 62.80	M75 Bob Boal 3-10 W75 Vivian Nelson 3-0
W75 Vivian Nelson 7'4"	M50 Roosevelt Weaver 11.97	Virginia Dwyer 13.31	380v MacJonald 72.10	Arnold Gold 66.10	
	Mel Barnweil 12.21 Haig Bohigian 12.88	S Alaimo 8.66 W70 Rose Ruston 17.20	M35 Vin Ambrico 2:15	M50 Jim Bradley 89.60 M55 Charles Rose 62.80	POLE VAULT
triple jump	M60 Faul Rivadeneyra 15.50	Sylvia Schwartz 13.22	MSO Art Bigelow 3:02	Dick Dunn 66.54	M30 Kirk Dickie 11-0
M35 Ivan Black 37'10 1/2"	Senani Frankel 17.70	Marta Tamm 5.52	Mile M35 Vin Ambrico 4:57	George Crouse 75.50	Walter Creedle NH
Taylor Tunstall	Mike Guluzzi 18.55 M70 Jeremiah Gaines 15.18	Javelin	M45 Robert Daley 5:49	Charles Sneed 78.42 Jim Saxon 82.38	H35 Charles Strode 15-3
M45 Richard Kaye 29'3" M50 Haig Bohigian 34' 7 1/2"	Bill Eipel 16.38	M50 Steve Holmes 50.72	A50 Art Bigelow 6:31	M60 Jim Lav 64.50	Johnny Dye 12-6 Breeton Asbill 10-0
Dave Martin 32'6"	Ernest Pascale 18.01	Witold Bialokur 33.09	Mile Walk W35 Ethel Sperber 13:52	Milton Bliss 79.30	M40 Bill Busby 12-0
Earl Mege 28'2" M55 William Clark 31' 10 1/2"	W50 Marilyn Fitzgerald14.27	Haig Bohigian 32.00 M60 R Rivadeneyra 24.82	W35 Ethel Sperber 13:52 W65 Frances Bailey 13:17	Bruce Hudson 82.36 M65 E. B. Lloyd 87.40	M45 Bill Eubanks 10-0
Eli Barkan 30' 5 1/2"	Sulochana Kallayi 19.11	Don Henry 21.64	Long Jump	M70 Floyd Lennon 80.76	M50 Jack Gilmore 9-6 M55 George Crouse 5-0
George Taylor 23'7"	W60 Snehashila Alaimo 22.14	M70 Bill Eipel 30.38	M35 Cleveland Smith 18-4	Ralph Birchard 83.84	M75 Bob Boal 6-64
Med Curran 23'1" M70 Bob Detweiler 8' 5 1/2"	Ratul Pascale 27.00	Alfred Skonberg 18.69	Bill Bracken 16-10- MC Charles Hirshey 7-3-	Gaither Williams 92.20 N75 Caldwell Nixon 92.00°	0-1
H75 Claude Hills 22'7"	W70 Marta Tamm 28.24	E Pascale 13.59	. A Courtes nitsiey /-37	IN/ Caldvell Hixon 92.00	

Continued from previous page	Acta harman commender	I The same of the same of the same of	1 Shot put	1500 Meter racevalk	5000 meter run
Total pierious page	5000 METER RACE WALK	400 Meter dash M75 J.Dick 2:43.5	M75 Dick 21'2" M70 Taylor 30'3"	MEO Reistroffer 9:27	M35-39 Byrne 18:14.5 M50-54 Ruzicka 17:54.7
LONG JUMP	M30 Alvia Gaskill 27:54	M70 Blake 1:27.8 Taylor 1:47.9	Svisher 25'15"	Orr 10:31 M50 F.Brown 7:39.4	M60-64 Levis 26:12.3 M65-69 Cole 26:36.9
M30 Jerry McCorkie 25,55	M35 Bob Lakey 32:05 M40 Pete Sexton 31:53	M65 Rajcevich 1:21.8	M65 Rajcevich 31'4' M60 Brusca 44'3'	M40 Padilla 6:55	The second of th
M40 Greg Marshall 17-8%	M45 Ray McKinnis 24:40	Schmidt 1:25.3 M60 Walsh 1:10.3	Orr 35't"	Love 9:23 Shaw 9:24	II. Lardles
Gary Kochman 17-84 George Cliette 14-115	M50 Bob Hastings 32:52 M65 E. B. Lloyd 32:34	MS5 Brown 59.9	MS5 Richardson 36'3" MS0 Hendrix 41'1"	M35 Easterlund 8:19	M30-34 Zahr. 15:5 M40-44 Meisner 17:1
M50 Jack Gilmore 15-25	M70 Caldwell Nixon 38:38	Bienfang 1:17.7 M50 Davidson 1:01.3	Kemp 40'11"	F30 Vinar 8:47 Ballinger 9:01	M45-49 LaBelle 19:9 MGO-64 Hirsimaki 19:5
M55 Tom Bartenfeld 11-5 M70 Charles Hirshey 6-5°	W35 Anne Blair 35:52 W40 Hope Kerr 32:42	Haroux 1:12.8	Peterson 37'9" Smith 35'3"	M30 Crocker 7:40.7 R.Carlson 8:20	Halsh 19:6
W75 Vivian Nelson 5-105	June Hastings 39:13	M45 Nuccio 1:07.2 Grotevant 1:07.3	M45 Nepp1 38'5"	R.Carlson 8:20	300 meter hurdles
AS AS SOCIAL PROPERTY.	Janet McNeely 42:03 W45 Carlene Manion 33:58	r40 Lillis 57.2	Klerm 37'6" Schmidt 34'7"	3000 Meter racevalk Méd Reistroffer 19:27	M50-54 Pliner 54:0 M60-64 Walsh 57:6
TRIPLE JUMP	W55 Betty Petterson33:42	D.LaBelle 1:C5.8 Love 1:C5.6	M40 Woosencraft 40'75"	MEO Brown 15:26	Hirsimaki 63:1
ATTENDED THE PROPERTY OF A PARTY.	W65 Margaret McGee 43:40 W70 Eleanor Miller 38:40	M35 Natthews 52.4	D.LaBelle 37'0" Hess 34'45"	M40 Padilla 14:15 Love 16:31	and reported in the case has
M40 Larry Jones 25-25	The special and the special and the	F30 Rewelinski 1:13.5 MCO Wilguet 59.8	Truckenbrod 33'75"	Shaw 19:12	High jump
M45 Nat Carter 35-10	DeLand All-Comers & 5K RR	Ligman 1:00	M35 Burns 46'10". F30 V.Johnson 26'15"	M35 Jordan 17:31 Easterlund 17:38	M35-39 Axelrod 5'8"
M55 Tom Bartenfeld 27-55	DeLand, FL; July 24	800 Meter run	M30 D.Smith 33'15"	F30 Ballinger 18:26	M10-44 Meisner 6'it"
M70 Charles Hirshey14-55	50v	M70 Blake 3:23.9	Discus	M30 Crocker 15:57 R.Carlson 19:12	M15-49 G.LaBelle 4'5" M50-54 Smith 5'2"
SHOT PUT	M40 Kent Dickinson 6.07	M65 Schmidt 3:29 Cole 3:35	M75 Dick 63'5" M70 Taylor 77'9"	R.Cat250ii	langenfeld 5'2"
THE RESIDENCE OF THE PARTY OF T	Graham Hockaday 6.31 M45 Dave Driefuerst 6.67	M60 Levis 3:55 M55 Lindsey 2:39.2	M65 Cole 59'7"	TAC Midwest Regional	F50-54 Lyga 3'9"
OpenBill Waugh 46-10 M30 Billy Hogans 39-25	100m	Bienfang 2:47	M60 Brusca :46'8" Orr 5:'6"	Masters	M55-59 Ackerman 4'6" M60-64 Hirsimaki 4'8"
Beasey Hendrix 30-85	M35 John Long 16.22 M40 K Dickinson 12.22	M45 Nuccio 2:34.2	M55 H. Brown 80'6"	Championships	Robinson 4'2" M65-69 Beaudry 4'0"
M35 Bob Green 41-1 Pete Stockunas 36-2	G Hockaday 12.45	M40 Reiter 2:05.5	Ackerman 76'9" M50 Hardy 122'0"	Elmhurst, IL; July 24	Cole 3'5"
Bill Buchanan 33-11	M45 D Driefuerst 13.25	Rice 2:37.1	Hendrix 119'1"	100 meter run	M70-74 Taylor 3'1" M85-89 Pitcher 3'3"
M40 Jerry Bennett 36-64 Joseph Carter 35-64	M45 Ron Hill 27.00	Jenkins 2:11.	Kemp ::3'2's" Peterson :05'11's"	M30-34 Rewelinski 11:7 LaBeau 12:2	TO SEE THE PLANTAGE
M45 Mike Valle 36-7	D Driefuerst 27.87	Irvin 2:11.8 F35 Stiles 2:41	M45 Klehm 109'45"	Wilquet 12:9	M30-34 Petranek 13'0"
Dick Bloomfield 32-9 Ervin Mitchell 31-7	440y M45 R Hill 60.35	M35 Deidrich 2:17	Schmidt 108'9" Neppl 94'5"	M35-39 Blueford 11:4 C.Johnson 12:2	M10-44 Harvey 14'0"
M55 Len Olson 41-2	880y	M30 Bergstrom 2:09.6	Schultz 90'2"	M40-44 Hess 13:1 F40-44 Platis 18:1	F50-54 Lyga 5'10" M55-59 Ackerman 7'0"
Darvin Newton 34-9 M60 Bob Seligman 34-9	M30 Randy Reagor 2:03.4 M35 Vin Ambrico 2:03.8	1500 Meter run	M40 Truckenbrod 121'7" Woosencraft 117'3"	M45-49 . Johnson 11:3	M60-64 Hirsimiki 9'0" M65-69 Cole 5':0"
Bill Waugh 31-75	M50 Claude Midgett 2:32.6	M60 Levis 7:05 M55 Bienfang 5:30	Hess 102'11"	Lee 12:2 Qunn 12:5	M85-89 Pitcher 5'0"
M65 Floyd Simmons 39-6 M70 Chas. Hirshey 32-95	Mile M30 Joe Martinez 5:06.1	M45 Hutchcroft 4:45	M35 Burns :24'2" F35 V.Burns 73'11"	M50-54 Dobrovolny 12:1 Pliner 13:2	
M70 Chas. Hirshey 32-99 M75 Jack Wood 30-89	M50 C Midgett 5:40.4	DeGrande 4:49 Grotevant 5:21	Javelin	Haugo 13:2 Haroux 14:4	Long jump
W60 Anita Zetts 19-1	One Mile Walk	M40 Jenkins 4:33	M75 Dick 52'105"	M60-64 Robinson 12:8	M30-34 LaBeau 19'3" F40-44 Platis 9'115"
THE THE BEST SECTION OF THE PARTY OF	M30 Robert Carver · 10:35 M35 Chris Rotchstein 11:03	Pour Meter run	M70 Taylor 84'9" M60 Brusca 133'9"	Sochor 13:5 Levis 18:8	M45-49 August 16'9" G.LaBelle 13'4"
DISCUS	2 Mile Walk	M65 J.Schmidt nt Cole nt	Orr 46'8"	M65-69 Cole 21:4 M70-74 Taylor 23:1	MS0-54 F.Smith 13:10"
M30 Billy Hogans 123-5	M30 R Carver 21:25 M35 C Rotchstein 21:25	M60 Levis nt	M55 Richardson 107'4" Ackerman 96'5"	M75-79 Dick 29:12	M55-59 Ackerman 15'95"
Beasey Hendrix 79-5	5K RR	M45 Hutchcroft 10:36 DeGrande 10:44	M50 F. Brown 107'75"		M60-64 Hirsimaki 15'4" Robinson 14'7"
M35 Bob Green 120-6	M45 R Hill 21:55	GRotevant 12:13	M45 G.LaBelle 121'10's Schultz 91'10"	200 meter run M30-34 Revelinski 23:5	M65-69 Cole 7'10" M70-74 Lightfoot 11'85"
Pete Stockunas 115-0 Bill Buchanan 97-3	M50 C Midgette 20:03 M60 Larry Rush 22:02	M40 Lofye 10:18 Augustine 10:44		Zahn 23:6	. Taylor 7'7"
M40 Jerry Bennett 117-10	AND MARKET A STRAIT IN	H. hurdles	M40 Hess 121'10'3" D.LaBelle 120'3"	F30-34 Revelinski 33:5	M75-79 Dick 5'15" M85-89 Pitcher 6'45"
Joseph Carter 92-11 George Cliette 86-2	248	M60 Walsh 19.4	M30 Smith 102'5"	M35-39 Blueford 22:9 M40-44 Dyse 23:7	Tollar and the second
H45 Jack James 101-6		M50 Peterson 17.7 M55 Richardson 19.4	W. 1742	Harvey 23:9	Triple jump
Ervin Mitchell 98-6 Mike Valle 96-11		475 G.LaBelle 19.8 M40 Meisner 17.3	40	M15-49 Johnson 23:2	Smith 31'95"
M50 Jack Gilmore 105-9 M55 Len Olson 137-1	his ye was	M35 Druckrey 14.5	A LATER	Gunn 25:3	M40-44 Meisner 38'10" M45-49 August 34'11"
Darwin Newton 84-9	per in the second of	400 Meter hurdles M35 Druckrey 54.3	17	M50-54 Pliner 27:4 Haugo 28:1	G.LaBell- 16"" MSO-54 Smith 28'75"
M60 Bob Seligman 117-3	MIDWEST	Long jump	Latin Car Car Car	F50-54 Lyga 33:45	MSS-59 Ackerman 32'10\" MSO-64 Hirsimaki 32'0"
Bill Waugh 98-3 M65 Floyd Simmons 122-4	Sanda and the salary and the salary	M75 Dick 5'1"	Weight toss	160-64 Robinson 27:5	M65-69 Cole 21'95"
M70 Chas. Hirshey 71-2	The state of the s	The State of the Control of the Cont		Sochor 27:9	
THE RESIDENCE OF THE PROPERTY	The Northern Illinois	M70 Taylor 8'3"	20=	Pollack 29:1	M70-74 Taylor 17'4" M85-89 Pitcher 14'4"
M70 Chas. Hirshey 71-2 M75 Jack Hoo! 78-8 W60 Anita Zetts 44-11	Championship, 2nd Meet	M70 Taylor 8'3" M65 Cole 10'4" M60 Larsen 14'54		Pollack 29:1 M65-69 Cole 43:5 M70-74 Lightfoot 32:9	M70-74 Taylor 17'4"
H75 Jack Noo! 78-8	Championship, 2nd Meet Masters Grand Prix Series	M70 Taylor 8'3" M65 Cole 10'4"	20= M70 Taylor 31'10" M45 Klehm 51'0" Schmidt 44'0"	Pollack 29:1 M65-69 Cole 43:5 M70-74 Lightfoot 32:9 Taylor 51:9 M75-79 Dick 64:1	M70-74 Taylor 17-4- M85-89 Pitcher 14-4- Shot put
H75 Jack Noo! 78-8	Championship, 2nd Meet Masters Grand Prix Series July 17	M70 Taylor 8'3" M65 Cole 10'4" M60 Larsen 14'5½ Orr 9'10" M55 Richardson 16'1" Ackerman 15'10	20= M70 Taylor 31'10" M45 Klehm 51'0" Schmidt 44'0" G.Labelle 39'3"	Pollack 29:1 M65-69 Cole 43:5 M70-74 Lightfoot 32:9 Taylor 51:9	M70-74 Taylor 17'4" M85-89 Pitcher 14'4" Shot put M30-34 D.Smith 32'4" Hartman 29'6"
M75 Jack Noc! 78-8 W60 Anita Zetts 44-11 HAMMER THROW	Championship, 2nd Meet Masters Grand Prix Series July 17 All American - * 100 Meter dash	M70 Taylor 8'3" M65 Cole 10'4" M60 Larsen 14'5k Orr 9'10" M55 Richardson 16'1"	20= M70 Taylor 31'10" M45 Klehm 51'0" Schmidt 44'0" G.LaBelle 39'3" 25= M75 Dick 22'3"	Pollack 29:1 M65-69 Cole 43:5 M70-74 Lightfoot 32:9 Taylor 51:9 M75-79 Dick 64:1	M70-74 Taylor 17.4" M85-89 Pitcher 14.4" Shot put M30-34 D.Smith 32.4" Hartman 29.6" F30-34 V.Johnson 28.3"
M75 Jack Mon! 78-8 W60 Anita Zetts 44-11	Championship, 2nd Meet Masters Grand Prix Series July 17 All American - * 100 Meter dash M75 J.Dick 29.6	M70 Taylor 8'3" M65 Cole 10'4" M60 Larsen 14'5k Orr 9'10" M55 Richardson 16'1" ACKETMAN 15'10 M50 Peterson 16'0" Smith 13'1" M:5 L.Stopoulos 16'0"	20= M70 Taylor 31'10" M45 Klehm 51'0" Schmidt 44'0" G.LaBelle 39'3" 25= M75 Dick 12'3" M70 Taylor 51'0" M60 Brusca 42'0"	Pollack 29:1 M65-69 Cole 43:5 M70-74 Lightfoot 32:9 Taylor 51:9 M75-79 Dick 64:1 M85-89 Pitcher 34:1 400 meter run M30-34 Milquet 59:1	N70-74 Taylor 17:4" N85-89 Pitcher 14:4" Shot put M30-34 D.Smith 32:4" Hartman 29:6" F30-34 V.Johnson 28:3" M35-39 Burns 47:2" H40-44 Kirkpatrick 38:9"
H75 Jack Nov! 78-8 W60 Anita Zetts 44-11 HAMMER THROW M30 Beasey Hendrix 82-2 M35 Pete Stockunas 81-84 M45 Mike Valle 117-94	Championship, 2nd Meet Masters Grand Prix Series July 17 All American - * 100 Meter dash M75 J.Dick 29.6 M70 Blake 15.8 M65 Walsh 18.9	M70 Taylor 8'3" M65 Cole 10'4" M60 Larsen 14'5k Orr 9'10" M55 Richardson 16'1" Ackerman 15'10 M50 Peterson 16'0" Smith 13'1"	20= M70 Taylor 21'10" M45 Klehm 51'0" Schmidt 64'0" G.LaBelle 39'3" 25= M75 Dick 22'3" M70 Taylor 51'0" M60 Brusca 42'0" M55 Kemp 37'11"	Pollack 29:1 M65-69 Cole 43:5 M70-74 Lightfoot 32:9 Taylor 51:9 M75-79 Dick 64:1 M85-89 Pitcher 34:1 400 meter run M30-34 Milquet 59:1 M35-39 Matthews 51:6 Gibson 54:9	M70-74 Taylor 17:4" M85-89 Pitcher 14:4" Shot put M30-34 D.Smith 32:4" Hartman 29:6" F30-34 V.Johnson 28:3" M35-39 Burns 47:2" M40-44 Kirkpatrick 38:9" Hess 34:7" H45-49 H112 AR 55:2"
H75 Jack Mond 78-8 W60 Anita Zetts 44-11 HAMMER THROW M30 Beasey Hendrix 82-2 M35 Pete Stockunas 81-84	Championship, 2nd Meet Masters Grand Prix Series July 17 All American - * 100 Meter dash M75 J.Dick 29.6 M70 Blake 15.8 M65 Walsh 18.9 M60 Larsen 12.9	M70 Taylor 8'3" M65 Cole 10'4" M60 Larsen 14'5k Orr 9'10" M55 Richardson 16'1" Ackerman 15'10 M50 Peterson 16'0" Smith 13'1" M:5 L.Stopoulos 16'0" LaBelle 14'0" Schultz 12'9" M40 Reiter 18'8"	20= M70 Taylor 31'10" M45 Klehm 51'0" Schmidt 44'0" G.LaBelle 39'3" 25= M75 Dick 12'3" M70 Taylor 51'0" M60 Brusca 42'0" M55 Kemp 37'11" M45 Klehm 37'3" Schmidt 35'11"	Pollack 29:1 M65-69 Cole 43:5 M70-74 Lightfoot 32:9 Taylor 51:9 M75-79 Dick 64:1 M85-89 Pitcher 34:1 400 meter run M30-34 Milquet 59:1 H35-39 Satthews 51:6 Gibson 54:9 Schooler 56:7 C.Johnson 58:5	M70-74 Taylor 17:4- M85-89 Pitcher 14:4- M85-89 Pitcher 14:4- M30-34 D.Smith 32:4- Hartman 29:6- F30-34 V.Johnson 28:3- M35-39 Burns 47:2- M40-44 Kirkpatrick 38:9- Hess 34:7-
H75 Jack Nov! 78-8 W60 Anita Zetts 44-11 HAMMER THROW M30 Beasey Hendrix 82-2 M35 Pete Stockunas 81-84 M45 Mike Valle 117-94 Dick Bloonfield 113-1	Championship, 2nd Meet Masters Grand Prix Series July 17 All American - * 100 Meter dash M75 J.Dick 29.6 M70 Blake 15.8 M65 Walsh 18.9 M60 Larsen 12.9 Reistrotfer 16.3 Levis 17.7	M70 Taylor 8'3" M65 Cole 10'4" M60 Larsen 10'4" M55 Richardson 16'1" Ackerman 15'10 M50 Peterson 16'0" Smith 13'1" M:5 L.Stopoulos 16'0" Schultz 12'9" M40 Reiter 18'8" Coston 15'4% M30 Dothard 20'4'5	20= M70 Taylor 31'10" M45 Klehm 51'0" Schmidt 44'0" G.LaBelle 39'3" 25= M75 Dick 12'3" M70 Taylor 51'0" M60 Brusca 42'0" M55 Kemp 37'11" M55 Kemp 37'13" Schmidt 35'11" G.LaBelle 32'2"	Pollack 29:1 M65-69 Cole 43:5 M70-74 Lightfoot 32:9 Taylor 51:9 M75-79 Dick 64:1 M85-89 Pitcher 34:1 400 meter run M30-34 Wilquet 59:1 M35-39 Satthews 51:6 Gibson 54:9 Schooler 56:7 C.Johnson 58:5 M40-44 Dyce 53:2 Lillis 57:5	M70-74 Taylor 17:4" M85-89 Pitcher 14:4" M30-34 D.Smith 32:4" M30-34 D.Smith 32:4" M30-34 D.Smith 32:4" M30-34 D.Smith 32:4" M35-39 Burns 47:2" M40-44 Kirkpatrick 38:9" M55-49 M11 AR 35:2" Schmidt 35:11" F45-49 M11 32:3" M50-54 Maugo 44:7" M55-89 M50-54 Maugo 44:7" M55-89 M50-54 Maugo 44:7" M55-89 M50-54 Maugo M51-80
H75 Jack Mon! 78-8 M60 Anita Zetts 44-11 HAMMER THROW M30 Beasey Hendrix 82-2 M35 Pete Stockunas 81-84 M45 Mike Valle 117-94 Dick Bloomfield 113-1 M55 Len Olson 120-14 M70 Chas. Hirshey 72-11	Championship, 2nd Meet Masters Grand Prix Series July 17 All American - * 100 Meter dash M75 J.Dick 29.6 M70 Blake 15.8 M65 Walsh 18.9 M60 Larsen 12.9 Reistrotfer 16.3	M70 Taylor 8'3" M65 Cole 10'4" M60 Larsen 14'5k Orr 9'10" M55 Richardson 16'1" Ackerman 15'10 M50 Peterson 16'0" Smith 13'1" M;5 L.Stopoulos 16'0" LaBelle 14'0" Schultz 12'9" M40 Reiter 18'8" Coston 15'4k M33 Dothard 20'4k Ligman 16'11	20= M70 Taylor 31'10" M45 Klehm 51'0" Schmidt 44'0" G.LaBelle 39'3" 25= M75 Dick 22'3" M70 Taylor 51'0" M60 Brusca 42'0" M55 Kemp 37'11" Klehm 37'3" Schmidt 35'11" G.LaBelle 32'2"	Pollack 29:1 M65-69 Cole 43:5 M70-74 Lightfoot 32:9 Taylor 51:9 M75-79 Dick 64:1 M85-89 Pitcher 34:1 400 meter run M30-34 Milquet 59:1 M35-39 Matthews 51:6 Gibbson 54:9 Schooler 56:7 C.Johnson 58:5 M40-44 Dyce 53:2	M70-74 Taylor 17:4" M85-89 Pitcher 14:4" M85-89 Pitcher 14:4" M30-34 D.Smith 32'4" Martman 29'6" M85-39 Burns 47'2" M40-44 Kirkpatrick 36'9" M85-49 M11
H75 Jack Mond 78-8 M60 Anita Zetts 44-11 HAMMER THROW M30 Beasey Hendrix 82-2 M35 Pete Stockunas 81-84 M45 Mike Valle 117-94 Dick Bloonfield 113-1 M55 Len Olson 120-14 M70 Chas. Hirshey 72-11	Championship, 2nd Meet Masters Grand Prix Series July 17 All American - * 100 Neter dash M75 J.Dick 29.6 M70 Blake 15.8 M65 Walsh 18.9 M60 Larsen 12.9 Reistrotfer 16.3 Lewis 17.7 M55 Bolevski 13.1 M50 Dobrovolny 12.6 Haroux 15.2	M70 Taylor 8'3' M65 Cole 10'4' M60 Larsen 10'4' M60 Larsen 16'1' M55 Richardson 16'1' Ackerman 15'10 M50 Peterson 16'0' Smith 13'1' M:5 L.Stopoulos 16'0' LaBelle 14'0' Schultz 12'9' M40 Reiter 18'8' Coston 15'4'a M30 Dothard 20'4'a Ligman 16'11 Triple jump M75 Dyke 10'6	20= M70 Taylor 31'10" M45 Klehm 51'0" Schmidt 44'0" G.LaBelle 39'3" 25# M75 Dick 22'3" M70 Taylor 51'0" M60 Brusca 42'0" Kemp 37'11" M55 Klehm 37'3" Schmidt 35'11" G.LaBelle 32'2" M30 Smith 33'1" Grocker 24'5" 355 M55 M55 M55 M56	Pollack 29:1 M65-69 Cole 43:5 M70-74 Lightfoot 32:9 Taylor 51:9 M75-79 Dick 64:1 M85-89 Pitcher 34:1 400 meter run M30-34 Wilquet 59:1 M35-39 Satthews 51:6 Gibson 54:9 Schooler 56:7 C.Johnson 58:5 M40-44 Dyce 53:2 Lillis 57:5 M45-49 Johnson 51:2 Gunn 56:5 Nuccio 56:8	M70-74 Taylor 17:4" M85-89 Pitcher 14:4" M85-89 Pitcher 14:4" M85-89 Pitcher 14:4" M85-89 Pitcher 14:4" M85-89 Pitcher 19:6" M85-99 Pitcher M85-99 Pitcher M85-49 Pitcher M85-49 Pitcher M85-49 Pitcher M85-49 Pitcher M85-49 Pitcher M85-52 Pitcher M85-54 Pitcher M85-84 P
H75 Jack Nov! 78-8 W60 Anita Zetts 44-11 HAMMER THROW M30 Beasey Hendrix 82-2 M35 Pete Stockunas 81-84 M45 Mike Valle 117-94 Dick Bloonfield 113-1 M55 Len Olson 120-14 M70 Chas. Hirshey 72-11 JAVELIN M30 Al Rodd 167-4 Mark Williamson 118-1	Championship, 2nd Meet Masters Grand Prix Series July 17 All American - * 100 Meter dash M75 J.Dick 29.6 M70 Blake 15.8 M65 Walsh 18.9 M60 Larsen 12.9 Reistrotfer 16.3 Lewis 17.7 M55 Bolevski 13.1 M50 Dobrovolny 12.6 Haroux 15.2 M45 L.Stcpoulos 12.6 G.Jabelle 13.0	M70 Taylor 8'3" M65 Cole 10'4" M60 Larsen 14'5k Orr 9'10" M55 Richardson 16'1" Ackerman 15'10 M50 Peterson 16'0" Smith 13'1" M:5 L.Stopoulos 16'0" LaBelle 14'0" Schultz 12'9" M40 Reiter 18'8" Coston 15'4k M30 Dothard 20'4% Ligman 16'11 Triple jump M75 Dyke 10'6 M70 Taylor 16'7	20= M70 Taylor 31'10" M45 Klehm 51'0" Schmidt 44'0" G.LaBelle 39'3" 25# M75 Dick 22'3" M70 Taylor 51'00 M60 Brusca 42'0" M55 Kemp 37'11" M55 Klehm 37'3" Schmidt 35'11" G.LaBelle 32'2" M30 Smith 33'1" Grocker 24'5" 35# M75 Dick 8'8" M75 Dick B'8" M75 Dick B'8" M75 Dick B'8" M75 Dick Dick	Pollack 29:1 M65-69 Cole 43:5 M70-74 Lightfoot 32:9 Taylor 51:9 M75-79 Dick 64:1 M85-89 Pitcher 34:1 400 meter run M30-34 Milquet 59:1 M35-39 Matthews 51:6 Gibson 54:9 Schooler 56:7 C.Johnson 58:5 M40-44 Dyce 53:2 Lillis 57:5 M5-49 Johnson 51:2 Gunn 56:5 Nuccio 66:8 M50-54 Davidson 63:7 Haroux 64:1	M70-74 Taylor 17:4 M85-89 Pitcher 14:4 M85-89 Pitcher 14:4 M85-89 Pitcher 14:4 M85-89 Pitcher 14:4 M85-89 Pitcher 17:4 M85-89 Pitcher 17:4 M85-89 Pitcher M85-89 Pitcher M85-99
H75 Jack Nov. 2 78-8 W60 Anita Zetts 44-11 HAMMER THROW M30 Beasey Hendrix 82-2 M35 Pete Stockunas 81-84 M45 Mike Valle 117-94 Dick Bloonfield 113-1 M55 Len Olson 120-14 M70 Chas. Hirshey 72-11 JAVELIN M30 Al Rodd 167-4	Championship, 2nd Meet Masters Grand Prix Series July 17 All American - * 100 Meter dash M75 J.Dick 29.6 M70 Blake 15.8 M65 Walsh 18.9 M60 Larsen 12.9 Reistrotfer 16.3 Lewis 17.7 M55 Bolevski 13.1 M50 Dobrovolny 12.6 Haroux 15.2 M45 L.Stcpoulos 12.6 G.JaBelle 13.0 Grotevant 14.0	M70 Taylor 8'3' M65 Cole 10'4' M60 Larsen 10'4' M60 Larsen 16'1' M55 Richardson 16'1' Ackerman 15'10 M50 Peterson 16'0' Smith 13'1' M:5 L.Stopoulos 16'0' LaBelle 14'0' Schultz 12'9' M40 Reiter 18'8' Coston 15'4' Ligman 16'11 Triple jump M75 Dyke 10'6 M70 Taylor 16'7 M65 Rajcevich 23'1 Cole 23'1	20= M70 Taylor 31'10" M45 Klehm 51'0" Schmidt 44'0" G.LaBelle 39'3" 25# M75 Dick 22'3" M70 Taylor 51'0" M60 Brusca 42'0" M55 Kemp 37'11" M55 Klehm 37'3" Schmidt 35'11" G.LaBelle 32'2" M30 Smith 33'1" Grocker 24'5" 35# M75 Dick 8'8" M75 Dick 8'8" M75 Kemp 28'6" 28'6" 33'1" Crocker 24'5" 38'8" M75 Kemp 28'6" 33'1" 33'1" 33'1" 35# M75 Kemp 28'6" 33'1" 3	Pollack 29:1 M65-69 Cole 43:5 M70-74 Lightfoot 32:9 Taylor 51:9 M75-79 Dick 64:1 M85-89 Pitcher 34:1 400 meter run M30-34 Wilquet 59:1 M35-39 Matthews 51:6 Closon 54:9 Schooler 56:7 C.Johnson 58:5 M40-44 Dyce 53:2 Lillis 57:5 M45-49 Johnson 51:2 Coun 56:5 Nuccio 56:8 M50-54 Bavidson 63:3 M50-54 Baroux 64:1 M55-59 Haroux 64:1 M55-59 Haroux 64:3 M50-64 Sochor 64:5	M70-74 Taylor 17:4" M85-89 Pitcher 14:4" M85-89 Pitcher 14:4" M85-89 Pitcher 14:4" M85-89 Pitcher 14:4" M85-89 Pitcher 12:6" M85-89 Pitcher 17:6" M85-99 Pitcher M85-99 Pitcher M85-99 Pitcher M85-49 Pitcher M85-49 Pitcher M85-99 Pitcher M85-59 Pitcher M85-64 Robinson M85-89 Pitcher
### ### ##############################	Championship, 2nd Meet Masters Grand Prix Series July 17 All American - * 100 Meter dash M75 J.Dick 29.6 M70 Blake 15.8 M65 Walsh 18.9 M60 Larsen 12.9 Reistrotfer 16.3 Levis 17.7 M55 Bolevski 13.1 M50 Dobrovolny 12.6 Haroux 15.2 M45 L.Stcpoulos 12.6 G.IaBelle 13.0 Grotevant 14.0 F40 Esposito 19.1 M40 Costen 12.4	M70 Taylor 8'3" M65 Cole 10'4" M60 Larsen 14'5k Orr 9'10" M55 Richardson 16'1" Ackerman 15'10 M50 Peterson 16'0" Smith 13'1" M:5 L.Stopoulos 16'0" LaBelle 14'0" Schultz 12'9" M40 Reiter 18'8" Coston 15'4k M30 Dothard 20'4k Ligman 16'11 Triple jump M75 Dyke 10'6 M70 Taylor 16'7 M65 Rajcevich 23'1	20= M70 Taylor 31'10" M45 Klehm 51'0" Schmidt 44'0" G.LaBelle 39'3" 252 M75 Dick 12'3" M70 Taylor 51'0" M60 Brusca 42'0" M55 Kemp 37'11" M45 Klehm 37'3" Schmidt 35'11 G.LaBelle 32'2" M30 Smith 33'1" Crocker 24'5" 352 M75 Dick 8'8" M70 Taylor 20'6" M55 Kemp 28'6" M55 Klehm 32'7" Schmidt 27'54" M56 Klehm 32'7" Schmidt 27'54" 27'54" M56 M5	Pollack 29:1 M65-69 Cole 43:5 M70-74 Lightfoot 32:9 Taylor 51:9 M75-79 Dick 64:1 M85-89 Pitcher 34:1 400 meter run M30-34 Milquet 59:1 M35-39 Matthews 51:6 Gibson 54:9 Schooler 56:7 C. Colohnson 58:5 M40-44 Dyce 53:2 Lillis 57:5 M45-49 Johnson 51:2 Coun 56:5 Muccio 66:8 M50-59 H. Brown 63:3 M55-59 H. Brown 63:3 M60-64 Sochor 64:5 D. Smith 64:9 Smallwood 78:1	N70-74 Taylor 17:4 M85-89 Pitcher 14:4 M30-34 D.Smith 32:4 Hartman 29:6 F30-34 V.Johnson 28:3 M35-39 Burns 47:2 H40-44 Kirkpatrick 38:9 Hess 34:7 M55-49 Hill AR 55:2 Schmidt 35:11 F45-49 Huff 32:3 H50-54 Haugo 44:7 Hendrix 39:6 Snith 33:9 Slick 33:4 F50-5 Lyga 25:5 M50-59 Pike 32:7 M60-64 Robinson 37:1 Mallace 37:1 Mallace 37:1 M61-69 C.Peaudry 34:8 M65-69 C.Peaudry 34:8
H75 Jack Mond 78-8 M60 Anita Zetts 44-11 HAMMER THROW M30 Beasey Hendrix 82-2 M35 Pete Stockunas 81-84 M45 Mike Valle 117-94 Dick Bloonfield 113-1 M55 Len Olson 120-14 M70 Chas. Hirshey 72-11 JAVELIN M30 A1 Rodd 167-4 Mark Williamson 118-1 Billy Hogans 97-11 Beasey Hendrix 97-9	Championship, 2nd Meet Masters Grand Prix Series July 17 All American - * 100 Meter dash M75 J.Dick 29.6 M70 Blake 15.8 M65 Walsh 18.9 M60 Larsen 12.9 Reistrotfer 16.3 Lewis 17.7 M55 Bolewski 13.1 M50 Dobrovolny 12.6 Haroux 15.2 M45 L.Stcpoulos 12.6 G.Jabelle 13.0 Grotevant 14.0 F40 Esposito 19.:	M70 Taylor 8'3' M65 Cole 10'4' M60 Larsen 10'4' M60 Larsen 16'1' M55 Richardson 16'1' Ackerman 15'10 M50 Peterson 16'0' Smith 13'1' M:5 L.Stopoulos 16'0' LaBelle 14'0' Schultz 12'9' M40 Reiter 18'8' Coston 15'4' M30 Dothard 20'4' Ligman 16'11 Triple jump M75 Dyke 10'6 M70 Taylor 16'7 M65 Rajcevich 23'1 Cole 23'1 M50 Peterson 32'8 F.Brown 31'5	20= M70 Taylor 31'10" M45 Klehm 51'0" Schmidt 44'0" G.LaBelle 39'3" 25\frac{1}{2} M75 Dick 22'3" M70 Taylor 51'0" M60 Brusca 42'9" M55 Kemp 37'11" M45 Klehm 37'3" Schmidt 35'11" G.LaBelle 32'2" M30 Smith 33'1" Crocker 24'5" 35\frac{1}{2} M75 Dick 8'8" M70 Taylor 20'6" M55 Kemp 28'6" M55 Klehm 32'7" Schmidt 27'5\frac{1}{2} G.LaBelle 26'2" M40 Hess 24'6"	Pollack 29:1 M65-69 Cole 43:5 M70-74 Lightfoot 32:9 Taylor 51:9 M75-79 Dick 64:1 M85-89 Pitcher 34:1 400 meter run M30-34 Milquet 59:1 M35-39 Matthevs 51:6 Cibson 54:9 Scitooler 56:7 C.Johnson 58:5 M40-44 Dyce 53:2 Lillis 57:5 M5-49 Johnson 51:2 Cunn 56:5 Nuccio 66:8 M50-54 Brown 63:3 M50-59 H. Brown 63:3 M60-64 Sochor 64:9 D. Smith 64:9 Salivood 78:1 M65-69 Cole 1:43.3	N70-74
### ### ### ### ### ### ### ### ### ##	Championship, 2nd Meet Masters Grand Prix Series July 17 All American - * 100 Meter dash M75 J.Dick 29.6 M70 Blake 15.8 M65 Walsh 18.9 M60 Larsen 12.9 Reistrotfer 16.3 Lewis 17.7 M55 Bolevski 13.1 M50 Dobrovolny 12.6 Haroux 15.2 L.Stopoulos 12.6 G.Jabelle 13.0 Grotevant 14.0 F40 Esposito 19.1 M40 Coston 12.4 Hess 12.9 D.LaPelle 13.1 Love 13.6	M70 Taylor 8'3" M65 Cole 10'4" M60 Larsen 10'4" M60 Larsen 16'1" Ackerman 15'10 M55 Richardson 16'1" Smith 13'1" M;5 L.Stopoulos 16'0" Schultz 12'9" M40 Reiter 18'8" Coston 15'4% M30 Dothard 20'4% Ligman 16'11 Triple jump M75 Dyke 10'6 M70 Taylor 16'7 M65 Rajcevich 23'1 Cole 23'1 Cole 23'1 M55 Ackerman 32'5 M50 Peterson 32'8 F.Brown 31'5 Smith 29'0 M45 LaBelle 28'5	20= M70 Taylor 31'10" M45 Klehm 51'0" Schmidt 44'0" G.LaBelle 39'3" 25\frac{1}{2} M75 Dick 22'3" M70 Taylor 51'0" M60 Brusca 42'9" M55 Kemp 37'11" M45 Klehm 37'3" Schmidt 35'11" G.LaBelle 32'2" M30 Smith 33'1" Crocker 24'5" 35\frac{1}{2} M75 Dick 8'8" M70 Taylor 20'6" M55 Kemp 28'6" M55 Klehm 32'7" Schmidt 27'5\frac{1}{2} G.LaBelle 26'2" M40 Hess 24'6" M40 Hess 24'6" M40 Hess 24'6" M40 Smith 24'7" 20'11" M40 M65 M30 Smith 24'7" 20'11" M50 M50	Pollack 29:1 M65-69 Cole 43:5 M70-74 Lightfoot 32:9 Taylor 51:9 M75-79 Dick 64:1 M85-89 Pitcher 34:1 400 meter run M30-34 Milquet 59:1 M35-39 Matthews 51:6 Gibson 54:9 Schooler 56:7 C. Colohnson 58:5 M40-44 Dyce 53:2 Lillis 57:5 M45-49 Johnson 51:2 Coun 56:5 Muccio 66:8 M50-59 H. Brown 63:3 M55-59 H. Brown 63:3 M60-64 Sochor 64:5 D. Smith 64:9 Smallwood 78:1	M70-74 Taylor 17.4 M85-89 Pitcher 14.4 M85-89 Pitcher 14.4 M30-34 D.Smith 32.4 Hartman 29.6 F30-34 V.Johnson 28.3 M35-39 Burns 47.2 M40-44 Kirkpatrick 38.9 Hess 34.7 M45-49 Hill AR 55.2 Schmidt 55.11 F45-49 Huff 32.3 M50-54 Haugo 44.7 Hendrix 39.6 Snith 33.9 Slick 33.4 F50-54 Lygs 25.5 M55-59 Pike 32.7 M60-64 Robinson 37.9 Hreimaki 37.1 Mallace 37. J. Beaudry 34.8 M65-69 C. Peaudry 34.8 F65-69 H. Swisher 14.8 M70-74 Taylor 29.3
## ## ## ## ## ## ## ## ## ## ## ## ##	Championship, 2nd Meet Masters Grand Prix Series July 17 All American - * 100 Meter dash M75 J.Dick 29.6 M70 Blake 15.8 M65 Walsh 18.9 M60 Larsen 12.9 Reistrotfer 16.3 Levis 17.7 M55 Bolevski 13.1 M50 Dobrovolny 12.6 Haroux 15.2 M45 L.Stcpoulos 12.6 G.JaBelle 13.0 Grotevant 14.0 F40 Esposito 19.: M40 Costen 12.4 Hess 12.9 D.LaPelle 13.1 Love 13.6 M35 Blueford 11.4 Lutz 12.2	M70 Taylor 8'3" M65 Cole 10'4" M60 Larsen 10'4" M60 Larsen 16'1" M50 Richardson 16'1" Ackerman 15'10 16'0" Smith 13'1" M:5 L.Stopoulos 16'0" LaBelle 14'0" Schultz 12'9" M40 Reiter 18'8" Coston 15'4% M30 Dothard 20'4% Ligman 16'11 Triple jump M75 Dyke 10'6 10'6 M70 Taylor 16'7'	20= M70 Taylor 31'10" M45 Klehm 51'0" Schmidt 44'0" G.LaBelle 39'3" 25= M75 Dick 22'3" M70 Taylor 51'0" M60 Brusca 42'9" M55 Kemp 37'11" M45 Klehm 37'3" Schmidt 35'11" G.LaBelle 32'2" M30 Smith 33'1" Crocker 24'5" 35= M75 Dick 8'8" M70 Taylor 20'0" M55 Kemp 28'6" M55 Klehm 32'7" Schmidt 27'5\sqrt{g} G.LaBelle 26'2" M40 Hess 24'6" M40 Smith 24'7" Crocker 20'1" 20'1" Crocker 20'1" 24'7" Crocker 20'1" 39'3" M75 M60	Pollack 29:1 M65-69 Cole 43:5 M70-74 Lightfoot 32:9 Taylor 51:9 M75-79 Dick 64:1 M85-89 Pitcher 34:1 400 meter run M30-34 Milquet 59:1 M35-39 Matthews 51:6 Gibbson 54:9 Schooler 56:7 C. Colohnson 58:5 M40-44 Dyce 53:2 Lillis 57:5 M45-49 Johnson 51:2 Counn 56:5 Muccio 66:8 M50-51 Davidson 63:7 Maroux 64:1 M55-59 H. Brown 63:3 M65-69 Cole 1:43.3 M70-74 Lightfoot 1:16.3 Taylor 1:58.9	NTO-74 Taylor 17.4 M85-89 Pitcher 14.4 M30-34 D.Smith 32.4 Hartman 29.6 F30-34 V.Johnson 28.3 M35-39 Burns 47.2 M40-44 Kirkpatrick 36.9 Hess 34.7 M45-49 Hill AR 55.2 Schmidt 35.11 F45-49 Huff 32.3 M50-54 Haugo 44.7 Hendrix 39.6 Smith 33.9 Slick 33.4 F50-55 Pike 32.7 M60-64 Robinson 37.9 M65-69 Robinson 37.1 Mallace 37.1 J. Beaudry 34.8 M55-69 C. Peaudry 41.1 Cole 22.7 F55-69 H. Swisher 41.8 M70-74 Taylor 29.3 Swisher 23.4 M75-79 Dick 23.4 M85-79 Dick 23.4 M75-79 Dick 23.4 M75-79 Dick 24.8 M85-80 M. Swisher 23.4 M75-79 Dick 24.8 M85-80 M. Swisher 23.4 M75-79 Dick 24.8 M75-79 Mallace 23.4 M75-79 Dick 24.8 M75-79 Mallace 24.8 M75-79 Mallace 24.8 M75-79 Dick 24.8 M75-79 Mallace 24.8 M75-79 Mallace 24.8 M75-79 M75-79 M75-79 M75-79 M85-80 M75-7
### ### ### ### ### ### ### ### ### ##	Championship, 2nd Meet Masters Grand Prix Series July 17 All American - * 100 Meter dash M75 J.Dick 29.6 M70 Blake 15.8 M65 Walsh 18.9 M60 Larsen 12.9 Reistrotfer 16.3 Lewis 17.7 M55 Bolevski 13.1 M50 Dobrovolny 12.6 Haroux 15.2 L.Stopoulos 12.6 G.Jabelle 13.0 Grotevant 14.0 F40 Esposito 19.1 M40 Coston 12.4 Hess 12.9 D.Latelle 13.1 Love 13.6 M35 Blueford 11.4 Lutz 12.2 C.Johnson 12.2	M70 Taylor 8'3" M65 Cole 10'4" M60 Larsen 10'4" M50 Richardson 16'1" Ackerman 15'10 M50 Peterson 16'0" Smith 13'1" M:5 L.Stopoulos 16'0" LaBelle 14'0" Schultz 12'9" M40 Reiter 18'8" Coston 15'4% Ligman 16'11 Triple jump M75 Dyke 10'6 M70 Taylor 16'7 M65 Rajcevich 23'1 Cole 23'1 K50 Ackerman 32'8 F.Brown 31'5 Smith 29'0 M45 LaBelle 28'5 Smith 29'0 M45 LaBelle 28'5 M30 D.Smith 31'6 M30 D.Smith 31'6	20= M70 Taylor 31'10" M45 Klehm 51'0" Schmidt 44'0" G.LaBelle 39'3" 25= M75 Dick 22'3" M70 Taylor 51'0" M60 Brusca 42'9" M55 Kemp 37'11" M45 Klehm 37'3" Schmidt 35'11" G.LaBelle 32'2" M30 Smith 33'1" Crocker 24'5" 35= M75 Dick 8'8" M70 Taylor 20'0" M55 Kemp 28'6" M55 Klehm 32'7" Schmidt 27'5\sqrt{g} G.LaBelle 26'2" M40 Hess 24'6" M40 Smith 24'7" Crocker 20'1" 20'1" Crocker 20'1" 24'7" Crocker 20'1" 39'3" M75 M60	Pollack 29:1 M65-69 Cole 43:5 M70-74 Lightfoot 32:9 Taylor 51:9 M75-79 Dick 64:1 M85-89 Pitcher 34:1 400 meter run M30-34 Milquet 59:1 M35-39 Matthews 51:6 Gibson 54:9 Schooler 56:7 C.Johnson 58:5 M40-44 Dyce 53:2 Lillis 57:5 M5-49 Johnson 51:2 Gunn 56:5 Nuccio 66:8 M50-54 Davidson 63:7 Haroux 64:1 M55-59 H. Brown 63:3 M60-64 Sochor 64:5 D. Smith 64:9 Smilwod 78:1 M65-69 Cole 1:43.3 M70-74 Lightfoot 1:16.3 M70-74 Lightfoot 1:16.9 800 meter run M10-34 Mitzinger 2:03.6 800 meter run M10-34 Mitzinger 2:03.6	M70-74 Taylor 17.4 M85-89 Pitcher 14.4 M30-34 D.Smith 32.4 Hartman 29.6 F30-34 V.Johnson 28.3 M35-39 Burns 47.2 M40-44 Kirkpatrick 38.9 Hess 34.7 M55-49 Hill AR 55.2 Schmidt 35.11 F45-49 Huff 32.3 M50-54 Haugo 44.7 Hendrix 39.6 Smith 33.9 Siick 33.4 F50-55 Lyga 25.5 M55-59 Pike 32.7 M60-64 Robinson 37.9 M60-64 Robinson 37.9 M61ace 37.1 M61ace 37.1 M61ace 37.1 M65-69 C. Peaudry 34.8 M65-69 C. Peaudry 41.1 Cole 22.7 F65-69 H. Svisher 14.8 M70-74 Taylor 29.3 Swisher 23.4
### ### ### ### ### ### ### ### ### ##	Championship, 2nd Meet Masters Grand Prix Series July 17 All American - * 100 Meter dash M75 J.Dick 29.6 M70 Blake 15.8 M65 Walsh 18.9 M60 Larsen 12.9 Reistrotfer 16.3 Lewis 17.7 M55 Bolevski 13.1 M50 Dobrovolny 12.6 G.IaBelle 13.0 Grotevant 14.0 F40 Esposito 19.1 M40 Costen 12.4 M50 D.LaPelle 13.1 Love 13.6 M35 Blueford 11.4 Lutz 12.2 C.Jonnson 12.2 M30 Zahn 11.4 Rewelinski 11.5	M70 Taylor 8'3" M65 Cole 10'4" M60 Larsen 10'4" M60 Larsen 16'1" M50 Richardson 16'1" Ackerman 15'10 16'0" Smith 13'1" M:5 L.Stopoulos 16'0" LaBelle 14'0" 14'0" Schultz 12'9" M6'0 M40 Reiter 18'8" Coston 15'44 16'11 Triple jump 10'6 10'6 M75 Dyke 10'6 M70 Taylor 16'11 Triple jump 16'11 16'7 M65 Rajcevich 23'1 Cole 23'1 16'0" M50 Peterson 32'8 F. Brown 31'5 M45 LaBelle 28'5 M40 Meisner 37'9 M30 D.Smith 31'6 Hich Jump 31'6	20= M70 Taylor 31'10" M45 Klehm 51'0" Schmidt 44'0" G.LaBelle 39'3" 25= M75 Dick 22'3" M70 Taylor 51'0" M60 Brusca 42'9" M55 Kemp 37'11" Klehm 37'3" Schmidt 35'11" G.LaBelle 32'2" M30 Smith 33'1" Grocker 24'5" 35= M75 Dick 8'8" M70 Taylor 20'6" M55 Kemp 28'6" M55 Klehm 32'7" Schmidt 27'5\sqrt{g} G.LaBelle 26'2" M40 Hess 24'6" M50 Smith 24'7" Crocker 20'1" 56= M70 Taylor 8'6" M55 Klehm 21'9" 8'6" M55 Klehm 21'9" 8'6" M55 Klehm 21'9" M56 M56 Klehm 21'9" M56 M56 M570 Taylor 8'6" M56 M56 Klehm 21'9" M56 M56 M56 M56 Klehm 21'9" M56 M	Pollack 29:1 M65-69 Cole 43:5 M70-74 Lightfoot 32:9 Taylor 51:9 M75-79 Dick 64:1 M85-89 Pitcher 34:1 400 meter run M30-34 Milquet 59:1 M35-39 Matthews 51:6 Closon 54:9 Schooler 56:7 C.Johnson 58:5 M40-44 Dyce 53:2 Lillis 57:5 M45-49 Johnson 51:2 Coun 56:5 Muccio 66:8 M50-54 Davidson 63:2 M350-59 H.Brown 63:3 M50-64 Sochor 64:5 D.Snith 64:9 Snallwood 78:1 M55-69 Cole 1:43.3 M70-74 Lightfoot 1:16.3 Taylor 1:58.9 800 meter run M30-34 Matzinger 2:03.6 Cesthardt 2:04.8 F30-34 Revelinski 2:49.9	M70-74 Taylor 17.4 M85-89 Pitcher 14.4 M85-89 Pitcher 12.5 M85-99 Burns 47.2 M45-49 Hill AR 55.2 Schmidt 55.11 F45-49 Huff 32.3 M55-54 Haugo 44.7 Hendrix 39.6 Snith 33.9 Slick 33.4 F50-54 Lyga 25.4 M55-59 Pike 32.7 M85-69 C. Peaudry 37.1 Mallace 37.1 M85-69 C. Peaudry 41.1 Cole F65-69 H, Swisher 14.8 M75-79 Dick 29.3 Swisher 23.4 Discus Discus Discus Discus Discus Discus Discus Discus Discus Discus Discus Discus Discus Discus M85-89 Pitcher 23.4 M8
M75 Jack Mon! 78-8 M60 Anita Zetts 44-11 MAMMER THROW M30 Beasey Hendrix 82-2 M35 Pete Stockunas 81-8 M45 Mike Valle 117-9 Dick Bloonfield 113-1 M55 Len Olson 120-1 M70 Chas. Hirshey 72-11 M70 Chas. Hirshey 72-11 M70 Mark Milliamson 118-1 Billy Hogans 97-1 Beasey Hendrix 97-9 M35 Bob Conroy 196-6 Bob Green 131-3 Pete Stockunas 113-6 M40 Bill Busby 160-1 Jerry Bennet 109-1 George Cliette 101-9 Larry Jones 99-1 M45 Bill Jeffrey 118-2 Jack James 111-4 Ervin Mitchell 68-1	Championship, 2nd Meet Masters Grand Prix Series July 17 All American - * 100 Meter dash M75 J.Dick 29.6 M70 Blake 15.8 M65 Walsh 18.9 M60 Larsen 12.9 Reistrotfer 16.3 Lewis 17.7 M55 Bolewski 13.1 M50 Dobrovolny 12.6 G.Tabelle 13.0 Grotevant 14.0 F40 Esposito 19.: M40 Costen 12.4 Hess 12.9 D.LaPelle 13.1 Love 13.6 M35 Blueford 11.4 Lutz 12.2 C.Johnson 12.2 M30 Zahn 11.4 Rewelinski 11.5 Dothard 11.9	M70 Taylor	20= M70 Taylor 31'10" M45 Klehm 51'0" Schmidt 44'0" G.LaBelle 39'3" 25= M75 Dick 12'3" M70 Taylor 51'0" M60 Brusca 42'9" M65 Kemp 37'11" M45 Klehm 37'3" Schmidt 35'11" G.LaBelle 32'2" M30 Smith 33'1" Crocker 24'5" 35= M75 Dick 8'8" M70 Taylor 20'6" M55 Kemp 28'6" M55 Klehm 32'7" Schmidt 27'5\frac{1}{2}" G.LaBelle 26'2" M40 Hess 24'6" M40 Hess 24'6" M40 Hess 24'6" M40 Hess 24'6" M40 Mess 24'6" Crocker 20'1" 56= M70 Taylor 8'6= M70 Taylor 8'6= M70 Klehm 21'9" Schmidt 15'0"	Pollack 29:1 M65-69 Cole 43:5 M70-74 Lightfoot 32:9 Taylor 51:9 M75-79 Dick 64:1 M85-89 Pitcher 34:1 400 meter run M30-34 Milquet 59:1 M35-39 Matthews 51:6 Gibson 54:9 Schooler 56:7 C. Colohnson 58:5 M40-44 Dyce 53:2 Lillis 57:5 M45-49 Johnson 51:2 Counn 56:5 Muccio 66:8 M50-51 Davidson 63:7 Maroux 64:1 M55-59 H. Brown 63:3 M65-69 Cole 1:43.3 M65-69 Cole 1:43.3 Taylor 1:58:9 800 meter run M10-34 Miltinger 2:03.6 Ceisthardt 2:04.8 F30-34 Rewelinski 2:49.9 M35-39 Feldhauser 2:06.8 M40-44 Porter 2:01.9	M70-74 Taylor 17:4" M85-89 Pitcher 14:4" M85-89 Pitcher 14:4" M85-89 Pitcher 14:4" M85-89 Pitcher 14:4" M85-89 Pitcher 16:4" M85-89 Pitcher M85-89 P
### ### ### ### ### ### ### ### ### ##	Championship, 2nd Meet Masters Grand Prix Series July 17 All American - * 100 Meter dash M75 J.Dick 29.6 M70 Blake 15.8 M65 Walsh 18.9 M60 Larsen 12.9 Reistrotfer 16.3 Lewis 17.7 M55 Bolevski 13.1 M50 Dobrovolny 12.6 G.IaBelle 13.0 Grotevant 14.0 F40 Esposito 19.1 M40 Costen 12.4 M50 D.LaPelle 13.1 Love 13.6 M35 Blueford 11.4 Lutz 12.2 C.Jonnson 12.2 M30 Zahn 11.4 Rewelinski 11.5	M70 Taylor 8'3" M65 Cole 10'4" M60 Larsen 10'4" M60 Larsen 16'1" M50 Richardson 16'1" Ackerman 15'10 16'0" Smith 13'1" M:5 L.Stopoulos 16'0" LaBelle 14'0" 14'0" Schultz 12'9" M6'8" Coston 15'4% 18'8" Coston 15'4% 16'11 Triple jump 16'11 16'11 Triple jump 10'6 M70 M75 Dyke 10'6 M70 Taylor 16'11 Triple jump 16'11 16'7 M65 Rajcevich 23'1 M50 Peterson 32'8 F. Brown 31'5 M5 F. Brown 31'5 M45 LaBelle 28'5 M40 Meisner 37'9 M5 Standle	20= M70 Taylor 31'10" M45 Klehm 51'0" Schmidt 44'0" G.LaBelle 39'3" 25= M75 Dick 22'3" M70 Taylor 51'0" M60 Brusca 42'9" M55 Kemp 37'11" Klehm 37'3" Schmidt 35'11" G.LaBelle 32'2" M30 Smith 33'1" Grocker 24'5" 35= M75 Dick 8'8" M70 Taylor 20'6" M55 Kemp 28'6" M55 Klehm 32'7" Schmidt 27'5\sqrt{g} G.LaBelle 26'2" M40 Hess 24'6" M50 Smith 24'7" Crocker 20'1" 56= M70 Taylor 8'6" M50 Klehm 21'9" Schmidt 15'0" G.LaBelle 13'6" M55 Klehm 21'9" Schmidt 15'0" G.LaBelle 13'6" M55 Klehm 21'9" Schmidt 15'0" G.LaBelle 13'6" M50 Crocker 13'8" M30 Crocker 13'8" M30 Crocker 13'8"	Pollack 29:1 M65-69 Cole 43:5 M70-74 Lightfoot 32:9 Taylor 51:9 M75-79 Dick 64:1 M85-89 Pitcher 34:1 400 meter run M30-34 Milquet 59:1 M35-39 Satthevs 51:6 Cibson 54:9 Scicoler 56:7 C.Johnson 58:5 M40-44 Dyce 53:2 Lillis 57:5 M5-49 Johnson 51:2 Cunn 56:5 Nuccio 66:8 M50-54 Davidson 63:3 M50-59 H. Brown 63:3 M50-59 H. Brown 63:3 M60-64 Sochor 64:9 Smilwood 78:1 M65-69 Cole 1:43.3 M70-74 Lightfoot 1:16.3 Taylor 1:58.9 800 meter run M10-34 Matzinger 2:03.6 Ceisthardt 2:04.8 F30-34 Revelinski 2:49.9 M35-39 Feidhauser 2:06.8	M70-74 Taylor 17.4 M85-89 Pitcher 14.4 M30-34 D.Smith 32.4 Hartman 29.6 F30-34 V.Johnson 28.3 M35-39 Burns 47.2 M40-44 Kirkpatrick 38.9 Hess 34.7 M55-49 Hill AR 55.2 Schmidt 35.11 F45-49 Hill AR 35.2 Schmidt 35.11 F45-49 Huff 32.3 M50-54 Haugo 44.7 Hendrix 39.6 Smith 33.9 Silck 33.4 F50-54 Lyga 25.3 M55-59 Pike 32.7 M60-64 Robinson 37.9 M10 M10 M10 M10 M10 M10 M55-69 C. Beaudry 41.1 Cole 22.7 F65-69 M. Swisher 4.8 M70-74 Taylor 29.3 Swisher 33.4 M75-79 Dick 78.8 Powell 25.6 Discus F30-34 V.Johnson 73.8 M35-39 Burns 126.4 Readman 115.8 M40-44 Harvey 127.11
M75 Jack Noc! 78-8 M60 Anita Zetts 44-11	Championship, 2nd Meet Masters Grand Prix Series July 17 All American - * 100 Meter dash M75 J.Dick 29.6 M70 Blake 15.8 M65 Walsh 18.9 M60 Larsen 12.9 Reistrotfer 16.3 Levis 17.7 M55 Bolevski 13.1 M50 Dobrovolny 12.6 G.TaBelle 13.0 Grotevant 14.0 F40 Esposito 19.: M40 Coston 12.4 Hess 12.9 D.LaPelle 13.1 Love 13.6 M35 Blueford 11.4 Lutz 12.2 C.Johnson 12.2 M30 Zahn 11.4 Revelinski 11.5 Dothard 11.9 Best 13.8	M70 Taylor 8'3" M65 Cole 10'4" M60 Larsen 10'4" M60 Larsen 16'1" Ackerman 15'10 M55 Richardson 16'1" Ackerman 15'10 M50 Peterson 16'0" Smith 13'1" M:5 L.Stopoulos 16'0" LaBelle 14'0" Schultz 12'9" M40 Reiter 18'8" Coston 15'4% Dothard 20'4% Ligman 16'11 Triple jump M75 Dyke 10'6 M70 Taylor 16'7 M65 Rajcevich 23'1 M50 Peterson 32'8 F.Brown 31'5 Smith 29'0 M45 LaBelle 28'5 M50 Peterson 32'8 F.Brown 31'5 Smith 29'0 M45 LaBelle 28'5 M50 Peterson 32'8 F.Brown 31'5 M50 Peterson 32'8 M70 Rajcavich 28'8" M70 Ragland 4'1" Taylor 3'0" M65 Rajcevich 4'0" Cole 3'6"	20= M70 Taylor 31'10" M45 Klehm 51'0" Schmidt 44'0" G.LaBelle 39'3" 258 M75 Dick 12'3" M70 Taylor 51'0" M60 Brusca 42'0" M55 Kemp 37'11" G.LaBelle 32'2" M30 Smith 33'1" Grocker 24'5" 35=	Pollack 29:1 M65-69 Cole 43:5 M70-74 Lightfoot 32:9 Taylor 51:9 M75-79 Dick 64:1 M85-89 Pitcher 34:1 400 meter run M30-34 Milquet 59:1 M35-39 Matthews 51:6 Gibson 54:9 Schooler 56:7 C.Johnson 58:5 M40-44 Dyce 53:2 Lillis 57:5 M55-49 Johnson 51:2 Gunn 56:5 Nuccio 56:8 M50-54 Davidson 63:3 M50-54 Haroux 64:1 M55-59 H.Brown 63:3 M50-64 Sochor 64:9 Smith 64:9 Smit	M70-74 Taylor 17:4 M85-89 Pitcher 14:4 M85-89 Pitcher 12:6 F30-34 V.Johnson 23:9 M55-99 Burns 47:2 M55-99 Pike 32:7 M55-99 Pike 32:7 M55-99 Pike 32:7 M60-64 Robinson 17:9 M11ace 37:1 M15-69 C. Peaudry 41:1 Cole 22:7 F65-69 H, Swisher 14:8 M75-79 Dick 23:4 Discus F30-34 V.Johnson 73:8 M35-39 Burns 128:4 Readman 115:8
### ### ### ### ### ### ### ### ### ##	Championship, 2nd Meet Masters Grand Prix Series July 17 All American - * 100 Meter dash MT5 J.Dick 29.6 M70 Blake 15.8 M65 Walsh 18.9 M60 Larsen 12.9 Reistrotfer 16.3 Lewis 17.7 M55 Bolevski 13.1 M50 Dobrovolny 12.6 G.IaBelle 13.0 Grotevant 14.0 F40 Esposito 19.1 M40 Coston 12.4 Mess 12.9 D.LaPelle 13.1 Love 13.6 M35 Blueford 11.4 Lutz 12.2 C.Johnson 12.2 C.Johnson 12.2 M30 Zahn 11.4 Rewelinski 11.5 Dothard 11.9 Best 13.8 200 Meter dash M75 J.Dick 61.0 M70 Ragland 36.9	M70 Taylor 8'3" M65 Cole 10'4" M60 Larsen 10'4" M60 Larsen 16'1" M55 Richardson 16'1" Ackerman 15'10 16'0" Smith 13'1" M50 Peterson 16'0" LaBelle 14'0" Schultz 12'9" M40 Reiter 18'8" Coston 15'4% Ligman 16'11 Triple jump 16'11 Triple jump 10'6 M70 Taylor 16'11 Cole 23'1 M55 Ackerman 32'½ M50 Peterson 32'½ M60 Peterson 32'½ M60 Peterson 32'½ M40 Meisner 37'9 M35 Standley 33'5 M40 Meisner 37'9 M35 Standley 33'6	20= M70 Taylor 31'10" M45 Klehm 51'0" Schmidt 44'0" G.LaBelle 39'3" 25# M75 Dick 22'3" M70 Taylor 51'0" M60 Brusca 42'0" M55 Kemp 37'11" G.LaBelle 32'2" M30 Smith 33'1" Grocker 24'5" 35# M75 Dick 8'8" M70 Taylor 20'6" M55 Kemp 32'1" G.LaBelle 32'2" M55 Kemp 28'6" M55 Kemp 28'6" M50 Klehm 32'7" Schmidt 27'5" G.LaBelle 26'2" M40 Hess 24'6" M50 Smith 24'7" Crocker 20'1" 56# M70 Taylor 8'6" M50 Klehm 21'9" Schmidt 15'0" G.LaBelle 13'6" M50 Crocker 13'8" Ligman 13'7" 98=	Pollack 29:1 M65-69 Cole 43:5 M70-74 Lightfoot 32:9 Taylor 51:9 M75-79 Dick 64:1 M85-89 Pitcher 34:1 400 meter run M30-34 Milquet 59:1 M35-39 Matthews 51:6 Gibson 54:9 Schooler 56:7 C.Johnson 58:5 M40-44 Dyce 53:2 Lillis 57:5 M45-49 Johnson 58:2 Cunn 56:5 Muccio 66:8 M50-51 Davidson 63:7 Maroux 64:1 M55-59 H. Brown 63:3 M65-69 Cole 1:43.3 M70-74 Lightfoot 1:16.3 M70-74 Lightfoot 1:16.3 M70-74 Lightfoot 1:16.3 Taylor 1:58:9 800 meter run M10-34 Matzinger 2:03.6 Ceisthardt 2:04.8 F30-34 Rewelinski 2:49.9 M35-39 Feldhauser 2:06.8 M40-44 Porter 2:01.9 Rice 2:02.5 Jenkins 2:03.9 Fenning 2:04.4 Carr 2:06.9 Mathes 2:07.2	M70-74 Taylor 17:4" M85-89 Pitcher 14:4" M85-89 M85-89 M85-89 M85-89 M85-89 Pike M85-89 M85-89 Pike M8
### ### ### ### ### ### ### ### ### ##	Championship, 2nd Meet Masters Grand Prix Series July 17 All American - * 100 Meter dash M75 J.Dick 29.6 M70 Blake 15.8 M65 Walsh 18.9 M60 Larsen 12.9 Reistrotfer 16.3 Levis 17.7 M55 Bolevski 13.1 M50 Dobrovolny 12.6 Haroux 15.2 M45 L.Stopoulos 12.6 G.Tabelle 13.0 Grotevant 14.0 F40 Esposito 19.: M40 Costen 12.4 Hess 12.9 D.Lalelle 13.1 Love 13.6 M35 Blueford 11.4 Lutz 12.2 C.Johnson 12.2 C.Johnson 12.2 M30 Zahn 11.4 Rewelinski 11.5 Dothard 11.9 Best 13.8 200 Meter dash M75 J.Dick 61.0	M70 Taylor 8'3" M65 Cole 10'4" M60 Larsen 10'4" M60 Larsen 16'1" Ackerman 15'10 M55 Richardson 16'1" Ackerman 15'10 M50 Peterson 16'0" Smith 13'1" M:5 L.Stopoulos 16'0" Schultz 12'9" M40 Reiter 18'8" Coston 15'44 Ligman 16'11 Triple jump M75 Dyke 10'6 M70 Taylor 16'7 M55 Rajcevich 23'1 Cole 23'1 M55 Ackerman 32'4 M50 Peterson 32'8 M50 Rajdand 31'5 M61 Meisner 37'9 M65 Rajdand 4'1" Taylor 30'0" M65 Rajcevich 4'0" Cole 3'6" M60 Larsen 4'2" M55 Richardson 5'4' Ackerman 4'6"	20= M70 Taylor 31'10" M45 Klehm 51'0" Schmidt 44'0" G.LaBelle 39'3" 25\frac{1}{2} M75 Dick 22'3" M70 Taylor 51'0" M60 Brusca 42'9" M65 Kemp 37'11" M45 Klehm 37'3" Schmidt 35'11" G.LaBelle 32'2" M30 Smith 33'1" Crocker 24'5" 35\frac{1}{2} M75 Dick 8'8" M70 Taylor 20'0" M55 Kemp 28'6" M55 Klehm 32'7" Schmidt 27'5\frac{1}{2} G.LaBelle 26'2" M40 Hess 24'6" M50 Smith 24'7" Crocker 20'1" 56\frac{2}{2} M70 Taylor 8'6" M30 Smith 24'7" Crocker 20'1" 56\frac{2}{2} M70 Klehm 21'9" Schmidt 15'0" G.LaBelle 13'6" M50 Crocker 13'8" Ligman 13'7" 98\frac{2}{2} M75 Dick 1'8" 1'8" M75 Dick 1'8"	Pollack 29:1 M65-69 Cole 43:5 M70-74 Lightfoot 32:9 Taylor 51:9 M75-79 Dick 64:1 M85-89 Pitcher 34:1 400 meter run M30-34 Milquet 59:1 M35-39 Satthevs 51:6 Cibson 54:9 Scicoler 56:7 C.Johnson 58:5 M40-44 Dyce 53:2 Lillis 57:5 M5-49 Johnson 51:2 Cunn 56:5 Nuccio 66:8 M50-54 Brown 63:3 M50-59 H. Brown 63:3 M50-59 H. Brown 63:3 M50-64 Sochor 64:9 Smilwod 78:1 M65-69 Cole 1:43.3 M70-74 Lightfoot 1:16.3 Taylor 1:58:9 800 meter run M10-34 Matzinger 2:03.6 Ceisthardt 2:04.8 F30-34 Rewelinski 2:49.9 M35-39 Feidhauser 2:06.8 M40-44 Porter 2:01.9 Rice 2:02.5 Jenkins 2:03.9 Fenning 2:04.4 Carr 2:06.9 Mathes 2:07.2 Lillis 2:15.9 F40-44 Fenning 2:40.2	N70-74 Taylor 17.4 M85-89 Pitcher 14.4 M85-89 Hartman 29.6 M95-99 Burns 47.2 M85-49 Hill AR 55.2 Schmidt 35.11 F45-49 Hill AR 35.2 Schmidt 35.11 F45-49 Huff 32.3 M80-54 Haugo 44.7 Hendrix 39.6 Snith 33.9 Snith 33.9 Snith 33.9 M85-59 Pike 32.7 M85-59 Pike 32.7 M85-69 C. Reaudry 34.8 M1ceimaki 37.1 M1lace 37.1 M1shall 37.1 M1shall 37.1 M81-69 C. Reaudry 41.1 Cole 22.7 F85-69 H, Svisher 14.8 M75-79 Dick 29.3 Swisher 29.3 Swisher 29.3 Swisher 29.3 Swisher 29.3 M85-39 Burns 126.4 Readman 115.8 M40-44 Harvey 127.11 Kirkpatrick 124.10 F40-44 Platis 66.10 M45-49 Mooney 11.7 Klehm 106.4 Schmidt 105.4
### ### ### ### ### ### ### ### ### ##	Championship, 2nd Meet Masters Grand Prix Series July 17 All American - * 100 Meter dash M75 J.Dick 29.6 M70 Blake 15.8 M65 Walsh 18.9 M60 Larsen 12.9 Reistrotfer 16.3 Lewis 17.7 M55 Bolevski 13.1 M50 Dobrovolny 12.6 G.IaBelle 13.0 Grotevant 14.0 F40 Esposito 19.1 M40 Coston 12.4 Mess 12.9 D.LaPelle 13.1 Love 13.6 M35 Blueford 11.4 Lutz 12.2 C.Johnson 12.2 C.Johnson 12.2 M30 Zahn 11.4 Rewelinski 11.5 Dothard 11.9 Best 13.8 200 Meter dash M75 J.Dick 61.0 M70 Ragland 36.9 Taylor 48.0 M65 Rajcevich 34.3 Cole 47.9	M70 Taylor 8'3" M65 Cole 10'4" M60 Larsen 10'4" M50 Richardson 16'1" Ackerman 15'10 M50 Peterson 16'0" Smith 13'1" M:5 L.Stopoulos 16'0" LaBelle 14'0" Schultz 12'9" M40 Reiter 18'8" Coston 15'4% Dothard 20'4% Ligman 16'11 Triple jump M75 Dyke 10'6 M70 Taylor 16'7 M65 Rajcevich 23'1 Cole 23'1 M50 Peterson 32'8 F.Brown 31'5 Smith 29'0 M45 LaBelle 28'5 M50 Peterson 32'8 F.Brown 31'5 M70 Peterson 32'8 F.Brown 31'5 F.Bro	20= M70 Taylor 31'10" M45 Klehm 51'0" Schmidt 44'0" G.LaBelle 39'3" 25# M75 Dick 22'3" M70 Taylor 51'0" M55 Kemp 37'11" M45 Klehm 37'3" Schmidt 35'11" G.LaBelle 32'2" M30 Smith 33'1" Grocker 24'5" 35# M75 Dick 8'8" M75 Klehm 32'7" Klehm 32'7" G.LaBelle 26'2" M40 Hess 24'6" M50 Smith 27'5" G.LaBelle 26'2" M40 Hess 24'6" M50 Smith 24'7" Crocker 20'1" 56# M70 Taylor 8'6" M45 Klehm 21'9" Schmidt 15'0" G.LaBelle 13'6" M55 Klehm 21'9" Schmidt 15'0" G.LaBelle 13'6" M55 Klehm 13'6" M55 Klehm 13'7" M55 Dick 1'8" M70 Taylor 3'10" M55 Kemp 9'3"	Pollack 29:1 M65-69 Cole 43:5 M70-74 Lightfoot 32:9 Taylor 51:9 M75-79 Dick 64:1 M85-89 Pitcher 34:1 M85-89 Pitcher 34:1 M85-89 Pitcher 34:1 M85-89 Pitcher 34:1 M85-39 Matthews 51:6 Cibson 54:9 Schooler 56:7 C. Johnson 58:5 M90-84 Dyce 53:2 Lillis 57:5 M15-49 Johnson 51:2 Coun 56:5 Muccio 56:8 M90-84 M85-59 Haroux 64:1 M85-59 Haroux 64:1 M85-69 Cole M85-69 Cole M90-84 M90-84 M90-84 M90-84 M90-84 M90-94	M70-74 Taylor 17:4 M85-89 Pitcher 14:4 F30-34 V.Johnson 28:3 M55-39 Burns 38:9 M85-49 Huff 32:3 M85-59 Pike 32:7 M85-59 Pike 32:7 M85-69 C. Peaudry 31:9 M81-64 Robinson 37:9 M81-65 M81-65 M81-65 M81-65 M81-65 M81-65 M81-65 M81-65 M81-65 M81-79 Dick 23:4 M85-79 Dick 23:4 M85-79 Dick 23:4 M85-89 Pike 32:7 M85-89 Pike 32:7 M85-69 C. Peaudry 34:8 M85-6
### ### ### ### ### ### ### ### ### ##	Championship, 2nd Meet Masters Grand Prix Series July 17 All American - * 100 Heter dash M75 J.Dick 29.6 M70 Blake 15.8 M65 Walsh 18.9 M60 Larsen 12.9 Reistrotfer 16.3 Levis 17.7 M55 Bolevski 13.1 M50 Dobrovolny 12.6 Haroux 15.2 M45 L.Stopoulos 12.6 G.Tabelle 13.0 Grotevant 14.0 F40 Esposito 19.: M40 Coston 12.4 Hess 12.9 D.Lafelle 13.1 Love 13.6 M35 Blueford 11.4 Lutz 12.2 C.Johnson 12.2 C.Johnson 12.2 M30 Zahn 11.4 Rewelinski 11.5 Dothard 11.9 Best 13.8 200 Meter dash M75 J.Dick 61.0 M70 Ragland 36.9 Taylor 48.0 M65 Rajcevich 34.3 Cole 47.9 M60 Larsen 27.9 Maish 31.4	M70 Taylor 8'3" M65 Cole 10'4" M60 Larsen 10'4" M60 Larsen 16'1" Ackerman 15'10 M55 Richardson 16'1" Ackerman 15'10 M50 Peterson 16'0" Smith 13'1" M:5 L.Stopoulos 16'0" Schultz 12'9" M40 Reiter 18'8" Coston 15'44 Ligman 16'11 Triple jump M75 Dyke 10'6 M70 Taylor 16'7 M55 Ackerman 32'4 M50 Peterson 32'8 M50 Peterson 32'8 F.Brown 31'5 Smith 29'0 M45 LaBelle 28'5 F.Brown 31'5 Smith 29'0 M45 Labelle 33'5 M40 Meisner 37'9 M35 Standley 33'5 M40 Meisner 37'9 M35 Standley 33'5 M40 Meisner 37'9 M35 Standley 33'5 M60 Ragland 4'1" Taylor 3'0" M65 Rajcevich 4'0" Cole 3'6" M60 Larsen 4'2" M55 Richardson 5'4' Ackerman 4'6" M50 Smith 5'0" Davidson Peterson	20= M70 Taylor 31'10" M45 Klehm 51'0" Schmidt 44'0" G.LaBelle 39'3" 252" M75 Dick 12'3" M70 Taylor 51'0" M60 Brusca 42'0" M55 Kemp 37'11" M45 Klehm 37'13" Schmidt 35'11 G.LaBelle 32'2" M30 Smith 33'1" Crocker 24'5" 352" M75 Dick 8'8" M70 Taylor 20'6" M55 Kemp 28'6" M70 Klehm 32'7" Schmidt G.LaBelle 26'2" M40 Hess 24'6" M50 Smith 24'7" Crocker 20'1" 562 M40 Hess 24'6" M40 Klehm 24'7" Crocker 20'1" 562 M70 Taylor 8'6" M45 Klehm 21'9" Schmidt 15'0" G.LaBelle 13'6" M55 Crocker 13'8" Ligman 13'7" 982 M75 Dick 1'8" M75 Dick M75 Dick M75 Dick M75 Dick M75 Dick M75	Pollack 29:1 M65-69 Cole 43:5 M70-74 Lightfoot 32:9 Taylor 51:9 M75-79 Dick 64:1 M85-89 Pitcher 34:1 M85-89 Pitcher 34:1 M85-89 Pitcher 34:1 M85-89 Pitcher 34:1 M85-89 M85-89 Pitcher 34:1 M85-89	NTO-74 Taylor 17.4
### ### ### ### ### ### ### ### ### ##	Championship, 2nd Meet Masters Grand Prix Series July 17 All American - * 100 Meter dash MT5 J.Dick 29.6 M70 Blake 15.8 M65 Walsh 18.9 M60 Larsen 12.9 Reistrotfer 16.3 Lewis 17.7 M55 Bolevski 13.1 M50 Dobrovolny 12.6 G.IaBelle 13.0 Grotevant 14.0 F40 Esposito 19.1 M40 Coston 12.4 Hess 12.9 D.LaPelle 13.1 Love 13.6 M35 Blueford 11.4 Lutz 12.2 C.Johnson 12.2 C.Johnson 12.2 M30 Zahn 11.4 Rewelinski 11.5 Dothard 11.9 Best 13.8 200 Meter dash M75 J.Dick 61.0 M70 Ragland 36.9 Taylor 48.0 M65 Rajcevich 34.3 Coie 47.9 M60 Larsen 27.9 M60 Larsen 27.9 M61 Davidson 27.1	M70 Taylor 8'3" M65 Cole 10'4" M60 Larsen 10'4" M60 Larsen 16'1" Ackerman 15'10 M55 Richardson 16'1" M50 Peterson 16'0" Smith 13'1" M51 L.Stopoulos 16'0" LaBelle 14'0" Schultz 12'9" M60 Reiter 18'8" Coston 15'4% M30 Dothard 20'4% Ligman 16'11 Triple jump M75 Dyke 10'6 M70 Taylor 16'7 M55 Rajcevich 23'1 M50 Peterson 32'8 F.Brown 31'5 Smith 29'0 M55 Ackerman 32'% M50 Peterson 32'8 F.Brown 31'5 Smith 29'0 M55 Standley 33'5 M30 D.Smith 31'6 High jump M75 Duck 2'8" M70 Ragland 4'1" Taylor 3'0" M65 Rajcevich 4'0" Cole 3'6" M60 Larsen 4'2" M50 Smith 5'0" Davidson 4'8" Peterson Kemp tie 4'4"	20= M70 Taylor 31'10" M45 Klehm 51'0" Schmidt 44'0" G.LaBelle 39'3" 258 M75 Dick 12'3" M70 Taylor 51'0" M65 Klehm 37'11" M45 Klehm 37'13" Schmidt 35'11" G.LaBelle 32'2" M30 Smith 33'1" Grocker 24'5" 35=	Pollack 29:1 M65-69 Cole 43:5 M70-74 Lightfoot 32:9 Taylor 51:9 M75-79 Dick 64:1 M85-89 Pitcher 34:1 400 meter run M30-34 Milquet 59:1 M35-39 Matthews 51:6 Gibson 54:9 Schooler 56:7 C.Johnson 58:5 M40-44 Dyce 53:2 Lillis 57:5 M5-49 Johnson 51:2 Cunn 56:5 Nuccio 66:8 M50-54 Davidson 63:3 M50-59 H. Brown 63:3 M50-59 H. Brown 63:3 M50-64 Sochor 64:9 Saaliwood 78:1 M65-69 Cole 1:43.3 M70-74 Lightfoot 1:16.3 Taylor 1:58:9 800 meter run M10-34 Matzinger 2:03.6 Cesthardt 2:04.8 F30-34 Rewelinski 2:49.9 M35-39 Feldhauser 2:06.8 M40-44 Porter 2:01.9 Rice 2:02.5 Jenkins 2:03.9 Fenning 2:04.4 Carr 2:06.9 M45-49 Romack 2:13.7 Sullivan 2:14.4 Mircio 2:33.6 M50-54 Ruber 2:14.21	N70-74
### ### ### ### ### ### ### ### ### ##	Championship, 2nd Meet Masters Grand Prix Series July 17 All American - * 100 Heter dash M75 J.Dick 29.6 M70 Blake 15.8 M65 Walsh 18.9 M60 Larsen 12.9 Reistrotfer 16.3 Levis 17.7 M55 Bolevski 13.1 M50 Dobrovolny 12.6 Haroux 15.2 M45 L.Stopoulos 12.6 G.TaBelle 13.0 Grotevant 14.0 F40 Esposito 19. M40 Coston 12.4 Hess 12.9 D.LaFelle 13.1 Love 13.6 M35 Blueford 11.4 Lutz 12.2 C.Johnson 12.2 C.Johnson 12.2 M30 Zahn 11.4 Rewelinski 11.5 Dothard 11.9 Best 13.8 200 Meter dash M75 J.Dick 61.0 M70 Ragland 36.9 Taylor 48.0 M65 Rajcevich 34.3 Cole 47.9 M60 Larsen 27.9 Maish 31.4 M50 Davidson 27.1 Feterson 27.3 Haroux 30.5	M70 Taylor 8'3" M65 Cole 10'4" M60 Larsen 10'4" M60 Larsen 16'1" Ackerman 15'10 M50 Peterson 16'0" Smith 13'1" M:5 L.Stopoulos 16'0" LaBelle 14'0" 12'9" M40 Reiter 18'8" Coston 15'43 16'11 Triple jump 16'11 16'11 Triple jump 10'6 10'6 M70 Taylor 16'11 Triple jump 10'6 10'6 M70 Taylor 16'11 Cole 23'1 10'6 M55 Ackerman 32'2 M50 Ackerman 32'3 F. Brown 31'5 M45 LaBelle 28'5 M40 Meisner 37'9 M55 Standley 33'5 M40 Meisner 37'9	20= M70 Taylor 31'10" M45 Klehm 51'0" Schmidt 44'0" G.LaBelle 39'3" 252" M75 Dick 12'3" M70 Taylor 51'0" M60 Brusca 42'0" M65 Kemp 37'11" M45 Klehm 37'13" Schmidt 35'11" G.LaBelle 32'2" M30 Smith 33'1" Crocker 24'5" 352" M75 Dick 8'8" M70 Taylor 20'6" M55 Kemp 28'6" M45 Klehm 32'7" Schmidt 27'54" G.LaBelle 26'2" M40 Hess 24'6" M50 Smith 24'7" Crocker 20'1" 562 M70 Taylor 8'6" M50 Smith 24'7" Crocker 20'1" 562 M70 Taylor 8'6" M50 Crocker 13'8" Ligman 13'7" 982 M75 Dick 1'8" M75 Klehm 9'3" M45 Klehm 9'7" Schmidt 8'2" 8'2" 8'2" M75 M55 M56 M70 M	Pollack 29:1 M65-69 Cole 43:5 M70-74 Lightfoot 32:9 Taylor 51:9 M75-79 Dick 64:1 M85-89 Pitcher 34:1 M85-89 Pitcher 56:7 Colohason 58:5 M85-84 Document 56:7 Colohason 58:5 M85-49 Johnson 51:2 Counn 56:5 M85-49 Johnson 51:2 Counn 56:5 M85-59 M85-59 M85-69 Cole M85-69 Cole M85-69 Cole M85-69 Cole M85-69 Cole M85-69 Cole M85-69 M85-69 Cole M85-69 M85-69 Cole M85-69 M85-6	M70-74 Taylor 17:4 M85-89 Pitcher 14:4 F30-34 V.Johnson 28:3 M55-99 Burns 47:2 M55-59 Pike 32:7 M60-64 Robinson 31:4 F50-52 Lyga 32:4 M55-59 Pike 32:7 M60-64 Robinson 37:9 M60-69 C. Peaudry 41:1 Cole 22:7 F65-69 H, Swisher 14:8 M70-74 Taylor 23:4 Readman 15:6 M75-79 Dick 23:4 Readman 15:6 M60-44 Harvey 12:1 Kirkpatrick 124:10
### ### ### ### ### ### ### ### ### ##	Championship, 2nd Meet Masters Grand Prix Series July 17 All American - * 100 Meter dash M75 J.Dick 29.6 M70 Blake 15.8 M65 Walsh 18.9 M60 Larsen 12.9 Reistrotfer 16.3 Lewis 17.7 M55 Bolevski 13.1 M50 Dobrovolny 12.6 G.TaBelle 13.0 Grotevant 14.0 F40 Esposito 19.: M40 Coston 12.4 Hess 12.9 D.LaPelle 13.1 Love 13.6 M35 Blueford 11.4 Lutz 12.2 C.Johnson 12.2 M30 Zahn 11.4 Rewelinski 11.5 Dothard 11.9 Best 13.8 200 Meter dash M75 J.Dick 61.0 M70 Ragland 36.9 Taylor 48.0 M65 Rajcevich 34.3 Cole 47.9 M60 Larsen 27.9 M60 Larsen 27.9 M60 Larsen 27.9 M60 Davidson 27.1 Feters:: 27.2 Haroux 30.5 M45 L.Stopoulos 26.6	M70 Taylor 8'3" M65 Cole 10'4" M60 Larsen 10'4" M60 Larsen 16'1" Ackerman 15'10 M55 Richardson 16'1" Ackerman 15'10 M50 Peterson 16'0" Smith 13'1" M:5 L.Stopoulos 16'0" Schultz 12'9" M60 Reiter 18'8" Coston 15'44 Ligman 16'11 Triple jump M75 Dyke 10'6 M70 Taylor 16'7 M55 Rajcevich 23'1 M50 Peterson 32'8 F.Brown 31'5 Smith 29'0 M55 Ackerman 32'4 M50 Peterson 32'8 F.Brown 31'5 Smith 29'0 M65 Rajlor 33'5 M30 D.Smith 31'6 Hich jump M75 Dick 2'8" M70 Ragland 4'1" Taylor 30'0" M65 Rajcevich 4'0" Cole 3'6" M60 Larsen 4'2" M55 Smith 5'0" M65 Rajcevich 4'0" Cole 3'6" M60 Larsen 4'2" M55 Smith 5'0" M65 Rajcevich 4'0" Cole 3'6" M60 Larsen 4'2" M55 Smith 5'0" Davidson 4'8" Peterson Kemp tie 4'4' Meisner 5'8 Reiter 5'2'	20= M70 Taylor 31'10" M45 Klehm 51'0" Schmidt 44'0" G.LaBelle 39'3" 252 M75 Dick 12'3" M70 Taylor 51'0" M60 Brusca 42'0" M55 Kemp 37'11" M45 Klehm 35'11 G.LaBelle 32'2" M30 Smith 33'1" Grocker 24'5" 352 M75 Dick 8'8" M70 Taylor 20'6" M55 Kemp 28'6" M70 Taylor 20'6" M55 Kemp 28'6" M55 Klehm 32'7" Schmidt 27'54" G.LaBelle 26'2" M40 Hess 24'6" M70 Smith 24'7" Crocker 20'1" 562 M70 Taylor 8'6" M55 Klehm 21'9" G.LaBelle 13'6" Klehm 21'9" G.LaBelle 13'6" M55 Klehm 13'7" M55 Kemp 9'3" M55 Klehm 13'7" M55 Kemp 9'3" M55 Klehm 9'7" Schmidt 8'2" G.LaBelle 7'7" Schmidt 8'2" G.LaBelle 7'7" Klehm 9'7" Schmidt 8'2" G.LaBelle 7'7" Klehm 9'7" Schmidt 8'2" G.LaBelle 7'7" M30 Lignan 9'4" Crocker 7'1" M50 M	Pollack 29:1 M65-69 Cole 43:5 M70-74 Lightfoot 32:9 Taylor 51:9 M75-79 Dick 64:1 M85-89 Pitcher 34:1 M85-89 Pitcher 34:1 M85-89 Pitcher 34:1 M85-89 Pitcher 34:1 M85-89 M85-89 Pitcher 34:1 M85-89 M85-89 Pitcher 56:7 Colohrson 56:5 M85-89 Schooler 56:7 Colohrson 58:5 M85-49 Johnson 51:2 Coun 56:5 M85-49 Johnson 51:2 Coun 56:5 M85-49 Johnson 51:2 Coun M85-59 M85-69 Cole M85-69 M85	N70-74
### ### ### ### ### ### ### ### ### ##	Championship, 2nd Meet Masters Grand Prix Series July 17 All American - * 100 Meter dash M75 J.Dick 29.6 M70 Blake 15.8 M65 Walsh 18.9 M60 Larsen 12.9 Reistrotfer 16.3 Levis 17.7 M55 Bolevski 13.1 M50 Dobrovolny 12.6 Haroux 15.2 M45 L.Stopoulos 12.6 G.Tabelle 13.0 Grotevant 14.0 F40 Esposito 19.: M40 Costen 12.4 Hess 12.9 D.LaTelle 13.1 Love 13.6 M35 Blueford 11.4 Lutz 12.2 C.Johnson 12.2 C.Johnson 12.2 M30 Zahn 11.4 Rewelinski 11.5 Dothard 11.9 Best 13.8 200 Meter dash M75 J.Dick 61.0 M70 Ragland 36.9 Taylor 48.0 M65 Rajcevich 34.3 Cole 47.9 M60 Larsen 27.9 M61 Larsen 27.9 M61 Larsen 27.9 M62 H40 Nice 24.9 M64 Rice 24.9	M70 Taylor 8'3' M65 Cole 10'4' M60 Larsen 10'4' M60 Larsen 16'1' M55 Richardson 16'1' Ackerman 15'10 16'0' Smith 13'1' M:5 L.Stopoulos 16'0' LaBelle 14'0' 12'9'' M40 Reiter 18'8'' Coston 15'4' 18'8'' Coston 15'4' 16'11 Triple jump 16'11 16'11 Triple jump 10'6 10'6 M70 Taylor 16'11 Cole 23'1 10'6 M70 Taylor 16'11 M50 Peterson 32'3 F.Brown 31'5 M50 Peterson 32'3 M45 LaBelle 28'5 M40 Meisner 37'9 M35 Standley 33'5 M50 Rajland <td> 20= M70 Taylor 31'10" M45 Klehm 51'0" Schmidt 44'0" G.LaBelle 39'3" 252" M75 Dick 12'3" M70 Taylor 51'0" M60 Brusca 42'0" M55 Kemp 37'11" G.LaBelle 35'11 G.LaBelle 32'2" M30 Smith 33'1" Grocker 24'5" 352" M75 Dick 8'8" M70 Taylor 20'6" M55 Kemp 28'6" M70 Taylor 20'6" M55 Kemp 28'6" M70 Taylor 20'6" M55 Kemp 28'6" M70 Smith 21'9" Schmidt 27'54" G.LaBelle 26'2" M40 Hess 24'6" M70 Smith 24'7" Crocker 20'1" 562 M70 Taylor 8'6" M70 Klehm 21'9" G.LaBelle 13'6" M75 Klehm 13'7" M75 Klehm 13'7" M75 Klehm 13'7" M75 Klehm 13'7" M75 Klehm 9'3" M75 Klehm 9'4" Crocker 7'1" M70 Taylor 7'1" Tayl</td> <td> Pollack 29:1 M65-69 Cole 43:5 M70-74 Lightfoot 32:9 Taylor 51:9 M75-79 Dick 64:1 M85-89 Pitcher 34:1 M85-89 Pitcher 56:7 Colohnson 58:5 M85-89 M85-89 </td> <td> NTO-74</td>	20= M70 Taylor 31'10" M45 Klehm 51'0" Schmidt 44'0" G.LaBelle 39'3" 252" M75 Dick 12'3" M70 Taylor 51'0" M60 Brusca 42'0" M55 Kemp 37'11" G.LaBelle 35'11 G.LaBelle 32'2" M30 Smith 33'1" Grocker 24'5" 352" M75 Dick 8'8" M70 Taylor 20'6" M55 Kemp 28'6" M70 Taylor 20'6" M55 Kemp 28'6" M70 Taylor 20'6" M55 Kemp 28'6" M70 Smith 21'9" Schmidt 27'54" G.LaBelle 26'2" M40 Hess 24'6" M70 Smith 24'7" Crocker 20'1" 562 M70 Taylor 8'6" M70 Klehm 21'9" G.LaBelle 13'6" M75 Klehm 13'7" M75 Klehm 13'7" M75 Klehm 13'7" M75 Klehm 13'7" M75 Klehm 9'3" M75 Klehm 9'4" Crocker 7'1" M70 Taylor 7'1" Tayl	Pollack 29:1 M65-69 Cole 43:5 M70-74 Lightfoot 32:9 Taylor 51:9 M75-79 Dick 64:1 M85-89 Pitcher 34:1 M85-89 Pitcher 56:7 Colohnson 58:5 M85-89	NTO-74
### ### ### ### ### ### ### ### ### ##	Championship, 2nd Meet Masters Grand Prix Series July 17 All American - * 100 Meter dash MT5 J.Dick 29.6 M70 Blake 15.8 M65 Walsh 18.9 M60 Larsen 12.9 Reistrotfer 16.3 Lewis 17.7 M55 Bolevski 13.1 M50 Dobrovolny 12.6 G.TaBelle 13.0 Grotevant 14.0 F40 Esposito 19.: M40 Coston 12.4 Hess 12.9 D.Labelle 13.1 Love 13.6 M35 Blueford 11.4 Lutz 12.2 C.Johnson 12.2 C.Johnson 12.2 M30 Zahn 11.4 Rewelinski 11.5 Dothard 11.9 Best 13.8 200 Meter dash M75 J.Dick 61.0 M70 Ragland 36.9 Taylor 48.0 M65 Rajcevich 34.3 Cole 47.9 M60 Larsen 27.9 M60 Larsen 27.9 M61 Larsen 27.9 M62 Maish 31.4 M50 Davidson 27.1 Feters:: 27.3 Haroux 30.5 M45 L.Stopoulos 26.6 Grotevant 31.4 M40 Rice 24.9 Reiter 25.4	M70 Taylor 8'3" M65 Cole 10'4" M60 Larsen 10'4" M60 Larsen 16'5" Orr 9'10" M55 Richardson 16'1" Ackerman 15'10 M50 Peterson 16'0" Smith 13'1" Lisbelle 14'0" Schultz 12'9" M40 Reiter 18'8" Coston 15'4% Ligman 16'11 Triple jump 10'6 M70 Taylor 16'7 M55 Ackerman 32'5 M50 Peterson 32'8 M50 Peterson 32'8 M40 Peterson 32'8 M40 Peterson 32'8 M40 Meisner 37'9 M55 Ackerman 31'6 M60 Meisner 37'9 M50 Mitch 31'6 M60 </td <td> 20= M70 Taylor 31'10" M45 Klehm 51'0" Schmidt 44'0" G.LaBelle 39'3" 252" M75 Dick 12'3" M70 Taylor 51'0" M60 Brusca 42'0" M65 Kemp 37'11" G.LaBelle 35'11 G.LaBelle 32'2" M30 Smith 33'1" Grocker 24'5" 352" M75 Dick 8'8" M70 Taylor 20'6" M55 Kemp 28'6" M75 Klehm 32'7" Schmidt G.LaBelle 26'2" M45 Klehm 32'7" Schmidt 24'7" Crocker 20'1" M45 Klehm 21'9" Crocker 20'1" M55 Kemp M55 Klehm 31'6" Klehm 21'9" G.LaBelle 13'6" Klehm 13'7" M75 Klehm 9'3" M75 Klehm 9'3" M75 Klehm 9'3" M75 Klehm 9'3" M75 Klehm 9'7" Schmidt 8'2" G.LaBelle 7'7" Schmidt 8'2" G.LaBelle 7'7" Schmidt 8'2" G.LaBelle 7'7" M75 Klehm 9'7" M75 Klehm 9'7" Schmidt 8'2" G.LaBelle 7'7" M75 Klehm 9'7" Schmidt 8'2" G.LaBelle 7'7" M75 Klehm 9'7" Schmidt 8'2" G.LaBelle 7'7" M75 Klehm 9'7" M75 Klehm 9'7" Schmidt 8'2" G.LaBelle 7'7" M75 Klehm 9'7" Schmidt 8'2" G.LaBelle 7'7" M75 Klehm 9'7" Schmidt 8'2" G.LaBelle 7'7" M75 Klehm 9'7" M75 Klehm 9'7" Schmidt 9'7" Schmidt 9'7" G.LaBelle 7'7" M75 M75 M75 M75 M75 M75 M75 M75 M75 </td> <td> Pollack 29:1 M65-69 Cole 43:5 M70-74 Lightfoot 32:9 Taylor 51:9 M75-79 Dick 64:1 M85-89 Pitcher 34:1 M85-89 Pitcher 34:1 M85-89 Pitcher 34:1 M85-89 Matthews 51:6 Gibson 54:9 Schooler 56:7 Colohnson 58:5 M85-49 Johnson 58:5 M85-49 Johnson 51:2 Counn 56:5 Muccio 66:8 M85-59 H. Brown 63:3 M85-69 Cole 1:43.3 M85-69 Cole 1:43.3 Taylor 1:58:9 M85-39 Feidhauser 2:04.8 F30-34 Rewellnski 2:49.9 M35-39 Feidhauser 2:00.8 F30-34 Rewellnski 2:49.9 M35-39 Feidhauser 2:00.8 M40-44 Porter 2:01.9 Matthews 2:02.5 Jenkins 2:03.6 Carr 2:06.9 Matthews 2:05.9 M85-49 Penning 2:04.4 Carr 2:06.9 Matthews 2:103.9 M85-49 Romack 2:13.7 Sullivan 2:14.2 M85-59 Lindsey 2:33.3 M80-64 D. Smith 2:30.6 Levis M85-69 Messenger 2:26.9 M85-69 Messenger 2:26.9 </td> <td> M70-74</td>	20= M70 Taylor 31'10" M45 Klehm 51'0" Schmidt 44'0" G.LaBelle 39'3" 252" M75 Dick 12'3" M70 Taylor 51'0" M60 Brusca 42'0" M65 Kemp 37'11" G.LaBelle 35'11 G.LaBelle 32'2" M30 Smith 33'1" Grocker 24'5" 352" M75 Dick 8'8" M70 Taylor 20'6" M55 Kemp 28'6" M75 Klehm 32'7" Schmidt G.LaBelle 26'2" M45 Klehm 32'7" Schmidt 24'7" Crocker 20'1" M45 Klehm 21'9" Crocker 20'1" M55 Kemp M55 Klehm 31'6" Klehm 21'9" G.LaBelle 13'6" Klehm 13'7" M75 Klehm 9'3" M75 Klehm 9'3" M75 Klehm 9'3" M75 Klehm 9'3" M75 Klehm 9'7" Schmidt 8'2" G.LaBelle 7'7" Schmidt 8'2" G.LaBelle 7'7" Schmidt 8'2" G.LaBelle 7'7" M75 Klehm 9'7" M75 Klehm 9'7" Schmidt 8'2" G.LaBelle 7'7" M75 Klehm 9'7" Schmidt 8'2" G.LaBelle 7'7" M75 Klehm 9'7" Schmidt 8'2" G.LaBelle 7'7" M75 Klehm 9'7" M75 Klehm 9'7" Schmidt 8'2" G.LaBelle 7'7" M75 Klehm 9'7" Schmidt 8'2" G.LaBelle 7'7" M75 Klehm 9'7" Schmidt 8'2" G.LaBelle 7'7" M75 Klehm 9'7" M75 Klehm 9'7" Schmidt 9'7" Schmidt 9'7" G.LaBelle 7'7" M75 M75 M75 M75 M75 M75 M75 M75 M75	Pollack 29:1 M65-69 Cole 43:5 M70-74 Lightfoot 32:9 Taylor 51:9 M75-79 Dick 64:1 M85-89 Pitcher 34:1 M85-89 Pitcher 34:1 M85-89 Pitcher 34:1 M85-89 Matthews 51:6 Gibson 54:9 Schooler 56:7 Colohnson 58:5 M85-49 Johnson 58:5 M85-49 Johnson 51:2 Counn 56:5 Muccio 66:8 M85-59 H. Brown 63:3 M85-69 Cole 1:43.3 M85-69 Cole 1:43.3 Taylor 1:58:9 M85-39 Feidhauser 2:04.8 F30-34 Rewellnski 2:49.9 M35-39 Feidhauser 2:00.8 F30-34 Rewellnski 2:49.9 M35-39 Feidhauser 2:00.8 M40-44 Porter 2:01.9 Matthews 2:02.5 Jenkins 2:03.6 Carr 2:06.9 Matthews 2:05.9 M85-49 Penning 2:04.4 Carr 2:06.9 Matthews 2:103.9 M85-49 Romack 2:13.7 Sullivan 2:14.2 M85-59 Lindsey 2:33.3 M80-64 D. Smith 2:30.6 Levis M85-69 Messenger 2:26.9 M85-69 Messenger 2:26.9	M70-74
## ## ## ## ## ## ## ## ## ## ## ## ##	Championship, 2nd Meet Masters Grand Prix Series July 17 All American - * 100 Meter dash M75 J.Dick 29.6 M70 Blake 15.8 M65 Walsh 18.9 M60 Larsen 12.9 Reistrotfer 16.3 Lewis 17.7 M55 Bolevski 13.1 M50 Dobrovolny 12.6 Haroux 15.2 M45 L.Stopoulos 12.6 G.Tabelle 13.0 Grotevant 14.0 F40 Esposito 19.: M40 Costen 12.4 Hess 12.9 D.LaFelle 13.1 Love 13.6 M35 Blueford 11.4 Lutz 12.2 C.Johnson 12.2 C.Johnson 12.2 M30 Zahn 11.4 Rewelinski 11.5 Dothard 11.9 Best 13.8 200 Meter dash M75 J.Dick 61.0 M70 Ragland 36.9 Taylor 48.0 M65 Rajcevich 34.3 Cole 47.9 M60 Larsen 27.9 M61 Larsen 27.9 M62 Larsen 27.9 M63 Listcpoulos 26.6 M65 Grotevant 31.4 M60 Rice 24.9 Reiter 25.4 Costan 26.2 Lillis 26.3	M70 Taylor 8'3' M65 Cole 10'4" M60 Larsen 10'4" M60 Larsen 16'1" M55 Richardson 16'1" Ackerman 15'10 16'0" Smith 13'1" M:5 L.Stopoulos 16'0" LaBelle 14'0" 14'0" Schultz 12'9" 18'8" Coston 15'44 18'8" Coston 15'44 16'11 Triple jump M75 Dyke 10'6 M70 Taylor 16'1 11 Triple jump 16'1 16'1 11 M70 Taylor 16'1 16'1 11 M50 Rajcevich 23'1 23'1 23'1 M50 Ackerman 32'3 15'2 31'5 M50 Peterson 32'3 15'2 31'5 M40 Heisner 37'9 33'5 31'6	20= M70 Taylor 31'10" M45 Klehm 51'0" Schmidt 44'0" G.LaBelle 39'3" 252 M75 Dick 12'3" M70 Taylor 51'0" M55 Kemp 37'11" M45 Klehm 37'3" Schmidt 35'11 G.LaBelle 32'2" M30 Smith 33'1" Crocker 24'5" 352 M75 Dick 8'8" M70 Taylor 20'6" M55 Kemp 28'6" M75 Klehm 32'7" Schmidt 27'54" G.LaBelle 26'2" M45 Klehm 32'7" Crocker 24'1" Crocker 20'1" M55 Klehm 21'9" Klehm 21'9" Schmidt 15'0" G.LaBelle 13'6" M55 Klehm 21'9" Schmidt 15'0" G.LaBelle 13'6" M55 Klehm 21'9" Schmidt 15'0" G.LaBelle 13'6" M55 Klehm 13'7" M55 Klehm 13'7" M55 Klehm 13'7" M55 Klehm 9'3" M55	Pollack 29:1 M65-69 Cole 43:5 M70-74 Lightfoot 32:9 Taylor 51:9 M75-79 Dick 64:1 M85-89 Pitcher 34:1 M85-89 Pitcher 56:7 C. Johnson 58:5 M85-84 Dyce 53:2 Lillis 57:5 M85-49 Johnson 58:5 M85-49 Johnson 51:2 Gunn 56:5 Muccio 56:8 M85-59 Davidson 63:3 M85-59 Maroux 64:1 M85-69 Cole M85-69 M85-39 Peldhauser 2:03.6 Cole M85-39 Peldhauser 2:04.8 M85-39 Peldhauser 2:06.8 M80-34 Revellinski 2:03.9 Penning 2:04.4 Carr 2:06.9 Matches 2:07.2 Lillis 2:15.9 Penning 2:46.2 M85-59 Romack 2:13.7 Sullivan 2:14.4 M85-59 Lindsey 2:35.3 M80-64 D.Snith 2:33.6 M80-64 D.Snith 4:15.1 M80-34 M80-64 D.Snith 4:15.1 M80-64 M80-	M70-74
### ### ### ### ### ### ### ### ### ##	Championship, 2nd Meet Masters Grand Prix Series July 17 All American - * 100 Meter dash M75 J.Dick 29.6 M70 Blake 15.8 M65 Walsh 18.9 M60 Larsen 12.9 Reistrotfer 16.3 Lewis 17.7 M55 Bolevski 13.1 M50 Dobrovolny 12.6 Haroux 15.2 M45 L.Stopoulos 12.6 G.JaBelle 13.0 Grotevant 14.0 F40 Esposito 19. M40 Coston 12.4 Hess 12.9 D.Lafelle 13.1 Love 13.6 M35 Blueford 11.4 Lutz 12.2 C.Johnson 12.2 M30 Zahn 11.4 Rewelinski 11.5 Dothard 11.9 Best 13.8 200 Meter dash M75 J.Dick 61.0 M70 Ragland 36.9 Taylor 48.0 M65 Rajcevich 34.3 Cole 47.9 Malsh 31.4 M50 Davidson 27.1 Feters: 27.3 Haroux 30.5 M45 L.Stopoulos 26.6 Grotevant 31.4 M40 Rice 24.9 Reiter 25.4 Coston 26.2 Lills 26.3 D.La5elle 26.9	M70 Taylor 8'3" M65 Cole 10'4" M60 Larsen 10'4" M60 Larsen 16'1" Ackerman 15'10 M50 Peterson 16'0" Smith 13'1" M:5 L.Stopoulos 16'0" LaBelle 14'0" 12'9" M40 Reiter 18'8" Coston 15'4% 16'11 M30 Dothard 20'4% Ligman 16'11 16'11 Triple jump 10'6 10'6 M70 Taylor 16'11 Cole 23'1 16'11 M55 Ackerman 32'3 M50 Peterson 32'3 M50 Peterson 32'3 M45 LaBelle 28'5 M40 Meisner 37'9 M35 Standley 33'5 M40 Meisner 37'9 M55 Dick	M70 Taylor 31'10" M45 Klehm 51'0" Schmidt 44'0" G.LaBelle 39'3" 252" M75 Dick 12'3" M70 Taylor 51'0" M55 Kemp 37'11" G.LaBelle 35'11" G.LaBelle 32'2" M30 Smith 33'1" Crocker 24'5" 352" M75 Dick 8'8" M70 Taylor 20'6" M55 Kemp 28'6" M75 Klehm 32'7" Schmidt 27'5\frac{1}{2}" G.LaBelle 26'2" M45 Klehm 32'7" Crocker 24'7" Crocker 24'7" Crocker 20'1" M55 Klehm 21'9" Schmidt 15'0" G.LaBelle 13'6" M55 Klehm 21'9" Schmidt 15'0" G.LaBelle 13'6" M55 Klehm 21'9" Schmidt 15'0" G.LaBelle 13'6" M55 Klehm 13'7" M55 Klehm 13'7" M55 Klehm 13'7" M55 Klehm 9'3" M55 Klehm 9'4" Crocker 7'1" Schmidt 8'2" G.LaBelle 7'7" M50 Klehm 9'4" Crocker 7'1" M50 Klehm 9'4" Crocker 7'1" Schmidt 8'2" G.LaBelle 2'10" Schmidt 1'8" G.LaBelle 2'2" G.LaBelle 2'10" Schmidt 1'8" G.LaBelle 2'2"	Pollack 29:1 M65-69 Cole 43:5 M70-74 Lightfoot 32:9 Taylor 51:9 M75-79 Dick 64:1 M85-89 Pitcher 34:1 M85-89 Pitcher 34:1 M85-89 Pitcher 34:1 M85-89 Pitcher 34:1 M85-89 Matthews 51:6 Cibson 54:9 Sciscoler 56:7 C. Johnson 58:5 M50-64 Dyce 53:2 Lillis 57:5 M55-49 Johnson 51:2 Courn 56:5 Muccio 66:8 M85-69 Davidson 63:3 M85-69 Cole 1:43.3 M70-74 Lightfoot 1:6.3 Taylor 1:58:9 M85-39 Feidhauser 2:04.8 F30-34 Revelinski 2:49.9 M35-39 Feidhauser 2:00.8 M40-44 Porter 2:01.9 Rice 2:02.5 Jenkins 2:03.9 Fenning 2:04.4 Carr 2:06.9 Mathes 2:07.2 Lillis 2:15.9 F40-44 Fenning 2:46.2 M85-69 Msb-49 Romack 2:13.7 Sullivan 2:14.6 Msc-10 2:33.6 M50-54 Ruber 2:41.21 M55-59 Lindsey 2:35.3 M60-64 D.Smith 2:30.6 Levis M90-34 Msh-10 2:33.6 M55-59 Lindsey 2:35.3 M60-64 D.Smith 2:30.6 Levis M90-34 Msh-10 2:30.6 Levis M15-49 Mssenger 2:46.2 M15-49 M15-49 Mssenger 2:46.2 M15-49 M15-49 Mssenger 2:46.2 M15-49	NO No No No No No No No
### ### ### ### ### ### ### ### ### ##	Championship, 2nd Meet Masters Grand Prix Series July 17 All American - * 100 Meter dash M75 J.Dick 29.6 M70 Blake 15.8 M65 Walsh 18.9 M60 Larsen 12.9 Reistrotfer 16.3 Lewis 17.7 M55 Bolevski 13.1 M50 Dobrovolny 12.6 Haroux 15.2 M45 L.Stopoulos 12.6 G.Jabelle 13.0 Grotevant 14.0 F40 Esposito 19.: M40 Costen 12.4 Hess 12.9 D.LaFelle 13.1 Love 13.6 M35 Blueford 11.4 Lutz 12.2 C.Johnson 12.2 C.Johnson 12.2 M30 Zahn 11.4 Rewelinski 11.5 Dothard 11.9 Best 13.8 200 Meter dash M75 J.Dick 61.0 M75 Magland 36.9 Taylor 48.0 M65 Rajcevich 34.3 Cole 47.9 M60 Larsen 27.9 M61 Larsen 27.9 M62 Maish 31.4 M50 Davidson 27.1 Feters:: 27.3 Haroux 30.5 M45 L.Stopoulos 26.6 Grotevant 31.4 M40 Rice 24.9 Reiter 25.4 Costen 26.2 Lillis 26.3 D.LaFelle 26.9 Love 35.4 M55 Druckrey 33.2	M70 Taylor 8'3" M65 Cole 10'4" M60 Larsen 10'4" M60 Larsen 16'1" M55 Richardson 16'1" Ackerman 15'10 16'0" Smith 13'1" M:5 L.Stopoulos 16'0" LaBelle 14'0" 5chultz 12'9" M40 Reiter 18'8" Coston 15'4% 10'6 M30 Dothard 20'4% Ligman 16'11 15'14 M30 Dothard 20'4% Ligman 16'11 15'14 M70 Taylor 16'7 M60 Rajcevich 23'1 Cole 32'1 16'11 M50 Peterson 32'8 F. Brown 31'5 31'5 M40 Peterson 32'8 F. Brown 31'5 31'5 M40 Heisner 37'9	M70 Taylor 31'10" M45 Klehm 51'0" Schmidt 44'0" G.LaBelle 39'3" 25\frac{1}{2}	Pollack 29:1 M65-69 Cole 43:5 M70-74 Lightfoot 32:9 Taylor 51:9 M75-79 Dick 64:1 M85-89 Pitcher 34:1 M85-89 Pitcher 34:1 M85-89 Pitcher 34:1 M85-89 Pitcher 34:1 M85-89 Matthews 51:6 Gibson 54:9 Schooler 56:7 Colohnson 58:5 M85-49 Johnson 51:2 Coun 56:5 Muccio 56:8 M85-49 Johnson 51:2 Coun 56:5 Muccio 56:8 M85-59 H.Brown 63:3 M85-69 Cole 1:43.3 M85-69 Cole 1:43.3 Taylor 1:58:9 M85-39 Feidhauser 2:03.6 Ceisthardt 2:04.8 F30-34 Revelanski 2:49.9 M35-39 Feidhauser 2:00.8 M40-44 Rotter 2:00.9 Matthes 2:00.9	MO-74 Taylor 17.4 MS-89 Pitcher
### ### ### ### ### ### ### ### ### ##	Championship, 2nd Meet Masters Grand Prix Series July 17 All American - * 100 Meter dash MT5 J.Dick 29.6 M70 Blake 15.8 M65 Walsh 18.9 M60 Larsen 12.9 Reistrotfer 16.3 Lewis 17.7 M55 Bolevski 13.1 M50 Dobrovolny 12.6 G.IaBelle 13.0 Grotevant 14.0 F40 Esposito 19.1 M40 Coston 12.4 Hess 12.9 D.LaPelle 13.1 Love 13.6 M35 Blueford 11.4 Lutz 12.2 C.Johnson 12.2 C.Johnson 12.2 M30 Zahn 11.4 Rewelinski 11.5 Dothard 11.9 Best 13.8 200 Meter dash M75 J.Dick 61.0 M70 Ragland 36.9 Taylor 48.0 M65 Rajcevich 34.3 Cole 47.9 M60 Larsen 27.9 M60 Larsen 27.9 M60 Larsen 27.9 M61 Larsen 27.9 M62 Larsen 27.9 M63 Blueford 31.4 M65 Rajcevich 34.3 Cole 47.9 M65 Rajcevich 34.3 Cole 47.9 M60 Larsen 27.9 M60 Larsen 27.9 M60 Larsen 27.9 M61 Larsen 27.9 M62 Larsen 27.9 M63 Rajcevich 34.3 Cole 47.9 M65 Rajcevich 34.3 Cole 47.9 M66 Larsen 27.9 M67 Rajcevich 36.6 Grotevant 31.4 M68 Rice 24.9 Reiter 25.4 Coston 26.2 Lillis 26.3 D.LaSelle 26.9 Love 35.4	M70 Taylor 8'3'- M65 Cole 10'4- M60 Larsen 10'4- M60 Larsen 16'5- Orr 9'10" M55 Richardson 16'1- Ackerman 15'10 M50 Peterson 16'0" LaBelle 14'0" 16'0" LaBelle 14'0" 12'9" M40 Reiter 18'8" Coston 15'44 16'11 Triple jump 16'11 16'11 Triple jump 10'6 10'6 M70 Taylor 16'11 Cole 23'1 16'11 Cole 23'1 16'11 M50 Ackerman 32'2 M50 Peterson 32'3 F. Brown 31'5 M51 Ackerman 32'2 M40 Meisner 37'9 M55 Ackerman 31'6 Hich Jump M:6 Rajland <td> 2000 M70 Taylor 31'10" M45 Klehm 51'0" Schmidt 44'0" G.LaBelle 39'3" 250 M70 Taylor 51'0" M50 Kemp 37'11" M50 Kemp 37'11" G.LaBelle 32'2" M30 Smith 33'1" G.LaBelle 32'2" M30 Smith 33'1" G.LaBelle 32'5" 350 M55 Kemp 28'6" M75 Dick 8'8" M70 Taylor 20'6" M55 Kemp 28'6" M55 Klehm 32'7" Schmidt 27'5\frac{1}{2}" G.LaBelle 26'2" M60 Hess 24'6" M50 Smith 24'7" Crocker 20'1" M55 Klehm 21'9" Schmidt 15'0" G.LaBelle 13'6" M55 Klehm 21'9" Schmidt 15'0" G.LaBelle 13'6" M55 Klehm 21'9" Schmidt 15'0" G.LaBelle 13'6" M55 Klehm 13'7" M55 Klehm 13'7" M55 Klehm M50 M55 Klehm M50 M55 Klehm M50 M55 Klehm M50 M</td> <td> Pollack 29:1 M65-69 Cole 43:5 M70-74 Lightfoot 32:9 Taylor 51:9 M75-79 Dick 64:1 M85-89 Pitcher 34:1 M85-89 Pitcher 56:7 C. Johnson 58:5 M85-89 Johnson 58:5 M85-49 Johnson 58:5 M85-49 Johnson 51:2 Counn 56:5 M85-49 Johnson 53:2 Counn 56:5 M85-69 Davidson 63:3 M85-69 Cole M85-69 Cole M85-69 Cole M85-69 M85-69 Cole M85-69 M85-69 M85-69 Cole M85-69 M8</td> <td> MO-74 Taylor 17.4 MS-89 Pitcher 14.4 MS-89 Pitcher 12.6 MS-99 Burns 47.2 M40-44 Kirkpatrick 38.9 MS-99 Burns 34.7 MS-94 Huff 32.3 MS-94 Huff 32.3 MS-95 Hugg 44.7 MS-95 Hugg 44.7 MS-95 Hendrix 39.6 MS-15 Hendrix 39.6 MS-15 Hendrix 39.6 MS-15 Hugg 44.7 MS-16 Hugg 44.7 MS-16 Hugg 44.7 MS-16 Hugg 42.7 MS-16 Hireimaki 37.1 MS-18 Hireimaki 37.1 MS-19 Hireimaki 37.1 MS-19</td>	2000 M70 Taylor 31'10" M45 Klehm 51'0" Schmidt 44'0" G.LaBelle 39'3" 250 M70 Taylor 51'0" M50 Kemp 37'11" M50 Kemp 37'11" G.LaBelle 32'2" M30 Smith 33'1" G.LaBelle 32'2" M30 Smith 33'1" G.LaBelle 32'5" 350 M55 Kemp 28'6" M75 Dick 8'8" M70 Taylor 20'6" M55 Kemp 28'6" M55 Klehm 32'7" Schmidt 27'5\frac{1}{2}" G.LaBelle 26'2" M60 Hess 24'6" M50 Smith 24'7" Crocker 20'1" M55 Klehm 21'9" Schmidt 15'0" G.LaBelle 13'6" M55 Klehm 21'9" Schmidt 15'0" G.LaBelle 13'6" M55 Klehm 21'9" Schmidt 15'0" G.LaBelle 13'6" M55 Klehm 13'7" M55 Klehm 13'7" M55 Klehm M50 M55 Klehm M50 M55 Klehm M50 M55 Klehm M50 M	Pollack 29:1 M65-69 Cole 43:5 M70-74 Lightfoot 32:9 Taylor 51:9 M75-79 Dick 64:1 M85-89 Pitcher 34:1 M85-89 Pitcher 56:7 C. Johnson 58:5 M85-89 Johnson 58:5 M85-49 Johnson 58:5 M85-49 Johnson 51:2 Counn 56:5 M85-49 Johnson 53:2 Counn 56:5 M85-69 Davidson 63:3 M85-69 Cole M85-69 Cole M85-69 Cole M85-69 M85-69 Cole M85-69 M85-69 M85-69 Cole M85-69 M8	MO-74 Taylor 17.4 MS-89 Pitcher 14.4 MS-89 Pitcher 12.6 MS-99 Burns 47.2 M40-44 Kirkpatrick 38.9 MS-99 Burns 34.7 MS-94 Huff 32.3 MS-94 Huff 32.3 MS-95 Hugg 44.7 MS-95 Hugg 44.7 MS-95 Hendrix 39.6 MS-15 Hendrix 39.6 MS-15 Hendrix 39.6 MS-15 Hugg 44.7 MS-16 Hugg 44.7 MS-16 Hugg 44.7 MS-16 Hugg 42.7 MS-16 Hireimaki 37.1 MS-18 Hireimaki 37.1 MS-19
### ### ### ### ### ### ### ### ### ##	Championship, 2nd Meet Masters Grand Prix Series July 17 All American - * 100 Meter dash M75 J.Dick 29.6 M70 Blake 15.8 M65 Walsh 18.9 M60 Larsen 12.9 Reistrotfer 16.3 Levis 17.7 M55 Bolevski 13.1 M50 Dobrovolny 12.6 Haroux 15.2 M45 L.Stopoulos 12.6 G.Jabelle 13.0 Grotevant 14.0 F40 Esposito 19.: M40 Coston 12.4 Hess 12.9 D.LaPelle 13.1 Love 13.6 M35 Blueford 11.4 Lutz 12.2 C.Johnson 12.2 C.Johnson 12.2 M30 Zahn 11.4 Revelinski 11.5 Dothard 11.9 Best 13.8 200 Meter dash M75 J.Dick 61.0 M75 J.Dick 61.0 M75 Ragland 36.9 Taylor 48.0 M65 Rajcevich 34.3 Cole 47.9 M60 Larsen 27.9 Malsh 31.4 M50 Davidson 27.1 Feters:: 27.2 Haroux 30.5 M45 L.Stopoulos 26.6 Grotevant 31.4 M40 Rice 24.9 Reiter 25.4 Coston 26.2 Lillis 26.3 D.LaBelle 26.9 Love 35.4 M15 Druckrey 23.2 Matthew 23.5 Blueford 23.6 Lutz 25.5	M70 Taylor 8'3' M65 Cole 10'4" M60 Larsen 10'4" M60 Larsen 16'1" M55 Richardson 16'1" Ackerman 15'10 16'0" Smith 13'1" M:5 L.Stopoulos 16'0" LaBelle 14'0" 5chultz 12'9" M40 Reiter 18'8" 6coston 15'44 M30 Dothard 20'45 Ligman 16'11 Triple jump 10'6 M70 Taylor 16'7 M65 Rajcevich 23'1 20'45 M60 M70 Taylor 16'7 16'7 M65 Rajcevich 23'1 23'1 23'1 M60 Ackerman 32'8 F. Brown 31'5 31'5 M45 LaBelle 28'5 4'0 4'1 15'0 M30 D.Smith 31'6 31'6 31'6 4'1 4	M70 Taylor 31'10" M45 Klehm 51'0" Schmidt 44'0" G.LaBelle 39'3" 25" M75 Dick 12'3" M70 Taylor M55 Kemp 37'11" M55 Kemp 37'11" G.LaBelle 32'2" M30 Smith 33'1" Grocker 24'5" M55 Kemp 28'6" M75 Dick 8'8" M70 Taylor 20'6" M55 Kemp 28'6" M55 Klehm 32'7" Schmidt 27'5 G.LaBelle 26'2" M45 Klehm 32'7" Schmidt 27'5\footnote{ G.LaBelle 24'6" M56 Klehm 32'7" Schmidt 24'7" Crocker 20'1" M56 Klehm 21'9" Schmidt 15'0" G.LaBelle 13'6" M55 Kemp M55 Kemp M55 Kemp M55 Kemp M55 Kemp M55 Kemp M55 Klehm M55 Klehm M55 Klehm M55 Klehm M55 Klehm M55 Klehm M57" G.LaBelle 7'7" M30 Lignan 9'4" Crocker 7'1" M56 Klehm M57" G.LaBelle 7'7" M56 Klehm M57" G.LaBelle 7'7" M56 Klehm M57" G.LaBelle 2'10" M56 Klehm M56 Klehm M57" G.LaBelle 2'10" M56 Klehm M56 Klehm M56 Klehm M56 Klehm M57" G.LaBelle 2'10" M56 Klehm M5	Pollack 29:1 M65-69 Cole 43:5 M70-74 Lightfoot 32:9 Taylor 51:9 M75-79 Dick 64:1 M85-89 Pitcher 34:1 M85-89 Pitcher 34:1 M85-89 Pitcher 34:1 M85-89 Pitcher 34:1 M85-89 Matthews 51:6 Cibson 54:9 Schooler 56:7 C. Johnson 58:5 M85-49 Johnson 51:2 Courn 56:5 Muccio 56:8 Maccio 56:8 Maccio 56:8 Maccio 56:8 M85-59 H. Brown 63:3 M85-69 Cole 1:43.3 M85-69 Cole 1:43.3 M85-69 Cole 1:43.3 M85-69 Cole 1:43.3 M85-39 Feidhauser 2:04.8 Figo-34 Revelinski 2:49.9 M35-39 Feidhauser 2:04.8 Figo-34 Revelinski 2:49.9 M35-39 Feidhauser 2:04.8 Carr 2:06.9 Matches 2:07.2 Lillis 2:15.9 Fenning 2:04.2 Eaum 2:46.2 M85-69 Romack 2:13.7 Sullivan 2:14.4 Minchin 2:33.6 M85-59 Levis 3:29.7 M85-69 Messenger 2:46.2 M85-69 Messenger 2:46.2 M85-69 Messenger 2:26.9 M85-69 M85-	NO No No No No No No No
### ### ### ### ### ### ### ### ### ##	Championship, 2nd Meet Masters Grand Prix Series July 17 All American - * 100 Heter dash M75 J.Dick 29.6 M70 Blake 15.8 M65 Walsh 18.9 M60 Larsen 12.9 Reistrotfer 16.3 Levis 17.7 M55 Bolevski 13.1 M50 Dobrovolny 12.6 Haroux 15.2 M45 L.Stopoulos 12.6 G.TaBelle 13.0 Grotevant 14.0 F40 Esposito 19.1 M40 Coston 12.4 Hess 12.9 D.LaBelle 13.1 Love 13.6 M35 Blueford 11.4 Lutz 12.2 C.Johnson 12.2 C.Johnson 12.2 M30 Zahn 11.4 Rewelinski 11.5 Dothard 11.9 Best 13.8 200 Meter dash M75 J.Dick 61.0 M70 Ragland 36.9 Taylor 48.0 M65 Rajcevich 34.3 Cole 47.9 M60 Larsen 27.9 Maish 31.4 M50 Davidson 27.1 Feterson 48.0 Grotevant 31.4 M50 Davidson 27.1 Feterson 27.3 Haroux 30.5 H45 L.Stopoulos 26.6 Grotevant 31.4 M40 Rice 24.9 Reiter 25.4 Coston 26.2 Lillis 26.3 D.LaBelle 26.9 Love 35.4 M35 Druckrey 23.2 Matthew 23.5 Blueford 23.6 Lutz 25.5 F30 L.Rewelinski 33.2	M70 Taylor 8'3" M65 Cole 10'4" M60 Larsen 10'4" M60 Larsen 16'1" M55 Richardson 16'1" Ackerman 15'10 16'0" Smith 13'1" M:5 L.Stopoulos 16'0" LaBelle 14'0" 14'0" Schultz 12'9" M40 Reiter 18'8" Coston 15'44 18'8" Coston 15'44 16'11 Triple jump 16'11 16'11 Triple jump 10'6 10'6 M70 Taylor 16'11 Cole 23'1 20'44 Cole 23'1 20'44 M50 Peterson 32'3 F.Brown 31'5 31'5 M50 Ackerman 32'3 F.Brown 31'5 31'5 M40 Heisner 37'9 M35 Standley <td> M70 Taylor 31'10" M45 Klehm 51'0" Schmidt 44'0" G.LaBelle 39'3" 25" M75 Dick 12'3" M70 Taylor M55 Kemp 37'11" M55 Kemp 37'11" G.LaBelle 32'2" M30 Smith 33'1" Grocker 24'5" 35" M75 Dick 8'8" M70 Taylor 20'6" M55 Kemp 28'6" M55 Klehm 32'7" Schmidt 27'5 G.LaBelle 26'2" M45 Klehm 32'7" Schmidt 27'5\footnote{ G.LaBelle 24'5" 32'7" Schmidt 24'7" Crocker 20'1" M55 Klehm 24'7" Crocker 20'1" M56 Klehm 21'9" Schmidt 15'0" G.LaBelle 13'6" M55 Klehm 21'9" Schmidt 15'0" G.LaBelle 13'6" M70 Taylor 3'10" M55 Klehm 9'7" Schmidt 8'2" G.LaBelle 7'7" Klehm 9'7" Schmidt 8'2" G.LaBelle 7'7" M30 Klehm 9'7" Schmidt 8'2" G.LaBelle 7'7" M30 Klehm 9'7" Schmidt 8'2" G.LaBelle 2'10" M55 Klehm 9'7" Schmidt 8'2" G.LaBelle 2'10" M50 Klehm 9'7" Schmidt 8'2" G.LaBelle 2'10" M50 Klehm 9'7" Schmidt 1'8" M40 Hess 2'3" M30 Crocker 2'1" M30 Crocker 2'1" M50 Klehm 4'2" G.LaBelle 2'10" M50 Klehm 4'2" G.LaBelle 2'10" M55 Klehm 4'2" G.LaBelle 1'5" M55 Klehm 4'2" M55 M55 M55 M55 M55 M55 M55 M55 M55 M55 </td> <td> Pollack 29:1 M65-69 Cole 43:5 M70-74 Lightfoot 32:9 Taylor 51:9 M75-79 Dick 64:1 M85-89 Pitcher 34:1 M85-89 Pitcher 34:1 M85-89 Pitcher 34:1 M85-89 Pitcher 34:1 M85-89 Matthews 51:6 Gibson 54:9 Schooler 56:7 Colohnson 58:5 M85-49 Johnson 51:2 Counn 56:5 Muccio 66:8 M85-49 Johnson 51:2 Counn 56:5 Muccio 66:8 M85-49 Johnson 64:1 M85-59 H. Brown 63:3 M85-69 Cole 1:43.3 M85-69 Cole 1:43.3 M85-69 Cole 1:43.3 M85-69 Cole 1:43.3 M85-89 Cole 1:43.3 M85-89 Cole M85-89 M85-8</td> <td> MO-74 Taylor 17.4 MS-89 Pitcher 14.4 MS-89 Pitcher 12.6 MS-99 Burns 47.2 M40-44 Kirkpatrick 38.9 MS-99 Burns 34.7 MS-94 Huff 32.3 MS-94 Huff 32.3 MS-95 Hugo 44.7 MS-95 Hugo 44.7 MS-95 Hendrix 39.6 MS-15 Michigan 37.9 MS-5-59 Pike 32.7 MS-6-64 Robinson 37.9 MS-5-59 Pike 32.7 MS-6-64 Robinson 37.9 MS-6-69 C. Deaudry 41.1 Cole 41.1 MS-89 Pitcher 12.5 MS-79 Dick 74.8 MS-79 Dick 74.8 MS-89 Burns 126.4 Readman 115.8 M40-44 Harvey 127.1 Kirkpatrick 124.10 MS-94 Honory 117.8 Klehm 106.4 Schmidt 105.4 MS-5-59 Pike 117.8 MS-6-64 Hallace 19.5 MS-79 Powell 85.2 MS-89 Pitcher 53.4 MS-89 Pitcher 53.4 MS-89 Pitcher 125.10 MS-95 Kirkpatrick 14.9 MS-95 Hill 16.9 MS-97 Powell 85.2 MS-98 Pike 125.10 MS-99 Pitcher 53.4 MS-99 Pitcher 125.10 MS-99 Pitche</td>	M70 Taylor 31'10" M45 Klehm 51'0" Schmidt 44'0" G.LaBelle 39'3" 25" M75 Dick 12'3" M70 Taylor M55 Kemp 37'11" M55 Kemp 37'11" G.LaBelle 32'2" M30 Smith 33'1" Grocker 24'5" 35" M75 Dick 8'8" M70 Taylor 20'6" M55 Kemp 28'6" M55 Klehm 32'7" Schmidt 27'5 G.LaBelle 26'2" M45 Klehm 32'7" Schmidt 27'5\footnote{ G.LaBelle 24'5" 32'7" Schmidt 24'7" Crocker 20'1" M55 Klehm 24'7" Crocker 20'1" M56 Klehm 21'9" Schmidt 15'0" G.LaBelle 13'6" M55 Klehm 21'9" Schmidt 15'0" G.LaBelle 13'6" M70 Taylor 3'10" M55 Klehm 9'7" Schmidt 8'2" G.LaBelle 7'7" Klehm 9'7" Schmidt 8'2" G.LaBelle 7'7" M30 Klehm 9'7" Schmidt 8'2" G.LaBelle 7'7" M30 Klehm 9'7" Schmidt 8'2" G.LaBelle 2'10" M55 Klehm 9'7" Schmidt 8'2" G.LaBelle 2'10" M50 Klehm 9'7" Schmidt 8'2" G.LaBelle 2'10" M50 Klehm 9'7" Schmidt 1'8" M40 Hess 2'3" M30 Crocker 2'1" M30 Crocker 2'1" M50 Klehm 4'2" G.LaBelle 2'10" M50 Klehm 4'2" G.LaBelle 2'10" M55 Klehm 4'2" G.LaBelle 1'5" M55 Klehm 4'2" M55	Pollack 29:1 M65-69 Cole 43:5 M70-74 Lightfoot 32:9 Taylor 51:9 M75-79 Dick 64:1 M85-89 Pitcher 34:1 M85-89 Pitcher 34:1 M85-89 Pitcher 34:1 M85-89 Pitcher 34:1 M85-89 Matthews 51:6 Gibson 54:9 Schooler 56:7 Colohnson 58:5 M85-49 Johnson 51:2 Counn 56:5 Muccio 66:8 M85-49 Johnson 51:2 Counn 56:5 Muccio 66:8 M85-49 Johnson 64:1 M85-59 H. Brown 63:3 M85-69 Cole 1:43.3 M85-69 Cole 1:43.3 M85-69 Cole 1:43.3 M85-69 Cole 1:43.3 M85-89 Cole 1:43.3 M85-89 Cole M85-89 M85-8	MO-74 Taylor 17.4 MS-89 Pitcher 14.4 MS-89 Pitcher 12.6 MS-99 Burns 47.2 M40-44 Kirkpatrick 38.9 MS-99 Burns 34.7 MS-94 Huff 32.3 MS-94 Huff 32.3 MS-95 Hugo 44.7 MS-95 Hugo 44.7 MS-95 Hendrix 39.6 MS-15 Michigan 37.9 MS-5-59 Pike 32.7 MS-6-64 Robinson 37.9 MS-5-59 Pike 32.7 MS-6-64 Robinson 37.9 MS-6-69 C. Deaudry 41.1 Cole 41.1 MS-89 Pitcher 12.5 MS-79 Dick 74.8 MS-79 Dick 74.8 MS-89 Burns 126.4 Readman 115.8 M40-44 Harvey 127.1 Kirkpatrick 124.10 MS-94 Honory 117.8 Klehm 106.4 Schmidt 105.4 MS-5-59 Pike 117.8 MS-6-64 Hallace 19.5 MS-79 Powell 85.2 MS-89 Pitcher 53.4 MS-89 Pitcher 53.4 MS-89 Pitcher 125.10 MS-95 Kirkpatrick 14.9 MS-95 Hill 16.9 MS-97 Powell 85.2 MS-98 Pike 125.10 MS-99 Pitcher 53.4 MS-99 Pitcher 125.10 MS-99 Pitche
### ### ### ### ### ### ### ### ### ##	Championship, 2nd Meet Masters Grand Prix Series July 17	M70 Taylor 8'3" M65 Cole 10'4" M60 Larsen 10'4" M60 Larsen 16'1" M55 Richardson 16'1" Ackerman 15'10 M50 Peterson 16'0" Smith 13'1" M50 Peterson 16'0" Schultz 12'9" M40 Reiter 18'8" Coston 15'4% 16'11 Triple jump 16'11 16'11 Triple jump 10'6 16'7 M55 Rajcevich 23'1 M50 Peterson 32'8 M50 Peterson 32'8 M50 Peterson 32'8 M40 Peterson 32'8 M40 Peterson 32'8 M40 Meisner 37'9 M55 Ackerman 31'6 M50 Meisner 3'9'9 M50 Rajdand 4'1"	M70 Taylor 31'10" M45 Klehm 51'0" Schmidt 44'0" G.LaBelle 39'3" 25" M75 Dick 22'3" M70 Taylor 51'0" M55 Kemp 37'11" M45 Klehm 37'3" Schmidt 35'11" G.LaBelle 32'2" M30 Smith 33'1" Grocker 24'5" 35" M75 Dick 8'8" M70 Taylor 20'6" M55 Kemp 28'6" M55 Kemp 28'6" M55 Klehm 32'7" Schmidt 27'5; G.LaBelle 26'2" M40 Hess 24'6" M50 Crocker 20'1" M55 Klehm 21'9" Schmidt 13'0" M55 Klehm 31'7" M70 Taylor 31'10" M55 Klehm 9'7" Schmidt 8'2" G.LaBelle 13'6" G.LaBelle 7'7" M70 Taylor 31'10" M55 Klehm 9'7" Schmidt 8'2" G.LaBelle 7'7" M70 Taylor 10" M55 Klehm 9'7" Schmidt 8'2" G.LaBelle 7'7" M70 Taylor 10" M55 Klehm 9'7" Schmidt 8'2" G.LaBelle 7'7" M70 Taylor 10" M55 Klehm 9'7" Schmidt 1'8" M50 Crocker 7'1" M70 Taylor 10" M55 Klehm 4'2" G.LaBelle 7'7" M70 Taylor 10" M55 Klehm 4'2" G.LaBelle 1'5" M50 Ligman 1'9" M50 M50 M50 M50 M50 M50 M50 M50 M50	Pollack 29:1 M65-69 Cole 43:5 M70-74 Lightfoot 32:9 Taylor 51:9 M75-79 Dick 64:1 M85-89 Pitcher 34:1 M85-89 Pitcher 56:7 C. Johnson 58:5 M85-89 M85-49 Johnson 58:5 M85-49 Johnson 51:2 Gunn 56:5 M85-49 Johnson 51:2 Gunn 56:5 M85-59 Maroux 64:1 M85-59 Maroux 64:1 M85-69 Davidson 63:3 M85-69 Cole M85-69 Cole M85-69 Cole M85-69 M85-69 Cole M85-69 M85-6	NOD-74 Taylor 17.4 NOD-86 Pitcher 14.4 NOD-34 D.Smith 32.4 Hartman 29.6 F30-34 V.Johnson 28.3 H35-39 Burns 47.2 H45-49 Hill AR 55.2 Schmidt 35.11 F45-49 Huff 32.3 H55-49 Huff 32.3 H55-49 Huff 32.3 H55-59 Pike 32.7 H60-64 Robinson 37.9 H60-64 Robinson 37.9 H61ace J. Beaudry 41.1 Cole 22.7 F55-69 H. Swisher 14.8 H75-79 Dick 23.4 H75-79 Dick 23.4 Readman 15.8 H40-44 Harvey 127.1 Kirkpatrick 124.10 F40-44 Platis 68.10 H65-69 Robinson 17.8 H60-64 Robinson 73.8 H75-79 Dick 27.3 Readman 15.8 H40-44 Harvey 127.1 Kirkpatrick 124.10 H40-44 Harvey 17.1 Kirkpatrick 106.4 Schmidt 105.4 Harvey 107.3 H60-64 Haliace 109.5 H65-69 Pitcher 53.4 Harmer M30-34 Hartman 63.10 H60-64 Klehm 165.9 H65-69 C. Beaudry 119. H65-69 C. Beaudry 119. H65-69 C. Beaudry 119. H65-69 C. Beaudry 119. H75-79 Poveli 163.6 H65-69 C. Beaudry 119. H75-79 Poveli 163.6 H65-69 C. Beaudry 119. H75-79 Poveli 163.6 H65-69 C. Beaudry 119. H75-79 Poveli 169.3 H75-79 H75-79 H75-79 H75-79 H75-79 H75-79 H75

M55 Gordon Alburg

Continued	from previo	us page	
M30-34	Smith	98.65-	
F30-34 M35-39	V.Johnson Greenberg	100.32.	
M40-44	Schooler Weed	126'25"	
M15-49	August G.LaPelle Slick	108.1	
M50-54	Klehm Zalig	91.4-	18
F50-54	Smith Lyga	9114"	
M55-59 M60-64	Ackerman Wallace	95'4"	
M65-69	J.Reaudry C.Beaudry	63;11" 98'2" 61'3"	8
M70-74 M75-79	Cole Lightfoot Dick	94':"	-
M85-89	Powell Pitcher	53.3-	,
Weight	throw		
200 M30-34	Hartman	38.8-	
M40-44 M45-49	Kirkpatrick Hill	49·7• 74·7•	
HEO EA	Schmidt Neppl	46'6" 33'4" 30'10"	40
M50-54 M55-59 M60-64	Smith Pike J. Beaudry	35 7 30 2	H3
M65-69 M70-74	C. Beaudry Swisher	34.6.	v3
M75-79	Taylor Powell	20'10"	80 H3
250	A SHAPE	221100	
M30-34 M40-44 M45-49	Hartman Kirkpatrick Klehm	33°10" 47°3" 40°6"	W3
No we assi	Schmidt LaBelle	38.9-	169
M70-74	Neppl Swisher	19.5-	H3
5111	Taylor	17.104-	.H7
28# M30-34 M45-49	Hartman Xlehm	30.94-	22 H3
1-91	Schmidt Lafelle	35'	H7
M60-64 M65-69	J. Beaudry C. Beaudry	21'8"	60
M70-74 M75-79	Taylor Powell	15.7-	нэ
35# - M30-34	Hartman	25'9"	H5
M/0-44	Kirkpatrick Hess	38.11.	40
M15-49	Klehm LaBelle	32'6- 27'55" 27'3-	M3
M60 -64 M65 - 69	J.Beaudry C.Reaudry	22:7*	V3(
M70-74	Swisher Taylor	14'9"	
M75-79	Cwell .	16.23/4.	
56# M30-34 M4C 41	Hartman Kirkpatrick	16.6.	
M45-49	Klehm LaBelle	22.3"	33
M60-64	J. Beaudry	16.5.	
M65-69 M70-74 M75-79	C. Beaudry Taylor Powell	13'2" 8'6" 9'7"	
	Dick	7.3-	
988 N30-34		6.10-	
H40-44	Klehm	10.3.	
M70-74	Schmidt LaBelle Taylor	7.9.	2
2000			
M0-4-	9 Klehm	4.37.	
H50-5	LaBelle LaBelle	3.4-	St
M60-6	4 J. Beaudry	2.2-	H3
3000	10000		H4
H40-4 H45-4	4 Kirkpatric 9 Klehm LaBelle	* 1.4. 2.6. 1.10*	HS
1 mile			700
M60-64	Love Reistroffer	10:14.45	
F30-34		31:56	
H40-44	Love	29:14 29:27	
F40-44		33:04 31:46.3 37:52	6
H45-49 F45-49 F50-54	Munson Malles Pinto	37:52 38:47 31:56	10
M60-64	Reistroffer		1
14	=	•	11
	15		-
THE STATE OF THE S		erres an	
NU	AME	DICA	Sh H3
MIIL	AME	KICA	15
Blue Ri	ver Valley To	rack Meet	M4
Mar	ysville, KS;	June 5	HS
20e			

Klehm 10'3"	Bob Holle 13-7
Schmidt 8'4"	M40 Giles Schmitz 17-6
LaBelle 7'9"	Don Butler 16-2
Taylor 4'	Bob Hoover 14-2
	MSO Jerry Reiserer 12-8
a to see Alberta at the con-	W30 Laurel Kitchner 12-
4 Kirkpatrick 3'25"	Janet Wassenberg 10-1
9 Klehm 4'35"	W40 Diana Schultz 8-1
Schmidt 3':0"	
LaBelle 3'4"	Control of the Contro
4 Slick 3'9"	Standing Long Jupp
4 J. Beaudry 2'5"	M30 Kirk Bradford
9 C. Beaudry 9'1/8"	Don Bras
THE RESERVE THE PARTY OF THE PA	Dave Nordhus
4 Kirkmatrick 1'4"	M40 Giles Schmitz
	Horry Kitchner
	Ien Vinters
LaBelle 1'10%"	MSO Bill Butterworth (tie)
	Jerry Reiserer (tie)
Love 10:14.45	V30 Susan Schirmer 7-3
	Janet Vassenberg 7-2 Laurel Kitchner 7-4
meter racevalk	W40 Diene Schultz 4-94
01son 31:56	The second secon
Alvord 29:14	
Love 29:27	
McKenzie 33:04	
Henry 31:46.3	The Artistant Control of the Control
9 Munson 37:52	Printer to the heart to the total
Malles 38:47	
Pinto 31:56	The second secon
Reistroffer 33:18	Triple June
	M30 Don Brax 35-
~	M40 Een Vinters 38-
	Bob Everoeki 31-6
The state of the state of	Job Hoover 25-0
The second of the second	M50 Jerry Reiserer 31-0
	Bill Butterworth 30-9
	The state of the s
The second secon	Shot Put
	A STATE OF THE STA
D AMERICA	M30 Steve Collier 40-
AMICKICA	J. D. Williamson 37-
Total Control of the	Charles Packerd 37-
Vollan Trook Most	
ver Valley Track Meet	Jim Coppoc Herry Eitchner
ysville, KS; June 5	MSO Jim Collier 34.
Continue of the Late of the	Bill Butterworth 31.
	Rob Schulte 30.
	M70 Burton Smith 22.
erry Reiserer 3.63	W30 Susan Schirmer 23.
en Giles 3.67	Lore Stohe
Scholts 5.17	Cheryl Dector 19
thy Utecht 4.56	
	Levin Worthington 17.
150454564555	
terre conservation	restriction of the
1111111111111111	**************
	Secretary of the second

l			Nation	ial I
١	60a A		Discus 1.616 kg	
١	M30 Jie Could	7.40	M30 Steve Collier Charley Packard	125-
١	Gary Martin Rick Doebele	7.46	Larry Shua	115-
١	M40 Cyles Schmitz Bob Noover M50 Jerry Reiserer	8.11	M40 Jim Crawford Bob Everoshi Jim Coppoc	96-
١	Sten Giles	8.14 8.43 9.19	HSO Bill Butterworth Jerry Reserer	94-
١	Janet Wassenberg Rosie Schmitz W60 Cathy Utecht	9.41	Jie Collier Discus 1,000 kg	92-
١		11.67	M70+ Burton Smith	73-0
١	100.		W30 Rose Packard Lore Stoke	74-
١	M30 Gary Martin Jim Gould Rick Doebele	11.59 11.69 11.89	W40 Diana Schultz	63-6
١	M40 Bub Hoover M50 Giles Schmitz	13.99	Jevelin	
I	W30 Janet Wassenberg	13.95	M40 Ed Morland	26-0 82-4
I	Suean Schirmer Audry Yousei W60 Cathy Utecht	16.60	MSO Jerry Peiserer	12-10
١	200e	19.88	W40 Diene Schultz W50 Bernile Swim	43-5 31-2
١	H30 Gary Martin	23.08		~
١	Jie Gould Rick Doebele	24.08 24.30	SOUTHWE	ST
١	M40 Alan Elcrat M50 Jerry Reiserer Stan Giles	30.23 28.16 28.95	8th Annual Texas	
١	400e	20.73	Championships, Arling	ton;
١	M30 Kirk Bradford	1:05.00	July 23	
١	W30 Ann Bradford	1:27.00	100m M30 T J Lester	10.8
١	800s		Sam Willis	11.2
I	M30 Jerry Ott	2:09	Bill Burton Rich Mayfield	11.4
ı	M70+ Burton Smith	4:07	M35 Willard Thompson Tom Thompson	10.9
١	V30 Ann Bradford	3:05	Danny Thiel	11.1
١	1600.	4:46	M40 Robert Mitchell	11.3
١	H30 Ton Hoonan Jerry Ott Fent Adamson	4:51	Sheridan Groves James Vicks	11.3
1	M70. Burton Saith	8:53	Terry Davis	12.1
١	3200e		M45 Roy Turner A A Matthias	11.3
ı	M70. Burton Smith	10:31	Pat Mitchell James Hurd	11.8
١	The State of the S	14:27	M50 Charlie Miller	11.8
١	M30 Jerry Ott	8.53	Jim Mathis Wayne Bennett	12.1
1	H30 Jerry Ott Rick Doebele H50 Jerry Reiserer	9.62	Dwain Hardin	12.9
١	W30 Laurel Eitchner	11.34	M55 Ocie Boyer Jerry Reiserer	12.6
1	400e reler		Bob Schmidt M60 Gil Phillips	15.0
I	M30 (Doebele, Martin, Vetter, Schmitz) M40 (Hoover, Everoski,	46.24	M65 Tim Murphy	13.1
I	Elcrat, Reiserer)	55.14	Ray Womack Bob Wingo	14.4 nta
l	W30 Bradford, Eirkland, Walstrom, Browne)	67.00	M70 Jeff Bloomfield M75 Fred White	14.2
١	High June		W30 Chris Jones W35 Lou Bloxom	13.4
١	M30 Jerry Ott Doug Ryan M40 Ken Winters	5-10 4-6 5-10	Charlotte Carter W40 Linda Sikes	14.4
	M40 Ken Vinters Bob Everoski Bob Hoover	4-6	Lurline Struppeck	14.5
	M50 Bill Butterworth	5-0	W45 Mary Luker	14.0
2	Pole Veult .	1	200m	
	M30 Jerry Ott Don Bres	12-6 10-0	M30 Darrel Johnson	22.
	M40 Don Butler M50 Jerry Reiserer	9-6 8-0	Sam Willis T J Lester	22.
	Lone June		Bill Burton M35 J B Haggerty	23.
1	M30 Don Brez Jerry Ott	19-4	Dan Thiel	22.0
	H40 Giles Schuitz	13-7	Tom Thompson Willard Thompson	22.
	Don Butler Bob Hoover	16-2	M40 Bob Mitchell Jim Vicks	22.
	WSO Jerry Reiserer WSO Laurel Kitchner	12-8	Robert Sebesta	24.
	V40 Diene Schultz	8-11	Richard Fleming M45 Roy Turner	25.
	Standing Long Jung		Steve Ireland Pat Mitchell	24.
	M30 Kirk Bredford	;-:	A A Matthias	25.
	Don Bras Dave Hordhus	7-4	Rob Luda	24.
	M40 Giles Schmitz Warry Eitchner	8-9	Wayne Bennett M55 Ocie Boyer	26. 26.
	MSO Bill Butterworth (to		M65 Tim Murphy	28.
	V30 Sugan Schirmer	7-31	Bob Wingo M70 Jeff Bloomfield	32. 29.
	Janet Vassenberg Laurel Kitchner	7-2	M75 Fred White W35 Lou Bloxom	33. 29.
	V40 Diene Schultz	4-91	Marion Furst	30.
			W45 Mary Luker	29.
	The American	-1.13+9	400m	
	V		M30 Clemon Prevost	49.
	Triple Jues		Bill Burton Richard Mayfield	49. 50:
	M30 Don Brax M40 Een Vinters	35-9 38-0	Whitney Prevost M35 Dan Thiel	51. 50.
	Bob Everoeki Bob Hoover	31-0 25-0	J b Haggerty	50.
	M50 Jerry Reiserer Bill Butterworth		Jim Gayda M40 Jim Vicks	72. 52.
	1.5 Hart - 1874	1 W	Gordon Reiter	53.
	N30 Steve Collier	40-0	Doug Spencer Bob Sebesta	55. 56.
	J. D. Williamon Charles Packard	37-101 37-9	M45 Roy Turner Steve Ireland	53. 53.
	M40 Don Butler Jim Coppoc	38-5	Jim Hurd	56.
	Morry Eitchner MSO Jim Collier	31-9 34-10	M50 Jim Mathis	59. 54.
	Bill Butterworth Bob Schultz	31-104	Bob Lyda Hector Cisneros	56. 58.
	W30 Sunn Schirmer	22-4 23-8 19-1	Don Austin	64.
	Cheryl Dector W40 Diana Schultz Eevin Worthington	19-0	M55 Ocie Boyer Bill Gaedke	59. 60.
	Levin Worthington	22-14	the first beautiful to the second	

mal M	asters News	. 146
	M65 John Alexander (age-68 AR)	63.2
125-5	Bob Wingo	74.0
115-2	M70 Jeff Bloomfield Jesse Cummings	70.4 86.6
98-10 96-5 101-1	M75 Fred White W30 Chris Jones	82.9 65.9
94-1 92-11	W35 Charlotte Carter	66.9
	Marion Furst W40 Linda Sikes	68.7
73-0	'45 Mary Luker	70.1
73-0 74-3 19-8 63-6	M30 Rick Easley	2:01.3
	Norm Dodson Don Gibson	2:02.0
	M35 Pete Bernardin Herston Hall	2:01.9
126-0 182-4 112-10	Johnny Garcia	2:08.
106-9	Bruce Smith M40 Gordon Reiter	2:16.0
43-5	Junior Lee Joe Tighe	2:06.
EST	Art Rodriquez	2:11.
<i>31</i>	M45 Larry Toathacre R Heitzenrater	2:13. 2:14. 2:39.
s	Tom Barker John Keffe	2:39.
igton;	M50 Hector Cisneros	2:16.
	David Lard Jim Thurston	2:16.0
10.8	MS5 Bill Gaedke Joe Rybak	2:21.
11.2 11.2	M60 Wayne Hanson	2:33.
11.4	M65 Bob Wingo M70 Charlie Ogilvie	
10.9	W40 Lorriane Dekkers	2:45.
11.1	M30 Steve Ray	4:12.
10.8	Harry Hall Norman Dodson	4:14. 4:25.
11.3	Tom Acton	4:26.
12.1	M35 Dave Riley M40 J Lee	4:37.
11.3	Jim Timberlake Tom Gentry	4:18. 4:48. 4:20.
11.8	M45 Robert Abbott	4:20.
11.8	Milton Howe R Heitzenrater	4:22. 5:10.
12.5 12.9	George Elder M50 I Cano	5:43. 4:32.
12.6	Dave Lard	5:00.
13.4 15.0	Jim Thurston M55 Bob Schmidt	5:51.
14.9	Joe Rybak M60 Wayne Hanson	5:30.
14.4 nta	M65 Jim Gross M70 C Ogilvie	5:18. 7:07. 6:18.
14.2	3200m	
15.2 13.4	M30 Tom Acton L Rodriguez	9:54.
13.8	M35 C Rickenstein	10:53.
14.1	M40 J Lee	9:50. 11:30.
14.0	M45 John Keefe	12:17.
Service .		13:10. 14:01.
22.3		12:24. 13:01.
22.3 22.7		3:44.6
23.2	M70 C Ogilvie 1	4:16.3
22.5		4:29.8 4:54.0
22.7	110mH	1
22.1	M35 Bob Hann M40 Sheridan Groves	15.5
24.6	R Sharley	15.0 16.7
25.5 23.4	100mH	14.0
24.3 24.4	M50 Charley Miller H Cisneros	14.0
25.0	M55 Jerry Reiserer M65 Ray Womack	17.8
24.2 24.7	300mH	4
26.4 26.6	M40 R Mitchell Lester Mount	40.5
28.1	Clayton Couch	51.8 47.7
32.2 29.8	MS5 J Reiserer	52.3
33.0 29.4	M70 Jesse Curmings	65.6
30.8 29.8	M30 Darrell Johnson	54.0
27.0	Ken Ellis M35 Ed Eberhart	58.2 55.2
	J Garcia	59.0
49.6 49.6	4x100m Relay (mixed South West Chr.stia	ages)
50:9	Hurricane "B"	42.0
51.8	Hurricane "A"	43.2
50.0 72.3	4x400m Relay Hurricane "B"	3:28.8
52.6	Hurricane "A"	3:45.5
53.3 55.9	High Jump M30 Ken Ellis	6-0
56.6 53.1	M30 Ken Ellis M35 Larry Vollmer M45 Dave Drennan	5-8 5-0
53.8 56.7	Bill Hosking	4-2
59.1	M50 Wayne Bennett Dwain Hardin	5-0 4-2
54.8 56.4	M55 Dick Hein Wendell Palmer	5-0 4-6
58.9 64.8	M65 Leonard Wray Jim Gross	4-0
59.9	Bill Carter	4-0
60.0	Doc Bennett	3-6

With the Party of	
Pole vanit	14-7
Jim Fountain	
Steve Ray	11-0
M35 Tom Wilson Jim Gayda	15-0 10-0
M40 Joe Tighe	12-0
Nelson	11-6
M50 H Cisneros	11-0
Clark George Jageman	9-6 9-0
M55 Jerry Donley	12-0
J Reiserer	9-0
W Palmer M60 Bob Richards	8-0 10-0
M65 Chet Henninger	
Park Bingham	7-1
Long Jump	
M35 Dick Thomas	22-61
Larry Vollmer Tom Thompson	20-10
M40 Josh Ownsu	19-4 3/4 22-5 3/4
Terry Davis	19-10 3/4
M45 Dave Drennan	16-8
Bill Hosking M50 Rick Schmidt	14-8 17-11 3/4
John Head	16-31
D Hardin	15-91
M55 Dick Hein	14-10
	16-3 14-21
J Reiserer	14-5
Ocie Boyer	13-6
M60 Bob Richards	13-61
M65 Bill Carter Park Bingham	13-61
C Henninger	12-0
Doc Bennett	9-5
Triple Jump	A Figure
M30 Tom Stuthard	
M40 Josh Owusu Terry Davis	43-71 38-11
M50 D Hardin	29-7 3/4
John Head	29-7
M55 Dick Hein J Reiserer	33-3 32-4
M65 Bill Carter	26-7
P Bingham	20-23
W60 Corral Bennet	22-0
	S AND IN THE
<u>Discus</u> M35 Dennis Umshler	162-7
Don Morrison	134-0
Bruce Evans	114-0
Roger Smith M40 B Stuart	103-0 111-5
George Nelson	102-3
Reg Sharley M50 Jim Lindsay	98-10 129-4
Jim Steitle	129-3
G Jageman	97-3
and the standard of the standard	ar yet
Javelin MJO Ken Ellis	185-4
Ray Steve	160-5
Rick Easley	158-0
M35 D Morrison	177-8
Dennis Patters Dennis Higgins	
Roger Smith	98-11
M40 George Nelson	134-7
R Sharley M45 Ronnie Rawls	112-11 148-4
L Silver	130-0
M50 Dave Clark	135-10
John Lindsay	116-10
George Jageman MS5 W Palmer	103-4 134-9
MS5 W Palmer J Reiserer	103-5
J SHLUI	90-10
M60 Bob Richards	121-7 71-10
M65 Doc Bennett M80 Alford Sealey	54-10
W40 Lurline Strupp	eck*139-3
W60 Carol Bennett	50-10
*Age-group AR	THE WALL
1600- 11-11	
1600m Walk M35 Mike Conn	12:25.5
M60 Tom Bass	9:58.5
M65 Jim Gross	10:16.0
W30 Irma Rodriques W35 Cindy Arbelbio	de 9:20.2
and whether	- is a two b
2 Mile Walk	I market
M40 Rich Wadleich	22.22 0
MSS Mel Bock M65 Gene Dix	
W45 Joanna Dekeyse	r 23:18.0
Hatter pot the last	17.00
	47.40
in the state of	
Duke City Master	
Duke City Master Albuquerque; Ju	
Albuquerque; Ju	

11.52 11.67 11.71 11.93 11.98 12.04 12.02

M35 Dan Rudiff M40 Royer Assink JohnHattaglia Neil Silver M45 Dennis Duffy Gary Oliphant M50 Charley Miller Jim Rothrock Larry Chavez

Andy Anderson	13.04
Non Brown M65 Lee Hirst	13.75
Mix Goldsmith J W Pierson	13.87
M70 Fred Praeger	15.49
M75 Ftd Bost	16.53
Anthony Denardis 200m	16.74
M30 Fred Polich	23.10
M35 Dan Radiff M40 Roger Assink	23.00 23.80
Neil Silver	24.00
Ross Jensen M45 Dennis Duffy	24.20
Steve Ireland	24.24
Gary Oliphant	24.80
MSO C Miller Ron Kirkpatrick	24.16 24.87
M55 Gordon Albury	26.01
Andy Anderson	27.18
Jerry Donley M65 Lee Hirst	28.36 28.57
M Goldsmith	28.84
J W Pierson M70 Fred Praeger	29.39 33.06
M75 A Denardis	38.22
M35 Dan Radiff	53.24
Dave Salazar	56.32
M45 D Duffy	53.15
S Ireland Jeff Loubet	53.39
M50 Paul Johnson	56.64
John Kelly Dick Croohan	61.74
M55 Jim Schirber	64.14
Andy Anderson Don Brown	65.12 68.11
M60 Jack Greenwood	60.79
M65 Lee Hirst	68.22
M75 A Denardis 800m	90.27
M30 James Garson	2:04.0
M35 Dave Salazar Roger Perkins	2:06.7
M40 Ed Sanchez	2:19.9
M45 Steve Ireland Bob Carlos	2:12.4 2:19.3
M50 David Lard	2:22.5
Dick Croghan M55 Jim Schirber	2:26.1
1500m	2.213
M40 Chuck Schuck Ed Sanchez	4:52.6
M45 Bob Carlos	4:52.9
5000m M40 Charles Harris	17:18.5
Chuck Schuck	:7:58.6
Walker Vepa	18:36.3
100mH	
M50 Charley Miller	14.51
M50 Charley Miller M55 Jerry Berry M60 Jack Greenwood	22.16 15.05
M50 Charley Miller M55 Jerry Berry M60 Jack Greenwood M65 J W Pierson	22.16
M50 Charley Miller M55 Jerry Berry M60 Jack Greenwood	22.16 15.05 20.87
M50 Charley Miller M55 Jerry Berry M60 Jack Greenwood M65 J W Pierson 110mH M40 Ross Jensen M45 Jeff Loubet	22.16 15.05 20.87
M50 Charley Miller M55 Jerry Berry M60 Jack Greenwood M65 J W Pierson 110mH M40 Ross Jensen	22.16 15.05 20.87
M50 Charley Miller M55 Jerry Berry M60 Jack Greenwood M65 J W Pierson 110mH M40 Ross Jensen M45 Jeff Loubet 300mH M50 Charley Miller M60 Jack Greenwood	22.16 15.05 20.87 18.56 18.95
M50 Charley Miller M55 Jerry Berry M60 Jack Greenwood M65 J W Pierson 110mH M40 Ross Jensen M45 Jeff Loubet 300mH M50 Charley Miller M60 Jack Greenwood age-division WR	22.16 15.05 20.87 18.56 18.95
M50 Charley Miller M55 Jerry Berry M60 Jack Greenwood M65 J W Pierson 110mH M40 Ross Jensen M45 Jeff Loubet 300mH M50 Charley Miller M60 Jack Greenwood age-division WR M65 Max Goldsmith Frank Bowles	22.16 15.05 20.87 18.56 18.95 44.63 45.84
M50 Charley Miller M55 Jerry Berry M60 Jack Greenwood M65 J W Pierson 110mH M40 Ross Jensen M45 Jeff Loubet 300mH M50 Charley Miller M60 Jack Greenwood age-division WR M65 Max Goldsmith Frank Bowles High Jump	22.16 15.05 20.87 18.56 18.95 44.63 45.84 55.42 60.67
M50 Charley Miller M55 Jerry Berry M60 Jack Greenwood M65 J W Pierson 110mH M40 Ross Jensen M45 Jeff Loubet 300mH M50 Charley Miller M60 Jack Greenwood age-division WR M65 Max Goldsmith Frank Bowles High Jump M30 Jeff Bilderbeck M40 Hill Forsyth	22.16 15.05 20.87 18.56 18.95 44.63 45.84 55.42 60.67
M50 Charley Miller M55 Jerry Berry M60 Jack Greenwood M65 J W Pierson 110mH M40 Ross Jensen M45 Jeff Loubet 300mH M50 Charley Miller M60 Jack Greenwood age-division WR M65 Max Goldsmith Frank Bowles High Jump M30 Jeff Bilderbeck M40 Hill Forsyth Larry Garcia	22.16 15.05 20.87 18.56 18.95 44.63 45.84 55.42 60.67
M50 Charley Miller M55 Jerry Berry M60 Jack Greenwood M65 J W Pierson 110mH M40 Ross Jensen M45 Jeff Loubet 300mH M50 Charley Miller M60 Jack Greenwood age-division WR M65 Max Goldsmith Frank Bowles High Jump M30 Jeff Bilderbeck M40 Hill Forsyth Larry Garcia M45 H P Reide M50 John Kelly	22.16 15.05 20.87 18.56 18.95 44.63 45.84 55.42 60.67 5-5 5-3 4-11 4-5 5-2
M50 Charley Miller M55 Jerry Berry M60 Jack Greenwood M65 J W Pierson 110mH M40 Ross Jensen M45 Jeff Loubet 300mH M50 Charley Miller M60 Jack Greenwood age-division WR M65 Max Goldsmith Frank Bowles High Jump M30 Jeff Bilderbeck M40 Will Forsyth Larry Garcia M45 H P Reide M50 John Kelly Dan Dearholt	22.16 15.05 20.87 18.56 18.95 44.63 45.84 55.42 60.67
M50 Charley Miller M55 Jerry Berry M60 Jack Greenwood M65 J W Pierson 110mH M40 Ross Jensen M45 Jeff Loubet 300mH M50 Charley Miller M60 Jack Greenwood age-division WR M65 Max Goldsmith Frank Bowles High Jung M30 Jeff Bilderbeck M40 Hill Forsyth Larry Garcia M45 H P Reide M50 John Kelly Dan Dearholt Jim Rothrock M55 W Palmer	22.16 15.05 20.87 18.56 18.95 44.63 45.84 55.42 60.67 5-5 5-3 4-11 4-5 5-2 5-1 4-3
M50 Charley Miller M55 Jerry Berry M60 Jack Greenwood M65 J W Pierson 110mH M40 Ross Jensen M45 Jeff Loubet 300mH M50 Charley Miller M60 Jack Greenwood age-division WR M65 Max Goldsmith Frank Bowles High Jump M30 Jeff Bilderbeck M40 Hill Forsyth Larry Garcia M45 H P Reide M50 John Kelly Dan Dearholt Jim Rothrock M55 W Palmer M65 F dowles	22.16 15.05 20.87 18.56 18.95 44.63 45.84 55.42 60.67 5-5 5-3 4-11 4-5 5-2 5-1 4-3
M50 Charley Miller M55 Jerry Berry M60 Jack Greenwood M65 J W Pierson 110mH M40 Ross Jensen M45 Jeff Loubet 300mH M50 Charley Miller M60 Jack Greenwood age-division WR M65 Max Goldsmith Frank Bowles High Jump M30 Jeff Bilderbeck M40 Hill Forsyth Larry Garcia M45 H P Reide M50 John Kelly Dan Dearholt Jim Rothrock M55 W Palmer M65 F drivles Fole Vault M45 Jeft Loubet	22.16 15.05 20.87 18.56 18.95 44.63 45.84 55.42 60.67 5-5 5-3 4-11 4-5 5-2 5-1 4-3 4-9 4-1
M50 Charley Miller M55 Jerry Berry M60 Jack Greenwood M65 J W Pierson 110mH M40 Ross Jensen M45 Jeff Loubet 300mH M50 Charley Miller M60 Jack Greenwood age-division WR M65 Max Goldsmith Prank Bowles High Jump M30 Jeff Bilderbeck M40 Hill Forsyth Larry Garcia M45 H P Reide M50 John Kelly Dan Dearholt Jim Rothrock M55 W Palmer M65 F Rowles Pole Vault M45 Jeff Loubet M55 Jerry Donley	22.16 15.05 20.87 18.56 18.95 44.63 45.84 55.42 60.67 5-5 5-3 4-11 4-5 5-2 5-1 4-3 4-9 4-1
M50 Charley Miller M55 Jerry Berry M60 Jack Greenwood M65 J W Pierson 110mH M40 Ross Jensen M45 Jeff Loubet 300mH M50 Charley Miller M60 Jack Greenwood age-division WR M65 Max Goldsmith Frank Bowles High Jump M30 Jeff Bilderbeck M40 Hill Forsyth Larry Garcia M45 H P Reide M50 John Kelly Dan Dearholt Jim Rothrock M55 W Palmer M65 F Brwles Fole Vault M45 Jeff Loubet M55 Jerry Donley Long Jump M30 Frei Polich	22.16 15.05 20.87 18.56 18.95 44.63 45.84 55.42 60.67 5-5 5-3 4-11 4-5 5-2 5-1 4-3 4-9 4-1
M50 Charley Miller M55 Jerry Berry M60 Jack Greenwood M65 J W Pierson 110mH M40 Ross Jensen M45 Jeff Loubet 300mH M50 Charley Miller M60 Jack Greenwood age-division WR M65 Max Goldsmith Frank Bowles High Jung M30 Jeff Bilderbeck M40 Hill Forsyth Larry Garcia M45 H P Reide M50 John Kelly Dan Dearholt Jim Rothrock M55 W Palmer M65 F & Weles Fole Vault M45 Jeff Loubet M55 Jerry Donley Long Jump M30 Fred Polich M40 Koyer Assink	22.16 15.05 20.87 18.56 18.95 44.63 45.84 55.42 60.67 5-5 5-3 4-11 4-5 5-2 5-1 4-9 4-1
M50 Charley Miller M55 Jerry Berry M60 Jack Greenwood M65 J W Pierson 110mH M40 Ross Jensen M45 Jeff Loubet 300mH M50 Charley Miller M60 Jack Greenwood age-division WR M65 Max Goldsmith Frank Bowles High Jump M30 Jeff Bilderbeck M40 Hill Forsyth Larry Garcia M45 H P Reide M50 John Kelly Dan Dearholt Jim Rothrock M55 W Palmer M65 F & Welse Hole Vault M45 Jeff Loubet M55 Jerry Donley Long Jump M30 Fred Polich M40 Kuner Assink Joel Hargrave M45 Gary Oliphant	22.16 15.05 20.87 18.56 18.95 44.63 45.84 55.42 60.67 5-5 5-3 4-11 4-5 5-2 5-1 4-3 4-9 12-6 22-8 18-11 15-6
M50 Charley Miller M55 Jerry Berry M60 Jack Greenwood M65 J W Pierson 110mH M40 Ross Jensen M45 Jeff Loubet 300mH M50 Charley Miller M60 Jack Greenwood age-division WR M65 Max Goldsmith Frank Bowles High Jump M30 Jeff Bilderbeck M40 Hill Forsyth Larry Garcia M45 H P Reide M50 John Kelly Dan Dearholt Jim Rothrock M55 W Palmer M65 F drowles Hole Vault M45 Jeff Loubet M55 Jerry Donley Lony Jump M30 Fred Polich M40 Roper Assink Joel Hargrave M45 Gary Oliphant M50 Rick Schindt	22.16 15.05 20.87 18.56 18.95 44.63 45.84 55.42 60.67 5-5 5-3 4-11 4-5 5-2 5-1 4-9 4-1 9-9 12-6 22-8 18-11 15-6 19-0
M50 Charley Miller M55 Jerry Berry M60 Jack Greenwood M65 J W Pierson 110mH M40 Ross Jensen M45 Jeff Loubet 300mH M50 Charley Miller M60 Jack Greenwood age-division WR M65 Max Goldsmith Frank Bowles High Jump M30 Jeff Bilderbeck M40 Hill Forsyth Larry Garcia M45 H P Reide M50 John Kelly Dan Dearholt Jim Rothrock M55 W Palmer M65 F & Welse Hole Vault M45 Jeff Loubet M55 Jerry Donley Long Jump M30 Fred Polich M40 Kuner Assink Joel Hargrave M45 Gary Oliphant	22.16 15.05 20.87 18.56 18.95 44.63 45.84 55.42 60.67 5-5 5-3 4-11 4-5 5-2 5-1 4-3 4-9 12-6 22-8 18-11 15-6
M50 Charley Miller M55 Jerry Berry M60 Jack Greenwood M65 J W Pierson 110mH M40 Ross Jensen M45 Jeff Loubet 300mH M50 Charley Miller M60 Jack Greenwood age-division WR M65 Max Goldsmith Frank Bowles High Jump M30 Jeff Bilderbeck M40 Hill Forsyth Larry Garcia M45 H P Reide M50 John Kelly Dan Dearholt Jim Rothrock M55 W Palmer M65 F Brwles Hole Vault M45 Jeff Loubet M55 Jerry Donley Lony Jump M30 Fred Polich M40 Roper Assink Jonel Hargrave M45 Gary Oliphant M50 Rick Schindt J Kelly Jim Rothrock M65 F Howles	22.16 15.05 20.87 18.56 18.95 44.63 45.84 55.42 60.67 5-5 5-3 4-11 4-5 5-2 5-1 4-3 4-9 4-1 15-6 19-0 19-5 18-4 14-1 12-8
M50 Charley Miller M55 Jerry Berry M60 Jack Greenwood M65 J W Pierson 110mH M40 Ross Jensen M45 Jeff Loubet 300mH M50 Charley Miller M60 Jack Greenwood age-division WR M65 Max Goldsmith Frank Bowles High Jump M30 Jeff Bilderbeck M40 Hill Forsyth Larry Garcia M45 H P Reide M50 John Kelly Dan Dearholt Jim Rothrock M55 W Palmer M65 F Brwles Hole Vault M45 Jeff Loubet M55 Jerry Donley Lony Jump M30 Fred Polich M40 Roper Assink Jonel Hargrave M45 Gary Oliphant M50 Rick Schindt J Kelly Jim Rothrock M65 F Howles	22.16 15.05 20.87 18.56 18.95 44.63 45.84 55.42 60.67 5-5 5-3 4-11 4-5 5-2 5-1 4-3 4-9 12-6 22-8 18-11 15-6 19-0 19-5 18-41 14-1
M50 Charley Miller M55 Jerry Berry M60 Jack Greenwood M65 J W Pierson 110mH M40 Ross Jensen M45 Jeff Loubet 300mH M50 Charley Miller M60 Jack Greenwood age-division WR M65 Max Goldsmith Frank Bowles High Jump M30 Jeff Bilderbeck M40 Hill Forsyth Larry Garcia M45 H P Reide M50 John Kelly Dan Dearholt Jim Rothrock M55 W Palmer M65 F etwles Hole Vault M45 Jeff Loubet M50 Jump M30 Fred Polich M40 Keyer Assink Joel Hargrave M45 Gary Oliphant M50 Rick Schindt J Kelly Jim Rothrock M65 F Howles M75 Pit Host Triple Jimp M40 R Forsyth	22.16 15.05 20.87 18.56 18.95 44.63 45.84 55.42 60.67 5-5 5-3 4-11 4-5 5-2 5-1 4-3 4-9 4-1 15-6 22-8 18-11 15-6 19-0 19-5 18-44 14-1 12-84 8-8
M50 Charley Miller M55 Jerry Berry M60 Jack Greenwood M65 J W Pierson 110MH M40 Ross Jensen M45 Jeff Loubet 300mH M50 Charley Miller M60 Jack Greenwood age-division WR M65 Max Goldsmith Frank Bowles High Jump M30 Jeff Bilderbeck M40 Hill Forsyth Larry Garcia M45 H P Reide M50 John Kelly Dan Dearholt Jim Rothrock M55 W Palmer M65 F etwles Hole Vault M45 Jeff Loubet M50 Jump M30 Fred Polich M40 Reper Assink Joel Hargrave M45 Gary Oliphant M50 Rick Schindt J Kelly Jim Rothrock M65 F thowles M75 bri Host Triple Jemp M40 B Forsyth M65 F Bowles	22.16 15.05 20.87 18.56 18.95 44.63 45.84 55.42 60.67 5-5 5-3 4-11 4-5 5-2 5-1 4-3 4-9 4-1 9-9 12-6 19-0 19-5 18-41 11-18 12-81 8-8
M50 Charley Miller M55 Jerry Berry M60 Jack Greenwood M65 J W Pierson 110mH M40 Ross Jensen M45 Jeff Loubet 300mH M50 Charley Miller M60 Jack Greenwood age-division WR M65 Max Goldsmith Frank Bowles High Jump M30 Jeff Bilderbeck M40 Hill Forsyth Larry Garcia M45 H P Reide M50 John Kelly Dan Dearholt Jim Rothrock M55 W Palmer M65 F Bowles H05 Jeff Loubet M55 Jeff Loubet M65 F Bowles M75 Bilderbeck M65 F Howles M75 Bilderbeck M65 F Bowles M75 Bilderbeck Shot Put M30 Jeff Bilderbeck	22.16 15.05 20.87 18.56 18.95 44.63 45.84 55.42 60.67 5-5 5-3 4-11 4-5 5-2 5-1 4-3 4-9 12-6 22-8 18-11 15-6 19-0 19-5 18-4 11-12-8 18-8 18-11 12-8 18-8 18-9 19-0 19-0 19-0 19-0 19-0 19-0 19-0 19
M50 Charley Miller M55 Jerry Berry M60 Jack Greenwood M65 J W Pierson 110mH M40 Ross Jensen M45 Jeff Loubet 300mH M50 Charley Miller M60 Jack Greenwood age-division WR M65 Max Goldsmith Frank Bowles High Jump M30 Jeff Bilderbeck M40 Hill Forsyth Larry Garcia M45 H P Reide M50 John Kelly Dan Dearholt Jim Rothrock M55 W Palmer M65 F etwles Hole Vault M45 Jeff Loubet M40 Royer Assink Joel Hargrave M45 Gary Oliphant M50 Rick Schindt J Kelly Jim Rothrock M65 F Howles M75 Er Host Triple Jemp M40 B Forsyth M65 F Broyles Shot Put M30 Jeff Bilderbeck Larry Garcia	22.16 15.05 20.87 18.56 18.95 44.63 45.84 55.42 60.67 5-5 5-3 4-11 4-5 5-2 5-1 4-3 4-9 4-1 19-9 12-6 22-8 18-11 15-6 19-0 19-5 18-4 14-1 12-8 13-8 14-1 12-8 13-8 14-1 12-8 13-8 14-1 12-8 13-8 14-1 12-8 13-8 14-1 12-8 13-8 14-1 14-1 14-1 15-1 16-1 16-1 16-1 16-1 16-1 16-1 16
M50 Charley Miller M55 Jerry Berry M60 Jack Greenwood M65 J W Pierson 110mH M40 Ross Jensen M45 Jeff Loubet 300mH M50 Charley Miller M60 Jack Greenwood age-division WR M65 Max Goldsmith Frank Bowles High Jump M30 Jeff Bilderbeck M40 Hill Forsyth Larry Garcia M45 H P Reide M50 John Kelly Dan Dearholt Jim Rothrock M55 W Palmer M65 F Bowles H05 Jeff Loubet M55 Jeff Loubet M65 F Bowles M75 Bilderbeck M65 F Howles M75 Bilderbeck M65 F Bowles M75 Bilderbeck Shot Put M30 Jeff Bilderbeck	22.16 15.05 20.87 18.56 18.95 44.63 45.84 55.42 60.67 5-5 5-3 4-11 4-5 5-2 5-1 4-3 4-9 12-6 22-8 18-11 15-6 19-0 19-5 18-43 14-1 12-83 8-8 37-6 29-0 9.73 7.52 10.26 11.24
M50 Charley Miller M55 Jerry Berry M60 Jack Greenwood M65 J W Pierson 110mH M40 Ross Jensen M45 Jeff Loubet 300mH M50 Charley Miller M60 Jack Greenwood age-division WR M65 Max Goldsmith Frank Bowles High Jump M30 Jeff Bilderbeck M40 Hill Forsyth Larry Garcia M45 H P Reide M50 John Kelly Dan Dearholt Jim Rothrock M55 W Palmer M65 F Bowles H016 Vault M45 Jeff Loubet M55 Jerry Donley Long Jump M30 Fred Polich M40 Koner Assink Joel Hargrave M45 Gary Oliphant M50 Rick Schindt J Kelly Jim Rothrock M65 F Howles M75 bri Host Triple Jimp M40 B Forsyth M65 F Browles M75 bri Host Triple Jimp M40 B Forsyth M65 F Bowles M75 bri Host Triple Jimp M40 B Forsyth M65 F Bowles M75 Bri Host M70 Jeff Bilderbeck Larry Garcia M35 Doug Dowling M40 Bill Clark George Nelson	22.16 15.05 20.87 18.56 18.95 44.63 45.84 55.42 60.67 5-5 5-3 4-11 4-5 5-2 5-1 4-3 4-9 4-1 15-6 19-0 19-5 18-4 14-1 12-8 18-8 18-1 11-2-8 18-8 18-1 11-2-8 18-8
M50 Charley Miller M55 Jerry Berry M60 Jack Greenwood M65 J W Pierson 110mH M40 Ross Jensen M45 Jeff Loubet 300mH H50 Charley Miller M60 Jack Greenwood age-division WR M65 Max Goldsmith Frank Bowles High Jump M30 Jeff Bilderbeck M40 Hill Forsyth Larry Garcia M45 H P Reide M50 John Kelly Dan Dearholt Jim Rothrock M55 W Palmer M65 F Rowles Hole Vault M45 Jeff Loubet M55 Jerry Donley Long Jump M30 Frod Polich M40 Rower Assink Joel Hargrave M45 Gary Oliphant M50 Rick Schindt Jim Rothrock M65 F Howles M75 Eth Host Triple Jimp M40 B Forsyth M65 F Bowles Shot Put M30 Jeff Bilderbeck Larry Garcia M35 Doug Dowling M40 Bill Clark George Nelson Joe Martinez Bill Forsyth	22.16 15.05 20.87 18.56 18.95 44.63 45.84 55.42 60.67 5-5 5-3 4-11 4-5 5-2 5-1 4-3 4-9 12-6 22-8 18-11 15-6 19-0 19-5 18-43 14-1 12-83 8-8 37-6 29-0 9.73 7.52 10.26 11.24
M50 Charley Miller M55 Jerry Berry M60 Jack Greenwood M65 J W Pierson 110mH M40 Ross Jensen M45 Jeff Loubet 300mH M50 Charley Miller M60 Jack Greenwood age-division WR M65 Max Goldsmith Frank Bowles High Jump M30 Jeff Bilderbeck M40 Hill Forsyth Larry Garcia M45 H P Reide M50 John Kelly Dan Dearholt Jim Rothrock M55 W Palmer M65 F Riowles H05 Jerry Donley Long Jump M30 Frod Polich M40 Royer Assink Joel Hargrave M45 Gary Oliphant M50 Rick Schindt J Kelly Jim Rothrock M65 F Howles M75 bri Host Triple Jimp M40 B Forsyth M65 F Browles M75 Bri Host Triple Jimp M40 B Forsyth M65 F Browles M75 Bri Host Triple Jimp M40 B Forsyth M65 F Browles M75 Bri Host Triple Jimp M40 B Forsyth M65 F Browles M75 Bri Host Triple Jimp M40 B Forsyth M65 F Browles Shot Put M30 Jeff Bilderbeck Larry Garcia M35 Doug Dowling M40 Bill Clark George Nelson Joe Martinez Bill Forsyth M45 H P Reid	22.16 15.05 20.87 18.56 18.95 44.63 45.84 55.42 60.67 5-5 5-3 4-11 4-5 5-2 5-1 4-3 4-9 12-6 22-8 18-11 15-6 19-0 19-5 18-43 14-1 12-83 8-8 37-6 29-0 9.73 7.52 10.26 11.24 10.92 10.64 10.92 10.64 10.92 10.64 10.92 10.64 10.92 10.64 10.92 10.64 10.92 10.64 10.92 10.64 10.92 10.64 10.92 10.64 10.92 10.64 10.92 10.64 10.92 10.64 10.92 10.64 10.92 10.64 10.92 10.64 10.92 10.64 10.92 10.92 10.64 10.92 10.
MSO Charley Miller MS5 Jerry Berry M60 Jack Greenwood M65 J W Pierson 110mH M40 Ross Jensen M45 Jeff Loubet 300mH M50 Charley Miller M60 Jack Greenwood age-division WR M65 Max Goldsmith Frank Bowles High Jump M30 Jeff Bilderbeck M40 Hill Forsyth Larry Garcia M45 H P Reide M50 John Kelly Dan Dearholt Jim Rothrock M55 W Palmer M65 F drawles Hole Vault M45 Jeff Bolich M40 Roer Assink Joel Hargrave M45 Gary Oliphant M50 Rick Schindt J Kelly Jim Rothrock M65 F Howles M75 bit Host Triple Jimp M40 B Forsyth M65 F Brwles Shot Put M30 Jeff Bilderbeck Larry Garcia M35 Doug Dowling M40 Bill Clark George Nelson Joe Martinez Bill Forsyth M45 H P Reid M50 Jim Rothrock	22.16 15.05 20.87 18.56 18.95 44.63 45.84 55.42 60.67 5-5 5-3 4-11 4-5 5-2 5-1 4-3 4-9 4-1 9-9 12-6 22-8 18-11 15-6 19-0 19-5 18-4 11-2-8 18-8 37-6 29-0 9.73 7.52 10.26 11.24 10.39 8.46 13.13
M50 Charley Miller M55 Jerry Berry M60 Jack Greenwood M65 J W Pierson 110mH M40 Ross Jensen M45 Jeff Loubet 300mH H50 Charley Miller M60 Jack Greenwood age-division WR M65 Max Goldsmith Frank Bowles High Jump M30 Jeff Bilderbeck M40 Hill Forsyth Larry Garcia M45 H P Reide M50 John Kelly Dan Dearholt Jim Rothrock M55 W Palmer M65 F Ribwles H06 Vault M45 Jeff Loubet M55 Jerry Donley Long Jump M30 Frod Polich M40 Royer Assink Joel Hargrave M45 Gary Oliphant M50 Rick Schindt J Kelly Jim Rothrock M65 F Howles M75 br Howles M75 br Host Triple Jimp M40 B Forsyth M65 F Browles Shot Put M30 Jeff Bilderbeck Larry Garcia M35 Doug Dowling M40 Bill Clark George Nelson Joe Martinez Bill Forsyth M45 H P Reid M50 Jim Rothrock M55 Wendell Palmer M60 Gene Polk	22.16 15.05 20.87 18.56 18.95 44.63 45.84 55.42 60.67 5-5 5-3 4-11 4-5 5-2 5-1 4-3 4-9 12-6 22-8 18-11 15-6 19-0 19-5 18-4 11-2-8 18-11 12-8 18-8 37-6 29-0 9.73 7.52 10.26 11.24 10.92 10.64 10.19 8.46 13.13 15.77 7.70
M50 Charley Miller M55 Jerry Berry M60 Jack Greenwood M65 J W Pierson 110mH M40 Ross Jensen M45 Jeff Loubet 300mH M50 Charley Miller M60 Jack Greenwood age-division WR M65 Max Goldsmith Frank Bowles High Jump M30 Jeff Bilderbeck M40 Hill Forsyth Larry Garcia M45 H P Reide M50 John Kelly Dan Dearholt Jim Rothrock M55 W Palmer M65 F Erwles Hole Vault M45 Jeff Loubet M55 Jerry Donley Long Jump M30 Fred Polich M40 Kuner Assink Joel Hargrave M45 Cary Oliphant M50 Rick Schindt J Kelly Jim Rothrock M65 F Howles M75 bi Host Triple Jimp M40 B Forsyth M65 F Browles Shot Put M30 Doug Dowling M40 Bill Clark George Nelson Joe Martinez Bill Forsyth M45 H P Reid M50 Jim Rothrock M65 F Browles Shot Put M30 Jeff Bilderbeck Larry Garcia M35 Doug Dowling M40 Bill Clark George Nelson Joe Martinez Bill Forsyth M45 H P Reid M50 Jim Rothrock M55 Wendell Palmer M60 Gene Polk M65 Stan Sadofsky	22.16 15.05 20.87 18.56 18.95 44.63 45.84 55.42 60.67 5-5 5-3 4-11 4-5 5-2 5-1 4-3 4-9 4-1 9-9 12-6 22-8 18-11 15-6 19-0 19-5 18-4 14-1 12-8 18-8 37-6 29-0 9.73 7.52 10.26 11.24 10.92 10.64 10.19 8.46 13.11 15.77 7.70 12.43
M50 Charley Miller M55 Jerry Berry M60 Jack Greenwood M65 J W Pierson 110mH M40 Ross Jensen M45 Jeff Loubet 300mH H50 Charley Miller M60 Jack Greenwood age-division WR M65 Max Goldsmith Frank Bowles High Jump M30 Jeff Bilderbeck M40 Hill Forsyth Larry Garcia M45 H P Reide M50 John Kelly Dan Dearholt Jim Rothrock M55 W Palmer M65 F Rowles Hole Vault M45 Jeff Loubet M55 Jerry Donley Long Jump M30 Frod Polich M40 Rock Schindt Joel Hargrave M45 Gary Oliphant M50 Rick Schindt Jim Rothrock M65 F Howles M75 Eth Host Triple Jimp M40 B Forsyth M65 F Howles M75 Eth Host Triple Jimp M40 B Forsyth M65 F Howles M75 Eth Host Triple Jimp M40 B Forsyth M65 F Howles M75 Eth Host Triple Jimp M40 B Forsyth M65 F Howles M75 Eth Host Triple Jimp M40 Bill Clark George Nelson Joe Martinez Bill Forsyth M45 H P Reid M50 Jim Rothrock M55 Wendell Palmer M60 Gene Polk M65 Stan Sadofsky Frank Bowles M70 Fred Praeger	22.16 15.05 20.87 18.56 18.95 44.63 45.84 55.42 60.67 5-5 5-3 4-11 4-5 5-2 5-1 4-3 4-9 12-6 22-8 18-11 15-6 19-0 19-5 18-43 14-1 12-83 8-8 37-6 29-0 9.73 7.52 10.92 10.64 10.19 8.46 13.11 15.77 7.70 12.43 10.54 8.40
M50 Charley Miller M55 Jerry Berry M60 Jack Greenwood M65 J W Pierson 110mH M40 Ross Jensen M45 Jeff Loubet 300mH M50 Charley Miller M60 Jack Greenwood age-division WR M65 Max Goldsmith Frank Bowles High Jump M30 Jeff Bilderbeck M40 Hill Forsyth Larry Garcia M45 H P Reide M50 John Kelly Dan Dearholt Jim Rothrock M55 W Palmer M65 F Bowles Hole Vault M45 Jeff Loubet M55 Jerry Donley Long Jump M30 Fred Polich M40 Koner Assink Joel Hargrave M45 Gary Oliphant M50 Rick Schindt J Kelly Jim Rothrock M65 F Howles M75 Br Host Triple Jimp M40 B Forsyth M65 F Bowles M75 Br Host Triple Jimp M40 B Forsyth M65 F Bowles M75 Br Howles M75 Doug Dowling M40 Bill Clark George Nelson Joe Martinez Bill Forsyth M45 H P Reid M50 Jim Rothrock M55 Wendell Palmer M60 Gene Polk M65 Stan Sadofsky Frank Bowles M70 Fred Praeger M70 Fred Praeger M70 Fred Praeger	22.16 15.05 20.87 18.56 18.95 44.63 45.84 55.42 60.67 5-5 5-3 4-11 4-5 5-2 5-1 4-3 4-9 4-1 9-9 12-6 22-8 18-11 15-6 19-0 19-5 18-4 11-1 12-8 18-8 37-6 29-0 9.73 7.52 10.26 11.24 10.92 10.64 10.19 8.46 13.13 15.77 7.70 12.43 10.54 8.40 9.45
M50 Charley Miller M55 Jerry Berry M60 Jack Greenwood M65 J W Pierson 110mH M40 Ross Jensen M45 Jeff Loubet 300mH M50 Charley Miller M60 Jack Greenwood age-division WR M65 Max Goldsmith Frank Bowles High Jump M30 Jeff Bilderbeck M40 Hill Forsyth Larry Garcia M45 H P Reide M50 John Kelly Dan Dearholt Jim Rothrock M55 W Palmer M65 F Brwles Hole Vault M45 Jeff Loubet M55 Jerry Donley Lony Jump M30 Frod Polich M40 Romar Assink Joel Hargrave M45 Gary Oliphant M50 Rick Schindt J Kelly Jim Rothrock M65 F Howles M75 Bit Host Triple Jimp M40 B Forsyth M65 F Howles M75 Bit Host Triple Jimp M40 B Forsyth M65 F Howles M75 Bit Host Triple Jimp M40 B Forsyth M65 F Brwles Shot Put M30 Jeff Bilderbeck Larry Garcia M35 Doug Dowling M40 Bill Clark George Nelson Joe Martinez Bill Forsyth M45 H P Reid M50 Jim Rothrock M55 Wendell Palmer M60 Gene Polk M65 Stan Sadofsky Frank Bowles M70 Fred Praeger M75 Ed Bost W35 Barbara Butler W45 Laurie Hothrock	22.16 15.05 20.87 18.56 18.95 44.63 45.84 55.42 60.67 5-5 5-3 4-11 4-5 5-2 5-1 4-3 4-9 4-1 9-9 12-6 22-8 18-11 15-6 19-0 19-5 18-4 14-1 12-8 18-8 37-6 29-0 9.73 7.52 10.26 11.24 10.92 10.64 10.19 8.46 13.13 15.77 7.70 12.43 10.54 8.40 9.45 10.36 8.47
M50 Charley Miller M55 Jerry Berry M60 Jack Greenwood M65 J W Pierson 110mH M40 Ross Jensen M45 Jeff Loubet 300mH H50 Charley Miller M60 Jack Greenwood age-division WR M65 Max Goldsmith Frank Bowles High Jump M30 Jeff Bilderbeck M40 Hill Forsyth Larry Garcia M45 H P Reide M50 John Kelly Dan Dearholt Jim Rothrock M55 W Palmer M65 F Riswles Hole Vault M45 Jeff Loubet M55 Jerry Donley Long Jump M30 Frod Polich M40 Roker Assink Joel Hargrave M45 Gary Oliphant M50 Rick Schindt Jim Rothrock M65 F Howles M75 Erl Host Triple Jump M40 B Forsyth M65 F Bowles Shot Put M30 Jeff Bilderbeck Larry Garcia M35 Doug Dowling M40 B Forsyth M65 F Bowles Shot Put M30 Jeff Bilderbeck Larry Garcia M35 Doug Dowling M40 Bill Clark George Nelson Joe Martinez Bill Forsyth M45 H P Reid M50 Jim Rothrock M55 Wendell Palmer M60 Gene Polk M65 Stan Sadofsky Frank Bowles M70 Fred Praeger M75 Ed Bost W35 Barbara Butler W45 Laurie Rothrock W55 Audrey Dlx	22.16 15.05 20.87 18.56 18.95 44.63 45.84 55.42 60.67 5-5 5-3 4-11 4-5 5-2 5-1 4-3 4-9 12-6 22-8 18-11 15-6 19-0 19-5 18-4 11-2-8 18-11 12-8 18-8 37-6 29-0 9.73 7.52 10.26 11.24 10.92 10.64 10.36 13.13 15.77 7.70 12.43 10.54 8.40 9.45 10.36 8.47 5.64
M50 Charley Miller M55 Jerry Berry M60 Jack Greenwood M65 J W Pierson 110mH M40 Ross Jensen M45 Jeff Loubet 300mH M50 Charley Miller M60 Jack Greenwood age-division WR M65 Max Goldsmith Frank Bowles High Jump M30 Jeff Bilderbeck M40 Hill Forsyth Larry Garcia M45 H P Reide M50 John Kelly Dan Dearholt Jim Rothrock M55 W Palmer M65 F Brwles Hole Vault M45 Jeff Loubet M55 Jerry Donley Lony Jump M30 Frod Polich M40 Romar Assink Joel Hargrave M45 Gary Oliphant M50 Rick Schindt J Kelly Jim Rothrock M65 F Howles M75 Bit Host Triple Jimp M40 B Forsyth M65 F Howles M75 Bit Host Triple Jimp M40 B Forsyth M65 F Howles M75 Bit Host Triple Jimp M40 B Forsyth M65 F Brwles Shot Put M30 Jeff Bilderbeck Larry Garcia M35 Doug Dowling M40 Bill Clark George Nelson Joe Martinez Bill Forsyth M45 H P Reid M50 Jim Rothrock M55 Wendell Palmer M60 Gene Polk M65 Stan Sadofsky Frank Bowles M70 Fred Praeger M75 Ed Bost W35 Barbara Butler W45 Laurie Hothrock	22.16 15.05 20.87 18.56 18.95 44.63 45.84 55.42 60.67 5-5 5-3 4-11 4-5 5-2 5-1 4-3 4-9 4-1 9-9 12-6 22-8 18-11 15-6 19-0 19-5 18-4 14-1 12-8 18-8 37-6 29-0 9.73 7.52 10.26 11.24 10.92 10.64 10.19 8.46 13.11 15.77 7.70 12.43 10.54 8.40 9.45 10.36 8.47 -55

page 42		1
Continued from previous	page	1
Discus M35 Dennis Umshler D Dowling M40 Phil Martinez Bill Clar George Nelson M50 Jim Rothrock M55 Wendell Palmer M60 C Polk M65 £ Sadofsky W35 Larbara Butler W45 Laurie Rothrock	20.26	The state of the s
W55 Sally Polk Andrev Dix Andrew Andrew Bill Forsyth Bill Clark M50 Jim Rothrock M55 Wendell Palmer M60 Gene Polk M70 Jack Pardee Fred Praeger M75 Ed Bost W35 Barbara Butler W40 Laurie Rothrock W55 Sally Polk	22.70 14.23 56.34 37.46 67.76 42.64 24.00 19.04 33.70 35.78 18.6H 23.82 21.96 22.58 24.78 19.04 23.32	
Javelin M30 Jeff Bilderbeck M40 Bill Clark M45 H P Reid Jeff Loubet M50 Jim Rothrock M55 Wendell Palmer M60 Gene Polk M65 Gene Dix M70 Jack Pardee M75 Ei Bost W35 Barbara Bitler W45 Laurie Rothrock W55 Sally Polk W60 Ann Toya	152-4 120-0 136-7 82-4 136-9 132-5 57-2 67-6 67-8 76-6 89-0 61-2 73-5 46-1	M M M M M M M M M M M M M M M M M M M
Pentathlon MJ5 Royer Perkins M40 Bill Forsyth M55 Gordon Albury M65 Lee Hirst Weight Pentathlon M40 B Forsyth Bill Clark Phil Martinez M50 Jim Rothrock M55 W Palmer W35 Barbara Butler W45 Laurie Rothrock W55 Sally Polk	2409 2631 3836 3083 2329 1967 1794 2964 3305 2211 1405 1649	8
Western Regional Northridge, CA July 16 & 17	S	
W61 Shirley Dietderich W57 Magdalena Ruehne W55 Marj Moo e W64 Irene Obera W48 Jeanne Carter W40 Annelies Steekelenbur W55 Carlene Nightingale W32 Cheng-Er Mehmedbaasid W75 Bert Morrow M74 Chia-Tsung Pao W71 Hung Lu Yu W70 Alfred Guidet W68 Robert Hunt W64 Thomas Miller W63 Robert Dorren W62 Barney Phillips W62 Claude Taggart W62 Gene Harte W63 Pobert Natanabe W67 Frank Kishi W66 Diver Mehmedbasich	14.64	1
200 Meter Sprint W/M	HE STA	H

W61 Shirley Dietderich W55 Marj Moore W54 Irene Obera W48 Jeanne Carter W32 Tracey Watts W32 Cheng Er Mehmedbasi W32 Rosalyn Bryant

M68 Chas Mercurio
M68 Robert Hunt
M64 Claude Taggart
M64 Thomas Miller
M62 Gene Harte
M67 Will Robinson
M67 Prank Kishi
M66 Samuel Flory
M66 Diver Mehmedbasich
M66 Juan Pedevilla
M65 Tony Nasralla
M65 Bruce Springbett
M64 Nick Newton

ge	M52 Roger Tsuda M51 Bob Lida	26.04 25.69	
	M51 Ed Oleata M50 Ross Irving	25.74 26.11	
45.75	M47 Mel Brooks M45 Dernis Duffy	23.77 25.06	
35.36	MA3 Joe Perry	22.91 26.29	
34.55 32.47	M4 Frank Little M43 Joe Perry M42 Stan Whitley M41 George Birnbaum M41 Bill Weinstock M41 Russell Rutledge	22.76 27.18	
38.68	M41 Bill Weinstock M41 Russell Rutledge	25.04	
21.22	MOS Earl Bryant	24.85 25.14	
38.38	M38 Glenn Johnson M38 Marion McCoy	23.46 23.29	
20.26	M37 Bob Myers M35 Frank Demby	25.40 25.08	
22,70 14.23	M35 Rick Thoman M35 Mike Black	25.02 23.99	
	M34 Marley Corey M32 Neal Bojko	27.53 26.12	
56.34 37.46	M30 Glen Reid M30 Danny O'Connell	25.40 25.07	1
67.76 42.64	400 Meter Sprint W/M	23.07	
24.00			
33.70	WE: Mary Ames W74 Dorothy Stotsenberg		
35.78 18.68	W54 Irene Obera W48 Jeanne Carter	1:05.87	
23.82	W32 Cheng Er Mehmedbasich W32 Rosalym Bryant	1:11.09	1
22.58	M74 Ed Stotsenberg	1:21.87	
24.78	M62 Robert Watanabe	1:04.74	
23.32	M56 Enver Mehmelbasich	1:06.90	2
1	M55 Tony Nasralla M55 Bruce Springbett M52 Roger Tsuda	59.08 1:01.55	
52-4 20-0	MS1 Bob Lida MS0 Ross Irving	56.35	
36-7	M47 Mel Brooks M49 Phil Cordero	52.52 1:06.49	3
82-4 36-9	M45 Dennis Duffy	53.52	-
32-5	M44 Frank Little M43 Don Parker	51.42	M
57-2 57-6	M42 Stan Whitley M41 Bill Weinstock	49.62 58.09	MM
67-8	M41 Bill Weinstock M37 Jerry Williams M34 Spencer Robinson	57.48 52.02	1
76-6 39-0	M32 Kevin Smith	52.49	
1-2	11		1
73-5 16-1	STATE OF THE	100 C	
1	800 Meter Run W/M	STREET,	100
109 531	MS1 Jeanne Headland	2:43.19	
836	W51 Jeanne Hoagland W49 Betty Simmons	4:25.67	1
083	W39 Jo Ann Douglas W30 Mehmed Basich	4:44.27 2:48.99	4
329	M64 Avery Bryant	2:43.47	-
967 794	M60 Gunnar Linde	2:39.09 2:31.18	I
964	MS8 Jerry Withers MS7 Marsh Haraden	2:36.54 2:26.22	١,
211	M56 Robert Culling M56 Ross Dunton	2:21.79 2:31.40	ľ
649	M56 Lloyd McQuire M55 Johr Harper M53 Pete Richardson	2:32.09	9
	M53 Pete Richardsco M50 Cliff Bedell M50 Ross Irving	2:11.15	T
	M49 Kesley Dwight	2:20.21 2:29.90	4
Mile:	M49 John Cosgrove	2:15.92 2:02.53	-
	M45 George Conen M45 Harvey Franklin M45 Dennis Duffy	2:02.89 2:13.25	s
THE SEC.	M44 George Mason	1:59.52	s
THE ST	M42 Graeme Shirley M41 Searcy Barnett	2:01.35	Si
	MAI DUSELIN MAINN	2:04.45 2:00.24	(1
3.0	MG9 James Gelsomini MG8 Daryl Kacher MG8 Rex Hall	2:03.51	W
34	M38 Rex Hall M35 Nolan Smith	1:57-81	
H. C.	MG2 Neal Boiko	2:11.04	W. I. W.
海点	M32 Randy Bown M30 Mark Cobb	2:28.04	1
il de	M30 Ken Olsen	2:19.61	1
17.81	Part In the State of the State	(Sec.)	4
17.76	1500 Meter Run W/M	FITTE IBE	1
14.96	Floring of the second	September	1
14.64	W51 Jeanne Hoagland	5:53.84	No.
15.79	M70 Ed Stotsenberg M60 Al Escobosa	6:33.21 5:52.64	
18.71	M60 Ginnar Linda	5:17.14 5:53.15	,
14.87	M64 Avery Bryant M58 Jerry Withers M56 Robert Culling	5:48.35 5:00.82	Ĭ
15.17	MS2 Dan Ries M46 William Waight	5:02.61 4:53.01	
14.21	M45 Mike Mahler M44 Tom Tomlinson	4:36.48	24000
14.52	M42 Jim Hampton M39 James Gelsomini	4:07.53 4:18.64	
13.12	M35 Nolan Smith MG4 John Hall	4:03.73	
14.46	M34 Gregory Lash M32 Randy Bown	4:39.36 5:24.46	
1	M30 Robert Radnoti 5000 Meter Run W/M	4:05.73	
36 00	JOOU RECEI RUN W/M	To the State of	
36.80	W40 Susan Ward	24:55.9	
27.67	M60 Gunnar Linde	20:50.5	
29.70 31.54	MS9 Patrick Devine MS5 Schultz Mec	18:08.6 20:32.0	
26.42	M48 James McDiarmid M44 Michael Figueroa	18:52.2 16:49.3	
30.32 29.53	M35 Dave Hunter M35 Dan McKenna	15:59.5 16:01.2	L
29.74	M32 Randy Bown M30 Nuberto Avila	21:19.8 15:58.5	×
27.52 27.37	80 Meter Hurdles W/M		W
28.52		KUN T	H
	and the second s		
28.00	W53 Christel Miller W40 Annelies Steekelenb	15.6 urg 13.7	M
28.00		urg 13.7	

Natio	nal M	asters News
100 Meter Hurdles (M)	1 . 6	Triple Jump K/1
MG Debart Bust	18 67	W57 Magdalena Kuehno
M68 Robert Hunt M61 Ted Ensslin M56 Dave Douglass	20.80	M76 Art Vesco
MS3 Jerry Stanners MS1 Ed Oleata	17.88 16.92	M73 John Demski
110 Meter High Hurdles (M)	M68 Chas Mercurio M65 Jim Johnson M56 Dave Jackson
M45 Theo Viltz	15.81	M55 Tony Nasralla M50 Alvin Henry M46 Mike Wilhite
M45 Theo Viltz M45 Larry Sallenger M44 Cornelius McCormick M41 Richard Katus M42 Pred Johnson	16.99	M40 Milan Tiff M39 Joel Whitfield
M41 Richard Katus M42 Pred Johnson M33 Rossevelt Wells	16.16	MJ5 Robertson Gorden
300 Meter Intermedate Hu	rdles (M)	Shot Put W/M
M70 Alfred Guidet	55.39	W35 Janet Wilson
M68 Robert Hunt M63 Wayne Ambrose	53.76 57.45	M81 Burt DeGroot
M62 Robert Watanabe	PROF	M76 Art Vesco M75 James York
400 Meter Intermedate Hui MS7 Will Robinson R66 Dave Douglass MS5 Tony Nasralla MS1 Ed Oleata MS5 Russell Acea MS4 David Hoover MS4 John Kirkpatrick MS3 Andrew Hecker 2000 Meter Steeple Chase ()	rdles (M)	M70 Dan Aldrich M70 Jerry Siefert
MS7 Will Robinson	47.57	M68 A.U. Ricciardi M64 Bill Bangert
MSS Tony Nasralla	52.48 49.99	M65 Tony Lombardi M61 Michael Orlich
M35 Russell Acea	58.09	MS8 Jerry Wojcik
M34 John Kirkpatrick M33 Andrew Hecker	56.98	M54 Dennis Rietz
2000 Meter Steeple Chase (4)	MS2 Hal Smith MS1 James Hart
M64 Avery Bryant	9:06.23	M50 Allan Brown M49 John White
造成性。如何不是		M39 Mike Deller M38 Gary Kelmenson M35 Bill Pendleton
3000 Meter Steeple Chase (M	1)	M35 Bill Pendleton M35 Russ Reabold
MS4 Ted Oviatt M49 John Cosgrove M39 Roger Perkins	14:04.95	Discus Thorw W/M
M39 Roger Perkins M35 Don Robinson	12:25.73 12:55.99 11:59.21	W61 Shirley Dietder
And the second of		W53 Christel Miller W35 Janet Wilson
4 X 100 Meter Relays	100	M81 Burt DeGroot
L.A Valley A.C.	55.19	M75 James York M70 Dan Aldrich
(Ambrose, Phillips, Harte, W	A CONTRACTOR	M69 Jim Sullenger M68 A.U. Ricciardi M68 Bob Stone
So. Cal. Striders (Bustamonte, Cosgrove, Cobb	,Viltz)	M64 Bill Bangert M61 Michael Orlich
San Francisco T.C.	47.21	M61 Del Pickarts M59 Harry Hawke
(Bryant, Denby, O'Connell, T 4 X 200 Meter Relays	noman)	M58 Jerry Wojcik M56 Dave Douglass
L.A. Valley A.C. (60-69)	Hart St	M54 Donnis Rietz M52 Hal Smith
(Taggart, Harte, Ambrose, Wat	anabe)	7 M51 James Hart M50 Bob Humphreys M50 Allan Brown
L.A. Valley A.C. (40-49) (Duffy, Parker, Birnbaum, Litt	1:38.3	M49 John White
San Francisco T.C. (30-39) (Bryant, Denby, O'Connell, Tho	1 - 38 08	M40 Frank Reilly
Team Patriots USA (30-39)	1.27 11	M39 Mike Diller M38 Dennis Umshler M38 Gary Kelmenson
(Kirkpatrick, Johnson, Willia 4 X 400 Meter Relays	ms , McCoy)	M35 Russ Reabold M32 Tim Werner
The second secon	BID PK	
So. Cal. Striders (50-59) So. Cal. Striders (40-49)	5:13.01	Hammer Throw W/M
San Francisco T.C. (30-39)	THE COL	M76 Art Vesco M75 James York
(Bryant, Denby, O'Connell, Tho		M70 Dan Aldrich M68 A.U. Ricciardi
West Valley T.C.(B) (30-39)	3:47.11	M68 Bob Stone M65 Thomas DeVaughn
(9)		M65 Bill Bangert M62 Emson Grimm
1	9	M58 Jerry Wojcik M56 Dave Douglas M50 James Hart
	ede acus	M50 Bob Humphreys
High Jump W/M	· Hotel !	M49 John White M48 Abe Sheinker M46 Lloyd Higgins
	4114	M39 Mike Deller M38 Gary Kelmenson
W54 Christel Miller W40 Annelies Steekelenburg	4.4.	Javelin Throw W/M
M76 Carol Johnston M65 Jim Johnson	3'7" 4'1"	W61 Shirley Dietder
M63 Robert Dorren M54 Nick Newton	3'9"	MS3 Christel Miller W34 Sheila Carpenter
M53 Jerry Stanners -M46 Mike Wilhite M41 George Birnbaum	4'10"	M76 Art Verco
M40 Charlie Rader M36 Joe McLean	6'2"	M75 James York M70 Jerry Siefert
Pole Vault W/M		M68 Bob Stone M68 A.U. Ricciardi
M76 Carol Johnston	8.6-	M65 Tony Lombardi M61 Del Pickarts M68 Jerry Wojcik
M71 Jim Vernon M68 A.U. Ricciardi	7'6"	MSS Chuck Coutts MS2 Hal Smith
M65 Thomas DeVaughn M65 Jim Johnson	9.0-	MSO Larry Stuart MSO Dennis Rietz
M56 Dave Douglas M53 Jerry Stanners M52 Hal Smith	8.6. 8.6.	M46 H. Kelsey M45 Michael Woodward
M51 Ed Oleata M50 Gary Miller	11'0"	M43 Richard Selby M40 Warren Wilke M40 Steve Jarvis
M45 David Baumsteiger M45 Jim Evanson	10.6.	M40 Richard Rook M39 Ron Rook
M39 Gordon Robertson	9'0"	M38 Joseph Greenberg
M37 Greg Hull M32 Tim Werner	14'0"	*Pentathlon 200 Met
Long Jump W/M	ST ST	MO For Co.
W54 Irene Obera W32 Cheng Er Mehmedbasich	14'2 3/4" 12.8 1/2	M80 Ken Carnine M68 A.U. Riccardi M62 Jock Jacoy
M68 Chas Mercurio	12'3 1/4"	MSS Ed Martin
M68 A.U. Recciardi M52 Roger Tsuda	11'11 3/1	M44 Cornelius McCorn
M51 Joe Iseri M39 Gordon Robertson M36 John Kuechle	17'1 1/4"	MAD Prook Daille
M35 Mike Black	18.6 1/4- 18.6 1/4- 16, 10-	M37 Marcel Lacroix M30 Bernard Wooten
	44.00	and the second second

els News			
riple Jump K/1		*Pentathlon 1500 Meter*	
The same of the	24		8:02.9
57 Magdalena Kuehne	7.86	M80 Ken Carnine M68 A.U. Riccardi	DNF
76 Art Vesco	5.69	M80 Ken Carnine M68 A.U. Riccardi M62 Jack Jacoy M55 Ed Martin	6:22.1
68 Chas Mercurio	8.41	M48 Robert Jones	5:57.7
56 Dave Jackson	12.35	M41 Bill Sevilla	6:4:.6
75 Magdalena Kuehne 1276 Art Vesco 77 John Demski 68 Chas Mercurio 65 Jim Johnson 65 Dave Jackson 65 Tony Nasralla 90 Alvin Henry 46 Mike Wilhite 40 Milan Tiff 91 Joel Whitfield 15 Robertson Gorden	9.53	M62 Jack Jacoy M65 Ed Martin M88 Robert Jones M44 Cornelius McCormick M41 Bill Sevilla M40 Frank Reilly M39 Ron Rook M37 Marcel Lacroix M30 Bernard Wooten	5:00.2
46 Mike Wilhite	9.49	M37 Marcel Lacroix M30 Bernard Wooten	4:56.6
39 Joel Whitfield	11.73	*Pentathlon Long Jump*	
or Accertison Gorden	10.35		1
not Put W/M			2.79
		M71 Hung Yu M68 A.U. Riccardi	3.75 4.29
35 Janet Wilson	9.56	M62 Jock Jacoy M55 Ed Martin M48 Robert Jones M44 Cornelius McCormick M41 Bill Sevilla M40 Frank Reilly M39 Ron Rook M37 Marcel Lacroix M30 Bernard Wooten *Pentathlon Discus Throw* M80 Ken Carmine M68 A.U. Riccardi M62 Jock Jacoy M55 Ed Martin M48 Robert Jones M44 Cornelius McCormick M41 Bill Sevilla M40 Frank Reilly M39 Ron Rook M37 Marcel Lacroix M30 Bernard Wooten *Pentatnion Javelin Throw*	4.74
81 Burt DeGroot 76 Art Vesco	8.43 7.86	M44 Cornelius McCormick	5.02
75 James York	10.24	M41 Bill Sevilla M40 Frank Reilly	5.58
70 Jerry Siefert	11.40	M39 Ron Rook M37 Marcel Lacroix	4.65
68 A.U. Ricciardi	8.74	M30 Bernard Wooten	4.91
64 Bill Bangert 65 Tony Lombardi	8.60	*Pentathlon Discus Throw*	
61 Michael Orlich 59 Harry Hawke	13.05	A CONTRACTOR OF THE PARTY OF TH	
58 Jerry Wojcik	8.33	M80 Ken Carnine M68 A.U. Riccardi	30.98
54 Dennis Rietz	12.49	M62 Jock Jacoy M55 Ed Martin	26.22 32.68
52 Hal Smith	14.14	M48 Robert Jones	21.74
50 Allan Brown	10.35	M41 Bill Sevilla	27.34
19 John White 39 Mike Deller	9.97	M40 Frank Reilly M39 Ron Rook	22.94
38 Gary Kelmenson	10.82	M37 Marcel Lacroix	20.82
35 Russ Reabold	13.32	MOU Bethard Moores	1 .01
Discus Thorw W/M	4-11	*Pentatnion Javelin Throw	A SEAL
	Sec.	M80 Ken Carnine	25.72
61 Shirley Dietderich	20.14	M71 Hung Yu M68 A.U. Riccardi M62 Jock Jacoy M55 Ed Martin M48 Robert Jones	DNF 27 16
73 Christel Miller 73 Janet Wilson	23.76 40.78	M62 Jock Jacoy	29.32
481 Burt DeGroot	25.48	MAS Robert Jones	31.84
170 Dan Aldrich	42.16	M44 Cornelius McCormick M41 Bill Sevilla	44.92 31.64
169 Jim Sullenger 168 A.U. Ricciardi	29.80	M40 Frank Reilly	51.74
168 Bob Stone	36.24	M37 Marcel Lacroix	29.68
61 Michael Orlich	37.66	MUU Bernard Wooten	20.74
159 Harry Hawke	44.10	*Pentathlon Scores*	HELE TOS
158 Jerry Wojcik 156 Dave Douglass	25.00 29.66	M80 Ken Carnine	3869
54 Dennis Rietz	37.78	M68 A.U. Riccardi M62 Jock Jacoy	3118
51 James Hart	42.48	M55 Ed Martin M48 Robert Jones	1727
50 Allan Brown	41.52	M80 Ken Carrine M71 Hung Yu M68 A.U. Riccardi M62 Jock Jacoy M55 Ed Martin M48 Robert Jones M44 Cornelius McCormick M41 Bill Sevilla M40 Frank Reilly M39 Ron Rook M37 Marcel Lacroix M30 Bernard Wooten *Pentathlon Scores* M80 Ken Carnine M68 A.U. Riccardi M62 Jock Jacoy M55 Ed Martin M48 Robert Jones M44 Cornelius McCormick M41 Bill Sevilla M40 Frank Reilly	2146 1197
46 Lloyd Higgins	51.12	M40 Frank Reilly M39 Ron Rook	2499
40 Allan Brown 449 John White 46 Lloyd Higgins 45 Michael Woodward 40 Frank Reilly 39 Mike Diller 38 Gary Kelmenson 35 Russ Reabold 32 Tim Werner	47.74	M37 Marcel Lacroix M30 Bernard Wooten	1485
38 Dennis Umshler	40.68	Poor section of mooden	1707
38 Gary Kelmenson 35 Russ Reabold	32.86	SK Track Walk W/M	
32 Tim Werner	34.62	THE STREET	4350
lammer Throw W/M	12	W65-69 Rose Kash W60-64 Collie Greene W55-59 Sandra Johnson W50-54 Sheila Smith W50-54 Jill Latham	36:40
Editer Title Wild		W55-59 Sandra Johnson W50-54 Sheila Smith	33:26
776 Art Vesco	28.58	W50-54 Sheila Smith W50-54 Jill Latham W45-49 Joann Nedelco	32:53
776 Art Vesco 175 James York 170 Dan Aldrich	31.14	W45-49 Joann Nedelco W45-49 Virginia Scales W45-49 Espie Lassanyi W45-49 Helen Smith	28:41
776 Art Vesco 775 James York 770 Dan Aldrich 688 A.U. Ricciardi 688 Bob Stone 655 Bhll Bangert 652 Enson Grim 658 Derry Wojcik 556 Dave Douglas 550 James Hart 550 Bob Humphreys 49 John White 48 Abe Sheinker 484 Lioyd Higgins 39 Mike Deller 38 Gary Kelmenson	28.42	W45-49 Helen Smith	35:12
65 Thomas DeVaughn	31.42	W40-44 Donna Conningham W30-34 Joan Smith	30:45
62 Emson Grim	13.94	M80-84 Ches Unruh	40:00
56 Dave Douglas	38.76	M60-64 John Burns	31:03
50 James Hart . 50 Bob Humphreys	37.58	M80-84 Ches thruh M60-64 John Burns M55-59 John Kelly M55-59 Joe Weston M55-59 Tom Hodgin M50-54 Richard Oliver M50-54 Al Brumer M50-54 Robert Meador M50-54 Carl Meador M50-54 Dave Snyder	32:15
49 John White	29.94	M50-59 Tom Hodgin M50-54 Richard Oliver	35:55
46 Lloyd Higgins	45.88	M50-54 Al Brumer M50-54 Robert Meador	27:43
38 Gary Kelmenson	45.28	MSO-54 Carl Meador M45-49 Jesus Orendain	28:30
Vavelin Throw W/M		M45-49 Dave Snyder M45-49 Wayne Wurzburger M45-49 Don Ruchmond	28:12
		M45-49 Don Richmond	31:20
61 Shirley Dietderich	19.58	20k Track Walk W/M	E PT 100
63 Christel Miller 34 Sheila Carpenter	45.60		1
		W60-64 Collie Greene W50-54 Jill Latham W45-49 Virginia Scales W40-44 Linda Kroesen W30-34 Joan Smith	2:33:42
76 Art Verco 75 James York 70 Jerry Siefert	17.66	W50-54 Jill Latham W45-49 Virginia Scales	2:15:54
68 Bob Stone	29.54	W40-44 Linda Kroesen	2:26:34
65 Tony Lombardi	37.12	HISO-S4 SOME MITCH	2:20:25
58 Jerry Wojcik	31.00	M50-54 Richard Oliver M50-54 Carl Acosta	1:58:08
55 Chuck Coutts 52 Hal Smith	34.88	MSO-54 Robert Meador M45-49 Jim Coots	2:08:15
50 Larry Stuart	58.78	M45-49 Dave Snyder	1:59:55
46 H. Kelsey	48.16	mo-to kayne wit zourger	2:1/:4/
43 Richard Selby	51.40	The state of the s	1
40 Steve Jarvis	59.12 56.08	Northern California	-
40 Richard Rook 39 Ron Rook	39.10 40.06	Berkeley CA July 20	0 300
38 Joseph Greenberg	60.60	M60-64 Collie Greene M90-54 Jil Latham M45-49 Virginin Scales M40-44 Linda Kroesen M30-34 Joan Smith M50-54 Richard Oliver M50-54 Carl Acosta M50-54 Carl Acosta M50-54 Robert Heador M45-49 Jim Coots M45-49 Jim Coots M45-49 Dave Snyder M45-49 Mayne Marzburger Northern California Seniors Classic Berkeley, CA July 30	10 -2
	1	M30 Lee Pope	
Pentathlon 200 Meter	+ . 4. T.	ven cook	11.3
80 Ken Carnine	35.5	M35 Earl Bryant	T
480 Ken Carnine 468 A.U. Riccardi 462 Jock Jacoy 455 Ed Martin	36.1	Morice Vallentine Frank Demby Rick Thoman Gary Schmidt	12.0
	29.0	Rick Thoman	12.2
	26.1	MAO To- 433	12.5
M44 Cornelius McCormick 441 Bill Sevilla 440 Frank Reilly 69 Ron Rook	35.5 36.1 29.1 29.0 26.1 27.1 30.0 25.0	M45 Martyn Adar-	11.6
G9 Ron Rook G7 Marcel Lacroix	29.3	M45 Martyn Adamson	12.3
00 Bernard Wooten	26.0	Marvin Smoller	13.0
The state of the s	12	· Use Training	and a little of

The same	Bruce Springbett 11.9 Marion Sanchez 12.3	
8:02.9 DNF	Dick Marlin 12.8	
6:22.1 6:24.9	E. Mehmedbasich 14.0	
5:57.7 6:01.8	M65 Bill Toaspern 15.9 Sam Hoover 17.3 Jim Stephenson 19.7	
6:4:.6 Draf	Jim Stephenson 19.7	
5:00.2 5:23.8	M70 John Satti 15.5	
4:56.6	M75 Harry Koppel 14.4 Les Holmquist 18.3	
199	130 Becky Post 14.1	
2.79	E45 Nadine O'Connor 14.3	
3.75	#50 Irene Obera 13.6	
4.29	#55 Marj. Moore 17.1	
4.94 5.02	M65 Els Tuinzing 17.5 Molly Monheit 18.5 Ruth Talley 20.7	
3.34 5.58	Molly Monheit 18.5 Ruth Talley 20.7 Diana Smith 20.9	
4.65	200	
4.91	The second secon	
1	M30 Lee Pope 22.5 Jomes Weems 23.0 John Kirapatrick 25.1	
26.60	Duane Isham 25.1	
30.98	William Smith 26.1 M35 Earl Bryant 24.8	
32.68 21.74	Frank Demby 24.8 Rick Thoman 25.1	
35.00 27.34	Charl. Missouri 25.3	
46.66 22.94	Nax Noe cle 25.4 M40 Natt Pruitt 22.8	
20.82	Geo. W. Scith 24.2	
20.74	Tom Allen 24.2 Baldwin Fergeson 24.9	
ov*	Tony Quintero 29.3	
25.72	M45 Kartyn Adamson 23.9 M50 Roger Tsuda 25.7	
DNF 27.36	1'55 Bruce Springhett 25 2	
29.32 37.74	Karion Sanchez 25.4 Ed Hanougian 27.6	
31.84 44.92	S. Menmedbasich 20.7	
31.64 51.74	M65 Chuck Mercurio 30.9 Walter Dahlin 31.1	
43.18	Bill Toaspern 33.7	
29.68 26.74	H60 Lee Sorenson 30.6	
A 100	M75 Harry Koppel 30.0	
3869	#30 Becky Post 29.6	
2131 3118	Ch. Mehmedbasich 32.2 W.45 Nadine O'Conner 29.8	
1727	W50 Irene Obera 27.9	
2146 1197	W55 Marge Moore 260 Shirley Dietderich	
2499	#65 Molly Monheit	
1485 1989	Diana Smith	
ers action	400 M35 Max Naegele 57.4	
con Control	M40 Mett Pruitt 51.0	
36:40	Geo is Smith 51.6 Drew Stevick 58.6	i
32:41 33:26	MIS Martyn Adamson 53.1	
30:22 32:53	Dennis Duffy 54.6 M50 Marvin Smoller 61.7	
26:37 28:41	Jack Hill 62.6	ì
33:31 35:12	M55 Bernie Stevens 64.5 E. Mehmedbasich 64.8	
30:45	M60 Lee Sorenson 69.1	
40:00	K70 Jerome Lopes 79.6	
31:03 27e36	.30 Ch. Mehmedbasich 71.9	
32:15 35:55	59 Irene Obera 69.1 55 Els Tuinzing 85.5	
26:57 27:43	800	
27:45 28:30	K30 Duane Isham 2:03.1	
27:33 28:12	M35 Robert Park 2:02.0	
29:15 31:20	M40 George Mason 1:59.4 Ron Jensen 1:59.4 Steve Ferraz 2:02.1	
100 pr (50)	Geo 3 Smith 2:04.8	
THE REAL PROPERTY.	Hichael Ackley 2:09.5 John Aldridge 2:09.6	
2:33:42	M50 Pete Richarison 2:09.6	
2:15:54 2:22:35 2:26:34	Jack Hill 2:37.1	
2:20:25	M55 Lloyd McGuire 2:40.2 Bernie Stevens 2:45.6	
1:58:08	John Gregson 2:54.1 K65 Don Eilgus 3:01.5	
2:08:15	K65 Don Ellgus 3:01.5 K70 Bill Van Fleet 3:04.9	
1:55:14	M50 Sid Mudden 3:57.2	
2:17:47	30 Ch Mehmedbasich 2:46.1	
1 15	1500	
nia	M35 Daryl Katcher 4:19.3 George Green 4:22.4	
30	Leanardo Stoute 5:30.1	
m 50	M40 Wayne Douglas 4:26.3 Jime McMillen 4:35.4	
11.3	Jime McMillen 4:35.4 Michael Green 4:35.3 Mal Scotchler 4:56.1	
11.9	M45 Kichael Holbrook 4:14 5	
ne 12.0	Steve Schumacher 4:48.3	
12.1	M50 Pete Richardson 4:47.2 Don Martin 4:53.2	
12.5	Jack Hill 5:37.0	
11.6	W(5 5	
12.2	Carl Reiterman 7:36.2	
13.01	Continued on next page	
700	A STATE OF THE PARTY OF THE PAR	

Re 14

H3

N5

MS M6 M6

Po1 M35 M40

N65 M70

K30

K35

H50

M60 M65

M70

H7

15 B5

National Masters News

The state of the s		Trational IVI	asters ivews				page 10
Continued from previous page	Triple Jump	H-45 MOPIOIA, HAROLD 11.90	*100 KETERS* TIKE			*SEOTPUT*	DIST
	M30 Ric. Quilantang 35-7.5	JENSEN, RON 12.25 FUCKETT, JIN 12.45	W-JO SEELET, CATEREISE 2:30		16.69	V-45 ECCLURG, JAN	32, 10,
M70 Bill Van Fleet 6:36.1	Jim Scileny 22-3.75	PUCTETT, JIN 12.45 TRIBLINAN, JOB 12.46	RUSSELL, MARY 2:30		16.25	CILHORE, CARKES	24' 04'
MEO Sid Madden 7:50.7	M35 Maur. Valentine 35-2	TANCEEDI, DESSIS 12.52	W-35 BOLKSTROM, EATET 2:30 W-40 BALLARD, BARBARA 2:41		1111	SISLEY, BECEY	20. 02.
	M40 James Hollister 35-1.25	TORQUATO, BHIL 12.66	T-45 ELOPFER, JOAN 3:11	W 11 ****** ****	19.53	M-30 OSBORE, BEETT	16, 91,
W50 Vicki Bigelow 5:23.3 Heidi Skaten 5:30.1	M65 Jim Johnson 29-8 Chuck Mercurio 27-10	BEI, DICE 12.85	V-55 HCCHESHET, MARCIA 3:30	DE122200 444	21.54	VALLEY, TOST	31' 67"
Weo Kit Pickles 7:06.6	M70 John Satt1 22-3	JOESSON, LARRY 16.49	V-60 LESSAED, LOIS 4:50	W /A WILLE SHEEL	21.81	H-35 TELLER, BIC	31' 00'
7000	11/0 00dd Settl 22-3	M-50 MILLER, ROPERT 12.14	W-80 SALISBURY, MARILLA 6:31	.701	Acres 1	N-40 CEAPIN, CRUCK	24. 01.
3000	Shot Put	HOFFHAN, J. C. 12.82	N-30 CUSTAFSON, CREC 1:5	777 881817 88	TIPE	H-45 JERZOR, JERET	31, 16,
M40 Ramsey Thomas 9:30.4 Michael Green 9:51.2	N30 Rich Gorbet 14.90	GRAVES, RAT 12.97	N-35 VALIMIT, CORDOR 1:50		1:07.65	Bill, III	31, 96,
Paul Scotchler 10:36.4	Jim Scileny 7.76	CREVE, JOHN 13.12	BIEBEPT, JIN 2:01		0-15	VEITE, TROKAS	33' 80"
M50 Ken Allen 11:34.3	M35 Gary Schmidt 12.02	STEPAN, PAUL 13.15 BANKISTER, BOB 13.26	BUBL, BOBERT 2:0	AT A CONTRACT OF THE PARTY OF T	TIME	M-50 SHART, DOUG	13, 10,
James Jacobs 11:37.1	N40 Mike Holzgang 10.84	SCHLERITI, JIH 13.58	PREEMAS. PAUL 2:2		1:01.42	SALIEC, BEIL	35' 07"
M55 Dave Stevenson 10:57.8 Ed Nooney 11:45.5	M45 Rich Hotchkiss 11.58 Al Ferreira 9.40	H-55 POPPELL, JOHN 12.80	DIEMERN'", ROS 2:2		1:01.54	STEPAN, PAUL	31' 62'
John Gresson 11:55.2	N50 Jim Hart 13.57	BITT, BAROLD 12.91	N-40 TUCKER, RICELED 1:59		1:01.26	CURSET, BORRIS	30, 02,
M60 Boyce Jacques 10:55.2 Rex Dietderich 14:06.4	Robert Beedle 11.11	PISCEE, JACK 11.14	MADDERON, JAER 2:01		1:14.21	K-55 PLASERTY, BOB	39' 66"
Don Pickett Do	M60 Mike Orlich 12.77	COT, JACE 13.23	ADDERSON, BAY 2:1		1:22.31	ELALD, PAUL	12' 66'
	Jerry Silsdorf 9.39	APRENUE, ART 11.31	TISOR, BOBZET 2:20		1:02.45	BUTLER, JAMES	31, 62,
M65 Don Wilgus 13:32.2 Carl Reiterman 15:55.0	M65 M. Quinto 10.34 Hy Booth 9.44	4-60 BORNCOD, TON 14.38	H-45 O'ROURER, DES 2:1"		AND THE PARTY	COT, JACE	29' 83'
M70 Eill Van Fleet 13:32.6		N-65 BEODSON, BILL 13.94	VALDROP, CART 2:30	130 40000104	THE PARTY OF	K-68 BILLIMS, EMTET	42' 83"
Tertius Chaniler DNF	M70 Hal Cronkhite 9.99 Dick Mack 7.98	MADDEN, JIN 14.69	BTAN, BOBERT 2:4	W. SE TICE AIRAS	10:31.98	BOLLLED, JIM	(5, .7,
W40 Laurie Binder 9:53.9	175 Jim York 9.16	H-76 SATTI, JOHN 15.65	M-50 ODDIO, STEPEER 2:10	1 10001 0000	12:44.29	CIUCCI, TAID	33, 96,
#60 Kit Pickles 14:29.1	::40 Rosie Ferreira 5.77	H-75 SEIBEOSET, BARE 10.65 H-80 TROPER, LEV 27.97	BANTISTER, BOB 2:15	H. AR SCRIPT OF WATERWAY	12:29.51	H-65 BIBAS, JIN H-75 BESSON, JOHN	33, 66,
1:65 Jaclyn Caselli 13:37.1	#50 Barbara Racine 7.48	ALTERNATION OF THE PARTY OF	CORDY, CLIFF 2:21	H-CC MPD413 1088	11:54.47	JOSLIE, LEGE	33. 62.
200 11:41	#65 Ricki Corvello 5.75		BUCRES, BILL 2:2	.81	The same of the sa	E-80 SALISBURT, TARL	34. 18.
300 Hurdles	And the state of the state of the state of	*200 HETERS* TIME	OCDES, EES 2:20	*BICE JUNEP	PIST	H-85 CRAIR, PURLL	53, 86,
M55 Marion Sanchez 49.1 Lill Robinson 50.9	Discus	V-30 SEELET, CATERIER 26.84	H-55 MILLER, BALPH 2:11	real way salama, salat	6, 03,		
Larry Pullington 56.4	M30 Rich Gorbet 38.68 Jim Scileny 23.50	BIRCE, DAVE 30.15	EASE, DOS 2:37	A.43 SI PRI' BREET	4, 90.,	No.	14.
400 Hurdles	M35 Gary Schmidt 36.14	W-35 PARSTER-CILLER, PRINT 27.15° W-40 NUIRAY, PAMELA 33.16	H-60 MCCBESBET, BILL 2:35	29 BEILHAR, SIRVE	6. 00.	*DISCUS*	DIST
M30 James Weems 56.2	Alan Hunken 30.90	V-45 MCCLURG, JAM 20.71*	72173CB, LES 2:39	N-40 ROBERTS. HARRISON	5' 81'1	V 45 SISLET, BECET	62, 81,
John Kirkpatrick 56.9	M45 Dick Hotchkiss 39.56	SCHLEVITZ, BOSE 34.95	1-70 BULELET, DAI 2:31	STEPHILE, JOE	4' 10"	CILBORE, CAPRES	22, 01,
100 High Hurdles ind (Fided)	M50 Jim Hart 46.18	GILHORE, CARNES 38.86	Fire the man of the state of the	H-45 MEREN, HICEME	5' 86"	B-50 TRIBLINAL, MARTI	51' 67'
M50 Jerry Stanners 17.4w	M55 S. Orlich 27.14	W-50 TRIBLIAN, MARTI 34.29	PISOD METERS! TIME	JOESSON, JOE	(, 10,	H-30 CARLIBE, DEEDIS	131, 03,
Steve Richmond 20.0₩ M55 Marion Senchez 19.3₩	M60 Mike Orlich 35.40	8-70 CRAIS, 18838 53.23	W-30 BUSSELL, HART 5:0		1. 00.	058081, 25277	122' 02'
M55 Marion Senchez 19.3w Larry Fullington 21.6w	Jack Morrill 27.72	W-80 SALISBURY, MAZILLA 77:46'	W-40 BALLARD, BAEBARA 5:2		3' 05"	VALLET, TOBT	11, 16,
The state of the s	Jerry Silsdorf 24.82	M-30 CARLINE, DENNIS 23.39 BACKEIRR, DAVE 23.72	MCLELLAND, JAME 5:2		5' 00"	H-40 CBAPIB, CEUCE	147, 06.4
M30 James "eems "14.6W	M65 Hy Booth 39.54 Cuinto Herlo 33.0	M-35 BROWN, STEVE 25.15	V-45 RUDDER, RITA 6:0		4, 03,	BORERTS, EARRISON	93, 91,
william Smith	H. Huseny 32.16	N-40 TAMANI, SAINONI 23.56	FOLD, DOROTET 11:1		4, 02,	N-45 BEINE, EEN	115, 03,
M35 Ed Baskauskas Gary Schmidt	Alden Bryant 28.08	BORTON, JOHN 24.63	W-55 MEARS, SUSAN 6.4 W-80 SALISBURY, MARILLA 12:4		1, 03.	JERSON, JERRY	103, 10.
M40 Fred Johnston	M70 Hal Cronkhite 26.50 Dick Nack 23.06	PINAFD, RON 25.55 VAUGHU, DAN 26.03	M-30 GUSTAFSON, GREG 3:58	CAR BUILD CONTRACT CONTRACT CONTRACT	3' 09"	TOBORASUE, JACE	92' 05"
James Hollister	Oiva Nurmela 22.48	SBIELDS, DAVID 26.72	PETERSOE, RICE 4:19		3' 09"	ABILE LEGRY?	12, 03,
for the property of	150 Birbara Ricine 20.66	DUBCAN, J'TE 21.45	N-35 TUNASONIS, RCGER 4:04		4, 01,	H-50 SILING, HEIL	137' 06"
Relays	w60 Shirl. Dietderich 20.54	M-45 MORIOTA, BAROLD 23.56	WALIADT, GORDON 4:12 BIRBERT, JIN 4:13		3' 01"	M-55 PLACERTY, BORRIS	103' 06'
4 X 100	Ruth Talley 13.90	JENSEN, RON 24.59	LANG, BRUCE 4:17		4. 01.	BUTLER. JAKES	11, 01,
M40-49 "est Valley 50.1 T.C.	to 3 little that the beautiful and the state of	TRIBLINAN, JOR 25.20 TORQUATO, ENIL 25.84	GRORGE, ARCHIE 4:20	49 N-75 JOSLIE, LEGE	3' 07*	H-60 BILLIAMS, BARVET	120' 07"
ALERS TO THE	Hammer M45 Joe Orsini 30.92	PUCKETT, JIN 26.01	N-40 VILLIAMS, BOB 4:17	SOLUTION AND THE SECOND	J. Has	CHURCE, WARD	97' 08'
4 X 200	M50 Jim Hart 37.80	ERI, DICE 26.41	NADDERON, JAKE 4:20	SE POLE VAULT	DIST	H-65 KINAR, JIN	108, 01,
M30-39 IDN's 1.34.8 S.F. TC 1.38.8	The same that the state of the same and the same to the same and the s	PENDRICS, BYRON 26.13	WIITALA, MARC 4:27.	37 H-35 JONES, STU	14' 00'	ATERETOS, BOT	65, 11.
M40-49 S.B. Artists 1.41.1	M60 Jack Morrill 29.48	N-SO MILLER, ROBERT 25.03 ROFFMAN, J. C. 25.58	AUDERSON, BAY 4:36	N 18 WIRAS WIFE	14, 00.1	N-75 JOSLIE, LEGE	104, 04,
The said the said is the said	M75 Jin York 32.06	STEPAN, PAUL 26.64	TISOR, ROBERT 5:01		11, 06,	BECSON, JOHN	89, 01,
High Jump	M80 Bob Ulsh 25.22	CREVE, JOHN 26.68	N-45 SBATTUCE, ED 4:28. O'ROURER, DES 4:40.		12' 06"	MOR, PAT M-80 SALISBURY, BARL	69' 06"
M35 Ed Baskauskas 5-10	Javelin	SCELEVITE, JIM 27.36	BEDDAVAT, CART 4:57.		1. 00.	1-45 CRASE, BUELL	64, 01.
Jay Johnson 5-2 B. Sorrano 4-10	M30 Jir Scileny 35.62	N-55 BITT, BAROLD 26.19	WOLD, DICK 6:03.	09 N-50 DUMAS, CEPARD	11. 00.1	H-95 VEEE COLLISTER	(8, 01.1
M40 Drew Stevick 5-	M35 Gary Schmidt 46.86	COT, JACE 27.38	H-50 OCDER, EEE 5:03.	W CC BEATTY BATTE	10, 00.4	ATTER DESIGNATION	
Mike Holzgang 4-4	140 Drew Stevick 54.46 Richard Stepp 45.62	AFREMON, ART 29.41	N-55 MILLER, RALPH 4:39.		1' 66'	A STATE OF THE PARTY OF THE PAR	
M45 Don Dvorak 4-10 M50 Don Rose 5-	445 Dennis Neufeld 49.00	N-65 BROBSON, BILL 29.41	H-60 TRITSCH, LEH 5:34.	PAULA ATT	6, 16,	(BENEEL)	DIST
Steve Richmond 4-10	Rich Hotchkiss 46.70	N-70 BULELEY, DAN 31.58	GIL, PAI 5:55	w 14 masses 110	10, 03,4	H-30 OSSCRE, BRETT	111' 02"
Jerry Stanners 4-10	450 Phil Conley 53.83	SATTI, JORE 33.55	H-65 HALLON, JOSEPH 5:56.	Control of the Contro	DIST	VALLET, TONT	65. 03.
M55 Marion Sanchez 5-2	Don Rose 44.54	N-75 SEIBEOSET, RAVE 41.24	The state of the state of	H-45 SISLET, BECET	11' 09'1	H-35 BEALT, PAT	157, 90.1
M60 Jerry Silsdorf	160 Jack Morrill 27.48	St. S. Conf.	1152	H-30 EORNIG, EARL	21' 65.5"	H-40 DASE, LEGS	57' 81'
M65 Welter Dahlin 4-4 Jim Johnson 4-2	M65 Boyd Porch 38.70 Alden Bryant 32.30	1400 METERST TIME	478AA WOTTAN	Lizità, sitt	21' 04'	H-45 JEISOF, JEIRT	110. 00.
THE RESERVE OF THE PARTY OF THE	Rich Hustace 26.20	W-30 SEELET, CATEGORE 1:01.16"	U-30 BIRCE, DAVE 11:47.	69 H-35 ERUSE, RAIDT	23' 00.75"	H-50 BILLER, FRANC	119, 03,
M75 Wilfred Bigelow 3-8 Les Holmquist 3-6	Dick Bennett 22.42	9-40 MURRAY, PANEL2 1:14.34	9-35 BILLER, BASCT 16:35.		20' 10.75"	H-60 CBURCE, VARD	16, 16,
The state of the s	M70 Dick Mack 25.68	U-45 RUDDER, EITA 1.21.46	W-40 BALLARD, BARBARA 17:28.	11 DUEL, ROBERT	19' 08.5"	H-65 HIBAR, JIN	127' 63"
Pole Vault	45 Fran Conley 29.56 60 Shirl. Dietderich 20.52	W-50 THIBLINA, MARTI 1:23.421	V-55 MCCORSORY, MARCIA 11:27.		19' 10'	H-75 JOSLIE, LEGE	11' 11'
M35 Bert Serrano 12-6	20.32	W-70 CRADE, IREBE 2:02.84 W-80 SALISBURT, MARILLA 3:07.76*	MEAUS, SUSAL 14:27		16' 10.5"	H-15 CRLIT, BUTLL	53' 63'
M40 Richard Ying 12-0.75 Joe Miyoshi 11-6	NORTHWEST	H-30 JOHRSTON, ALEI 51.46	W-60 LENGARD, LOIS 20:58. W-80 SALISBURT, MARILLA 26:31		16, 66,	TANK TOWN BARRES	
Richard Stepp 11-6	NONTHWEST	HACHEIRE, DAVE 51.60	H-35 OJALA, ERIE 9:08.		17' 01'	是 等 是 不	Jane 30
Mike Holzgang 8-6	Northwest Masters	WALKOW, TIM 53.77	BEUSTAD, BOB 9:21	14 JOENSON, JOE	16' 09.75"	CAVELIE	DIST
M50 Jerry Stanners 10-6.75	Championships, July 22-23	N-35 BIRDERT, JIN 56.43	ESTRIB, JOEL 10:45.	33 ISEAN, CART	13' 06.5"	V-45 SISLET, BECET	17, 13.1
M65 Jim Johnson 8-0 Dick Bennett 7-3	Gresham, OR.	N-35 BIEDERT, JIN 56.43 PINNERNAU, ROE 65.56	N-40 MACTARNABAN, SCOTT 10:53. N-45 MORRIS, DAVID 10:40.		14' 11 50	SCELEVITE, BOSE	51' 15'
M70 Jim Vernon 10-0 W	*100 meters* 71EE	B-40 TANABI, SAINOBI 52.86	N-45 HORRIS, DAVID 10:40. N-50 CUPP, DILLIAM 10:50.		14' 11.5'	8-80 SALISBURY, MARILLA	38, 81.1
The state of the s	W-30 SEELET, CATERETE 12.55	TUCKER, RICHARD 53.95	H-60 ACCRESIET, BILL 11:51.		13' 05'	H-35 WILSON, BILL	199' 67"
Long Jump	W-35 FLESTER-GILLEY, PERST 13.02	SRIBLDS, DAVID 57.92	GIL, RAT 12:28		14' 10'	BUBL, ROBERT	179' 83'
M30 Jim Scileny 11-9.5	W-40 BUREAY, PARELA 15.69	CANDER CLAND	N-65 MALLON, JOSEFR 12:31.	36º ATBERTON, ROT	9' 10.5"	H-40 STEPANILE, JOE EASTOUPIL, LADD	166, 05,
M35 Maurice Valentine 19-3.5 Gory Schmidt 15-	9-45 NCCLURG, JAN 13.55* SCRLEVITE, ROSE 16.65	CANDER, CLIDE 60.38 BURCAN, JACE 61.93	The state of the s	K-70 SATTI, JOH	12' 06.5"	SEATLOR, MARCUS	150. 03.
M40 James Hollister 18-7.5	GILBORE, CARNES 17.52	H-45 MORIGIA, BAROLD 51.99*	at the same of the same of	N-15 BESSOE, JOHN	7' 04.75"	EUSE, EES	87' 00"
Alan Sunken 17-9	8-50 THIBLENAS, MARTI 15.96	JEESEE, ROE 55.43	STATES THAT WAS	H-95 VIERLER, COLLISTER	5' 10"	H-45 EEDDAVAT, CART	161, 04,
M45 Don Dvorak 17-3	8-55 RIM, BIEEL 15.32*	TRIBLEM, JOB 56.33	15000 KETLES! TIME	THE POST OF THE		JOHNSON, JOB	116' 67'
M50 Roger Tsuda 18-0.5	W-70 CRAME, IRENE 21.75	CHAPPELL, BIAL 57.51	V-30 CHURCH, DAVI 20:12	-IBITES SONE	DIST	ALEEBAS, MICHAEL	101, 00,
Steve Richmond 15-3	W-80 SALISBURY, NABILLA 30.991	8783, LIBB 57.81	V-55 ELVADAS, JAMEY 36:44		27' 01"	H-SS FLABERTI, BOB	125' 06'
M60 Jerry Silsdorf 9-10	CARLIBE, DEBBIS 11.28	REI, DICE 58.77 WALDROP, CAST 66.81	N-30 MARES, CRRIS 16:35 N-35 TUNASORIS, ROCER 15:11	***	46' 03.5° 37' 10.5°	1-60 TILLIAMS, BAPTET	112' 05"
M65 Jim Johnson 14-	EBOS, ERITE 12.34	H-50 CORDT, CLIFF 57.48	H-40 LIDDESHITH, BILL 16:45		19' 10'	CEUECE, PARD	71' 01'
Rich Pennett 11-10.5 Chuck Mercurio 11-3w	M-35 ERUSE, RANDY 11.55	BOFFHAN, J. C. 50.04	SENEY, CARY 17:05	19 H-45 BORB, DARRELL	42' 67"	N-65 PORCH, BOTD	120' 06'
Chuck Mercurio 10-3-5 M70 John Satti 12-7	BEILNAN, STEVE 12.14 -	BABUSTER, BOB 59.56	SILLS, 718 17:45	16 TAICEET', DESSES	35, 61,	BROUSON, BILL	95' 11'
M75 Wilfred Bigelow 10-6.5	BARNACHE, MILE 12.26	STEFAN, PAUL 61.07	N-45 SCHULTT, VALDENAR 18:26	**	35' 09"	H-75 JOSEFE	15' 01'
Les Holmquist 1025	N-40 TAMANI, SAIMONI 11.65	SCHLEVITE, JIN 63.16 n-55 HITT, HARDID 58.891	POLD, DICE 25:06	and and all all all all all all all all all al	30. 62.	H-80 SALISBURT, BARL	20, 01,
W50 Ch. Mensedbasich 11-8.5	BORTON, JOHN 12.07 PINARD, RON 12.35	EAST, DOI 62.54	N-50 BUDT, MILIE 20:40		30' 01.5"	1-15 CIME, BUELL	57' 04"
W50 Irene Ubera 14-6.5A		H-60 BEINTCH, TON 64.63	H-55 BATTON, BAT 16:35		29' 05.5"	H-95 BERRER, COLLISTER	46, 10,1
Web Ruth Tailey 7-5	GARBER, BLCOS 13.33	MADAS, BUTRAL \$1.'0	EEFER, JOHN 18:11		24' 01'	Continued on	next page
	CHARLES TO SELECT THE PARTY OF						Charles and the same of the sa

CO

M45

M50 M55 M60 M65 M70 M75 M80 W35

W40

M50

M65

M75 M80 W35

> W55 W60

M45

Art State St			
Continued from previou	s page	800m	The Francisco
200 AM THE RESERVE OF	-100	M30 D Brandon Gary Morgan	2:08.8
W-30 GEBRON JULIE	10:58.8°	Steve Sutton	2:20.5
8-45 BLAMERSZIP, JOANNA	13:24.7	M35 N Henderson	2:10.3
SEEFFIELD, SEARON	15:37.1	B Buster Leroy Schmitz	2:20.0
POLD, DOROTET	17:09.6	Wally Persona	2:41.8
W-50 RHOADS, SHIRLEY	12:02.3*	M40 Mark Majerus	2:14.6
BEFFER, BETTIE	15:40.7	Frank Wilson Marcus Arthun	2:19.4
W-00 SALISBUEY, MARILLA N-30 LARSEN, MICHARL	16:51.6*	Joe Bridges	2:29.0
H-35 EORH, BOB	8:45.41	M50 JIm Steckel	2:41.0
MCBATE, DATID	10:31.3	G Underwood M65 Bob Marsh	2:53.0 3:08.6
M-40 HOBISHITH, C. D.	11:14.9	W30 Denise Ackerman	2:40.4
1-45 BAIAI, JOH	10:32.81	W35 Carla Hinand	2:51.0
BELYEE, BOB	11:44.7	Kathy Gerber	3:04.3
N-55 EDALD, PAUL EINDER, PILLIAN	10:40.51	1500m	
M-60 HATADAS, PAUL	12:36.4	M30 Dave Brandon Mike O'Malley	4:37.9
CLEVESCER, ARTEUR	13:24.9	Steve Sutton	4:57.1
N-65 JACOBS, DON	13:41.1	M35 N Henderson	4:48.5
New York College of State of S	A read desired	M40 Frank Wilson Marcus Arthun	4:54.6 5:30.7
		M50 Bill Barry	5:14.4
13		Jim Steckel	5:33.8
7	11/11/2	G Underwood	6:12.0
2000年100日	维利亚	Richard Mitchell W30 D Ackerman	5:36.3
Montana Big Sky State	Games	W35 Carla Hinand	6:01.0
Billings; July 16-1		Kathy Gerber	6:44.6
是是是是在1800mm。而是2045	Ca Artist	W50 Sharon Fred	6:05.2
M30 Wayne Solberg	7.0	5000m	
Randy Kuch	7.5	M30 Stephen Gasche	17:42.7
Hon Harris	7.6	Mike O'Malley M40 Walt Wetzel	18:12.4 18:09.6
Brent Brooks M35 Dale Gorski	7.7	M50 Richard Moore	22:55.0
Leroy Schmitz	7.6	W35 C Hinand	22:48.0
John Emmert	7.9	100mH	DESTRUCT.
John Kiedrowski	7.6	W30 Deliah Sullivan	21.7
M40 Keith Bearstusk Grover Peterson	7.6	110mH	The Call
Don Hammel	8.7	M30 Kevin Rhode	18.5
M45 Dan Hinckley	8.0	Mark Peterson	18.9
Wally Sims Paul Beckley	8.0	400mH	月刊 建设
Dave Montgomery	8.8	M30 Kevin Rhode	64.72
M50 John Bohlinger	9.3	4x100m Relay	Y
M60 Clarence Emerson W30 Deliah Sullivan	9.8	M40 Huffard, Schwind	50.0
Kathy Peterson	13.3	Peterson, Gage M50 Anderson, Mitche	
W35 Nina Ringo	8.6	Bohlinger, Heine	65.0
W40 Julie Matt	9.9	4x400m Relay	Share and
100m		M40 Morgan, Hammel,	4.45
M30 Kevin Donnalley	11.2	Bridges, Sterling M50 Anderson, Mitche	4:15.3
Wayne Solbert Jim Jones	11.6	Bohlinger, Heine	5:16.4
Randy Kuch	12.0	High Jump	GEO.
M35 Jeff Gray	11.8	M30 Jim Johnson	6-0
Dale Gorski Leroy Schmitz	12.3	M35 Terry Kerr M40 Lonnie Schwend	4-2 5-0
John Emmert .	12-6	Ken Schnad	4-4
M40 Keith Beartusk	12.2	M45 Paul Beckley	4
Grover Peterson Denny Huffard	12.3	Dan Hinckley	4
Ton Croston	14.0	M65 Tom Regan Gene Harn	4-0 3-10
M45 Dan Hinckley	12.8	· · · · · · · · · · · · · · · · · · ·	
Wally Sims	13.5	Pole Vault M30 Ted Polette	12-6
Dave Montgomery M50 Bill Barry	14.4	J Dean Sell	10-6
John Bohlinger		M35 Mike Caskey	12-6
M55 Lee Ashworth	16.7	Long Jump	14
MKO Clarence Emerson		M30 G Kuykindall R Harris	19-0 18-11
W30 Lynette Scott	14.1	C Jackson	18-10
Deliah Sullivan W35 Nina Ringo	14.5	M Peterson	18-2
Kathu Brown	20.6	M35 Mike Caskey Mike Farrens	18-8 15-9
WEN Charms Fred	16.2	M40 Lonnie Schwend	16-9
W50 Sharon Fred Peggy Steckel	20.1	M60 C Emerson	12-10
200m	70.70	Mc5 Gene Harn W30 Deliah Sullivan	10-3
M30 K Donnalley		Kathy Peterson	10-3
Jim Jones	24.2	Triple Jump	1000
Gary Morgan Brent Brooks	26.0 26.1	M30 M Peterson	38-4
M35 Jeff Gray	24.3	G Kuykindall	35-7
John Moore	25.9	M40 L Schwend	35-1
Leroy Schmitz Mike Farrens	26.2 27.5	Shot Put M30 Dale Reed	41-2
M40 Grover Peterson		Rich Elsenpeter	
Denny Huffard	25.8	M35 Don Reed	40-5
Mike Otterberg	28.3 30.0	Lane Herber	38-2
: Ken Schnad : M45 D Hinckley	27.9	Tom Roan M40 Bob Sager	31-2 38-3
M50 Bill Barry	31.5	M45 Tom Gage	44-4
Gerald Underwood M55 Jack Sutphin	32.0	M55 Jack Sutphin	28-2
M65 Bob Marsh	33.3	M60 C Emerson M70 Manuel White	30-5 38-0
W30 Lynette Scott	29.5	W35 Janet Hill	24-4
: W40 Julie Matt	34.9	W40 Karen Scott	20-8
400m	150	W55 Elizabeth Sutph	in 21-0
M30 Dave Brandon	56.6	Discus	F
Ron Harris M35 Jeff Gray	60.0 55.2	M30 R Elsenpeter Dale Reed	113-2 105-5
· John Moore		M35 Lane Herber	115-3
Dill Buttor	61 6	Don Reed	110-8
Wally Persoma M40 Mark Majerus	65.7 57.4	Terry Kerr	99-10
G Peterson	58.5	Tom Roan M40 Bob Sager	98-10 95-7
Joe Bridges	60.7	M45 Trm Gage	146-6
M Otterberg	61.0	M55 Jack Sutphin	97-11
M45 Dave Montgomery M50 Bill Barry	68.0	M60 Don Tavolacci M70 Manuel White	112-3 118-3
Richard Moore	71.5	W35 Janet Hill	78-3
G Underwood	71.6	W55 Elizabeth Sutphin	1 38-11 I
	at the first of	1 1 1 1 1 1 1 1 1 1 1 1 1 1 1 1 1 1 1	

Harmer M30 Dale Reed	141-2	1
MJ5 Dennis McCave	141-2 139-7	
Don Reed M40 Bob Sager	108-7 62-11	1
M45 Tom Gage	195-10	
M70 Manuel White	76-6	1
Javelin M30 Mike Hagfeldt	184-5	
Bob Cichosz	158-5	- 1
M35 Kim Annin Kohn Kiedrowski	155-0 129-7	
Terry Kerr	125-1	1
M40 Robert Borberg Bob Sager		
M45 Don Poole	95-4 173-11	
M55 Jack Sutphin M60 Don Tavolacci M70 Manuel White	73-6	
M70 Manuel White	104-6 119-10	
W40 Karen Scott	31-7	
5000m Walk	7	
M35 Cary Lusin	37:39.8	
M45 Dale Arthun Bill Coddington	28:28.2	
MIKE SCOTT	42:00.0	
M55 Ken Chamo	34:02.8 41:07.2	
M65 Ted Berreth W35 Maryjo Lusin	36:36.7	
Kathy Brown	39:57.0	
W40 P J Rismon Andrea Sutton	35:42.4 39:39.1	
W45 Jean MacInnes	33:34.4	
M Anderson W50 Peggy Steckel	43:28.7 39:56.3	
W65 Dottie Shock	44:20.6	
HERM HIGH MAR	121 141	
CANADA	4	
Ontario Masters Pe	ntathlon	
Championships, To		
July 17	STATE AND	
M35 Milton Holder	1934	
M40 Bob Zimmerman	2746	
George Pachovsk Hugh Miller	y 2250 2170	
M45 Alan Slater	2699	
M50 Dave Morris Jack Boyd	2593 2329	
Jack Hoyd M55 John Weingust	2087	
Walter Mozewsky M60 Karl Pavasars	1953 2855	
Valden Sadul	2721	
Wally Gordon Stan Egerton M65 Andy Thomson	2664 2578	
M65 Andy Thomson	3386	
Mel Bushman	3129	
M70 Ben Mackereth	2911	
M70 Ben Mackereth Hans Warwas	2821	
Women's Pentathlon	2821	
Women's Pentathlon 100/SP/IJ/IJ/800 (100 scored w/men's	2821 decathlon	
Women's Pentathlon 100/SP/IJ/LJ/800 (100 scored w/men's	decathlon	
Hans Warwas Women's Pentathlon 100/SP/HJ/LJ/800 (100 scored w/men's tables plus 15 yea W35 Shirley Robinso W40 Pamela Duncan	2821 decathlon rs) n 2110 2472	
Hans Warwas Women's Pentathlon 100/SP/HJ/LJ/800 (100 scored w/men's tables plus 15 yea W15 Shirley Hobinso W40 Pamela Duncan W45 Andrey Hiemstra	2821 decathlon rs) n 2110 2472	
Hans Warwas Women's Pentathlon 100/SP/IJ/LJ/800 (100 scored w/men's tables plus 15 yea W35 Shirley Robinso W40 Pamela Duncan W45 Audrey Hiemstra Gean Hemming W50 Anne VanderVleu	2821 decathlon rs) n 2110 2472 2446 2353 ten 2285	
Hans Warwas Women's Pentathlon 100/SP/IJ/LJ/800 (100 scored w/men's tables plus 15 yea W35 Shirley Robinso W40 Pamela Duncan W45 Audrey Hiemstra Gean Hemming W50 Anne VanderVleu	2821 decathlon rs) n 2110 2472 2446 2353 ten 2285	
Hans Warwas Women's Pentathlon 100/SP/IJ/LJ/800 (100 scored w/men's tables plus 15 yea W35 Shirley Robinso W40 Pamela Duncan W45 Audrey Hiemstra Gean Hemming W50 Anne VanderVleu	2821 decathlon rs) n 2110 2472 2446 2353 ten 2285	
Hans Warwas Women's Pentathlon 100/SP/HJ/LJ/800 (100 scored w/men's tables plus 15 yea W35 Shirley Robinso W40 Pamela Duncan W45 Audrey Hiemstra Gean Hemming W50 Anne VanderVleu Men's Weight Pentat M40 John Kasperski Imrich Kiraly M45 Steve Invin	2821 decathlon rs) n 2110 2472 2446 2353 ten 2285 hlon 2580 2472 1804	
Hans Warwas Women's Pentathlon 100/SP/HJ/LJ/800 (100 scored w/men's tables plus 15 yea W15 Shirley Hobinso W40 Pamela Duncan W45 Andrey Hiemstra Gean Hemming W50 Anne VanderVleu Men's Weight Pentat M40 John Kasperski Imrich Kiraly M45 Steve Irwin M50 Fred Cechl Bob Staveley	decathlon rs) n 2110 2472 2446 2353 ten 2285 hlon 2580 2472 1804 2903 2531	
Hans Warwas Women's Pentathlon 100/SP/HJ/LJ/800 (100 scored w/men's tables plus 15 yea W35 Shirley Robinso W40 Pamela Duncan W45 Andrey Hiemstra Gran Hemming W50 Anne VanderVleu Men's Weight Pentat M40 John Kasperski Imrich Kiraly M45 Steve Irwin M50 Fred Cechl Bob Staveley M55 Max Woerle	2821 decathlon rs) n 2110 2472 2446 2353 ten 2285 hlon 2580 2472 1804 2903 2531 2992	
Hans Warwas Women's Pentathlon 100/SP/HJ/LJ/800 (100 scored w/men's tables plus 15 yea W15 Shirley Hobinso W40 Pamela Duncan W45 Andrey Hiemstra Gean Hemming W50 Anne VanderVleu Men's Weight Pentat M40 John Kasperski Imrich Kiraly M45 Steve Irwin M50 Fred Cechl Bob Staveley M55 Max Woerle Jackson Tovell	2821 decathlon rs) n 2110 2472 2446 2353 ten 2285 hlon 2580 2472 1804 2903 2531 2992 2570	
Hans Warwas Women's Pentathlon 100/SP/HJ/LJ/800 (100 scored w/men's tables plus 15 yea W35 Shirley Robinso W40 Pamela Duncan W45 Audrey Hiemstra Gean Hemming W50 Anne VanderVleu Men's Weight Pentat M40 John Kasperski Imrich Kiraly M45 Steve Irwin M50 Fred Cechl Bob Staveley M55 Max Woerle Jackson Tovell M60 Helmut Lange Art Jaago	decathlon rs) n 2110 2472 2446 2353 ten 2285 hlon 2580 2472 1804 2903 2531 2992 2570 4239 3936	
Hans Warwas Women's Pentathlon 100/SP/HJ/IJ/800 (100 scored w/men's tables plus 15 yea W35 Shirley Robinso W40 Pamela Duncan W45 Audrey Hiemstra Gean Hemming W50 Anne VanderVleu Men's Weight Pentat M40 John Kasperski Imrich Kiraly M45 Steve Irwin M50 Fred Cechl Bob Staveley M55 Max Woerle Jackson Tovell M60 Helmut Lange Art Jaago Peder Nielsen	decathlon rs) n 2110 2472 2446 2353 ten 2285 hlon 2580 2472 1804 2903 2531 2992 2570 4239 3936 2700	
Hans Warwas Women's Pentathlon 100/SP/HJ/LJ/800 (100 scored w/men's tables plus 15 yea W35 Shirley Robinso W40 Pamela Duncan W45 Audrey Hiemstra Gean Hemming W50 Anne VanderVleu Men's Weight Pentat M40 John Kasperski Inrich Kiraly M45 Steve Irwin M50 Fred Cechl Bob Staveley M55 Max Woerle Jackson Tovell M60 Helmut Lange Art Jaago Peder Nielsen M65 Arvids Zakis Mat Dukovac	2821 decathlon rs) n 2110 2472 2446 2353 ten 2285 hlon 2580 2472 1804 2903 2531 2992 2570 4239 3936 2700 3059 2894	
Hans Warwas Women's Pentathlon 100/SP/HJ/LJ/800 (100 scored w/men's tables plus 15 yea W15 Shirley Robinso W40 Pamela Duncan W45 Audrey Hiemstra Gean Hemming W50 Anne VanderVleu Men's Weight Pentat M40 John Kasperski Imrich Kiraly M45 Steve Irwin M50 Fred Cechl Bob Staveley M55 Max Woerle Jackson Tovell M60 Helmut Lange Art Jaago Peder Nielsen M65 Arvids Zakis Mat Lukovac M70 Elmer Shaw	2821 decathlon rs) n 2110 2472 2446 2353 ten 2285 hlon 2580 2472 1804 2903 2531 2992 2570 4239 3936 2700 3059 2894 4157	
Hans Warwas Women's Pentathlon 100/SP/HJ/LJ/800 (100 scored w/men's tables plus 15 yea W15 Shirley Robinso W40 Pamela Duncan W45 Audrey Hiemstra Gean Hemming W50 Anne VanderVleu Men's Weight Pentat M40 John Kasperski Imrich Kiraly M45 Steve Irwin M50 Fred Cechl Bob Staveley M55 Max Woerle Jackson Tovell M60 Helmut Lange Art Jaago Peder Nielsen M65 Arvids Zakis Mat Lukovac M70 Elmer Shaw	2821 decathlon rs) n 2110 2472 2446 2353 ten 2285 hlon 2580 2472 1804 2903 2531 2992 2570 4239 3936 2700 3059 2894 4157 1854 2477	The state of the second
Hans Warwas Women's Pentathlon 100/SP/IJJ/IJ/800 (100 scored w/men's tables plus 15 yea W35 Shirley Robinso W40 Pamela Duncan W45 Audrey Hiemstra Gean Hemming W50 Anne VanderVleu Men's Weight Pentat M40 John Kasperski Imrich Kiraly M45 Steve Irwin M50 Fred Cechl Bob Staveley M55 Max Woerle Jackson Tovell M60 Helmut Lange Art Jaago Peder Nielsen M65 Arvids Zakis Mat Iukovac M70 Elmer Shaw Otto Leib M75 Bill Koski Karl Trei	decathlon rs) n 2110 2472 2446 2353 ten 2285 hlon 2580 2472 1804 2903 2531 2992 2570 4239 3936 2700 3059 2894 4157 1854 2477 2252	大学のことには 日本の日本の日本の日本の日本の日本の日本の日本の日本の日本の日本の日本の日本の日
Hans Warwas Women's Pentathlon 100/SP/IJ/IJ/800 (100 scored w/men's tables plus 15 yea W35 Shirley Robinso W40 Pamela Duncan W45 Andrey Hiemstra Gean Hemming W50 Anne VanderVleu Men's Weight Pentat M40 John Kasperski Imrich Kiraly M45 Steve Irwin M50 Fred Cechl Bob Staveley M55 Max Woerle Jackson Tovell M60 Helmut Lange Art Jaago Peder Nielsen M65 Arvids Zakis Mat Dukovac M70 Elmer Shaw Otto Leib M75 Bill Koski Karl Trei Women's Weight Pentat (Using new, women's	2821 decathlon rs) n 2110 2472 2446 2353 ten 2285 hlon 2580 2472 1804 2903 2531 2992 2570 4239 3936 2700 3059 2894 4157 1854 2477 2252 athlon penta-	A STATE OF THE PROPERTY OF THE
Hans Warwas Women's Pentathlon 100/SP/IJ/IJ/800 (100 scored w/men's tables plus 15 yea W35 Shirley Robinso W40 Pamela Duncan W45 Andrey Hiemstra Gean Hemming W50 Anne VanderVleu Men's Weight Pentat M40 John Kasperski Imrich Kiraly M45 Steve Irwin M50 Fred Cechl Bob Staveley M55 Max Woerle Jackson Tovell M60 Helmut Lange Art Jaago Peder Nielsen M65 Arvids Zakis Mat Lukovac M70 Elmer Shaw Otto Leib M75 Bill Koski Karl Trei Women's Weight Pentat (Using new, women's	decathlon rs) 1110 2472 2446 2353 ten 2285 hlon 2580 2472 1804 2903 2531 2992 2570 4239 3936 2700 3059 2894 4157 1854 2477 2252 athlon penta-	の一分の一次の一次の一次の一次の一次の一次の一次の一次の一次の一次の一次の一次の一次の
Hans Warwas Women's Pentathlon 100/SP/IJJ/IJ/800 (100 scored w/men's tables plus 15 yea W35 Shirley Robinso W40 Pamela Duncan W45 Audrey Hiemstra Gean Hemming W50 Anne VanderVleu Men's Weight Pentat M40 John Kasperski Imrich Kiraly M45 Steve Irwin M50 Fred Cechl Bob Staveley M55 Max Woerle Jackson Tovell M60 Helmut Lange Art Jaago Peder Nielsen M65 Arvids Zakis Mat Lukovac M70 Elmer Shaw Otto Leib M75 Bill Koski Karl Trei Women's Weight Pent (Using new, women's thlon scoring tabl W45 Barbara Stewart	decathlon rs) n 2110 2472 2446 2353 ten 2285 hlon 2580 2472 1804 2903 2531 2992 2570 4239 3936 2700 3059 2894 4157 1854 2477 2252 athlon penta- es) 1272	When the case with the contract of the second secon
Hans Warwas Women's Pentathlon 100/SP/IJ/IJ/800 (100 scored w/men's tables plus 15 yea W35 Shirley Robinso W40 Pamela Duncan W45 Aidrey Hiemstra Gean Hemming W50 Anne VanderVleu Men's Weight Pentat M40 John Kasperski Imrich Kiraly M45 Steve Irwin M50 Fred Cechl Bob Staveley M55 Max Woerle Jackson Tovell M60 Helmut Lange Art Jaago Peder Nielsen M65 Arvids Zakis Mat Dukovac M70 Elmer Shaw Otto Leib M75 Bill Koski Karl Trei Women's Weight Pent (Using new, women's thlon scoring table W45 Barbara Stewart W50 June Meyer W55 Mary Thomson	2821 decathlon rs) n 2110 2472 2446 2353 ten 2285 hlon 2580 2472 1804 2903 2531 2992 2570 4239 3936 2700 3059 2894 4157 1854 2477 2252 athlon penta- es) 1272 2355 1324	一年の一日の日本の日本の日本の日本の日本の日本の日本の日本の日本の日本の日本の日本の日本
Hans Warwas Women's Pentathlon 100/SP/IJ/IJ/800 (100 scored w/men's tables plus 15 yea W35 Shirley Robinso W40 Pamela Duncan W45 Andrey Hiemstra Gran Hemming W50 Anne VanderVleu Men's Weight Pentat M40 John Kasperski Imrich Kiraly M45 Steve Irwin M50 Fred Cechl Bob Staveley M55 Max Woerle Jackson Tovell M60 Helmut Lange Art Jaago Peder Nielsen M65 Arvids Zakis Mat Dukovac M70 Elmer Shaw Otto Leib M75 Bill Koski Karl Trei Women's Weight Pentat (Using new, women's thlon scoring tabl W45 Barbara Stewart W50 June Meyer W55 Mary Thomson from Jim Bresli	2821 decathlon rs) 1 2110 2472 2446 2353 ten 2285 hlon 2580 2472 1804 2903 2570 4239 3936 2700 3059 2894 4157 1854 2477 2252 athlon penta- es) 1272 2355 1324	一年一日本の日本の日本の日本の日本の日本の日本の日本の日本の日本の日本の日本の日本の日
Hans Warwas Women's Pentathlon 100/SP/IJ/IJ/800 (100 scored w/men's tables plus 15 yea W35 Shirley Robinso W40 Pamela Duncan W45 Andrey Hiemstra Gran Hemming W50 Anne VanderVleu Men's Weight Pentat M40 John Kasperski Imrich Kiraly M45 Steve Irwin M50 Fred Cechl Bob Staveley M55 Max Woerle Jackson Tovell M60 Helmut Lange Art Jaago Peder Nielsen M65 Arvids Zakis Mat Dukovac M70 Elmer Shaw Otto Leib M75 Bill Koski Karl Trei Women's Weight Pentat (Using new, women's thlon scoring tabl W45 Barbara Stewart W50 June Meyer W55 Mary Thomson from Jim Bresli	2821 decathlon rs) 1 2110 2472 2446 2353 ten 2285 hlon 2580 2472 1804 2903 2570 4239 3936 2700 3059 2894 4157 1854 2477 2252 athlon penta- es) 1272 2355 1324	のからのは、おりはのからのは、これのできないのであるというできないのである。 ちょうしょう はんない ないこれ のはない これではない これではない これではない
Hans Warwas Women's Pentathlon 100/SP/IJ/IJ/800 (100 scored w/men's tables plus 15 yea W35 Shirley Robinso W40 Pamela Duncan W45 Andrey Hiemstra Gean Hemming W50 Anne VanderVleu Men's Weight Pentat M40 John Kasperski Imrich Kiraly M45 Steve Irwin M50 Fred Cechl Bob Staveley M55 Max Woerle Jackson Tovell M60 Helmut Lange Art Jaago Peder Nielsen M65 Arvids Zakis Mat Lukovac M70 Elmer Shaw Otto Leib M75 Bill Koski Karl Trei Women's Weight Pentat (Using new, women's thlon scoring table W45 Barbara Stewart W50 June Meyer W55 Mary Thomson from Jim Bresli	2821 decathlon rs) 1 2110 2472 2446 2353 ten 2285 hlon 2580 2472 1804 2903 2531 2992 2570 4239 3936 2700 3059 2894 4157 1854 2477 2252 athlon penta- es) 1272 2355 1324 ONAL	のからのは おけられて からから はっぱいかん こうしょう アンカーのは からから かっしょう しゅうしゅう ないしゅう ないない しゅうしゅうしゅうしゅう
Hans Warwas Women's Pentathlon 100/SP/IJ/IJ/800 (100 scored w/men's tables plus 15 yea W35 Shirley Robinso W40 Pamela Duncan W45 Andrey Hiemstra Gran Hemming W50 Anne VanderVleu Men's Weight Pentat M40 John Kasperski Imrich Kiraly M45 Steve Irwin M50 Fred Cechl Bob Staveley M55 Max Woerle Jackson Tovell M60 Helmut Lange Art Jaago Peder Nielsen M65 Arvids Zakis Mat Lukovac M70 Elmer Shaw Otto Leib M75 Bill Koski Karl Trei Women's Weight Pentat (Using new, women's thlon scoring table W45 Barbara Stewart W50 June Meyer W55 Mary Thomson from Jim Bresli INTERNATI European Veter Championships, Vero	decathlon rs) 1 2110 2472 2446 2353 ten 2285 hlon 2580 2472 1804 2903 2531 2992 2570 4239 3936 2700 3059 2894 4157 1854 2477 2252 athlon penta- es) 1272 2355 1324 n ONAL rans ona, Italy;	これのことのは、日本の日本の日本の日本の日本の日本の日本の日本の日本の日本の日本の日本の日本の日
Hans Warwas Women's Pentathlon 100/SP/IJ/IJ/800 (100 scored w/men's tables plus 15 yea W35 Shirley Robinso W40 Pamela Duncan W45 Andrey Hiemstra Gean Hemming W50 Anne VanderVleu Men's Weight Pentat M40 John Kasperski Imrich Kiraly M45 Steve Irwin M50 Fred Cechl Bob Staveley M55 Max Woerle Jackson Tovell M60 Helmut Lange Art Jaago Peder Nielsen M65 Arvids Zakis Mat Lukovac M70 Elmer Shaw Otto Leib M75 Bill Koski Karl Trei Women's Weight Pentat (Using new, women's thlon scoring table W45 Barbara Stewart W50 June Meyer W55 Mary Thomson from Jim Bresli INTERNATI European Veter Championships, Vero June 25-July	decathlon rs) 1 2110 2472 2446 2353 ten 2285 hlon 2580 2472 1804 2903 2531 2992 2570 4239 3936 2700 3059 2894 4157 1854 2477 2252 athlon penta- es) 1272 2355 1324 n ONAL rans ona, Italy;	The state of the s
Hans Warwas Women's Pentathlon 100/SP/IJJ/IJ/800 (100 scored w/men's tables plus 15 yea W35 Shirley Robinso W40 Pamela Duncan W45 Andrey Hiemstra Gean Hemming W50 Anne VanderVleu Men's Weight Pentat M40 John Kasperski Imrich Kiraly M45 Steve Irwin M50 Fred Cechl Bob Staveley M55 Max Woerle Jackson Tovell M60 Helmut Lange Art Jaago Peder Nielsen M65 Arvids Zakis Mat Dukovac M70 Elmer Shaw Otto Leib M75 Bill Koski Karl Trei Women's Weight Pent (Using new, women's thlon scoring table W45 Barbara Stewart W50 June Meyer W55 Mary Thomson from Jim Bresli INTERNATI European Veter Championships, Verr June 25-July 100m M40 B Hiestand	decathlon rs) n 2110 2472 2446 2353 ten 2285 hlon 2580 2472 1804 2903 2531 2992 2570 4239 3936 2700 3059 2894 4157 1854 2477 2252 athlon penta- es) 1272 2355 1324 n ONAL rans ona, Italy; 3	一年の一年の日の日の日の日の日の日の日の日の日の日の日の日の日の日の日の日の日の
Hans Warwas Women's Pentathlon 100/SP/IJ/IJ/800 (100 scored w/men's tables plus 15 yea W35 Shirley Robinso W40 Pamela Duncan W45 Ardrey Hiemstra Gean Hemming W50 Anne VanderVleu Men's Weight Pentat M40 John Kasperski Imrich Kiraly M45 Steve Irwin M50 Fred Cechl Bob Staveley M55 Max Woerle Jackson Tovell M60 Helmut Lange Art Jaago Peder Nielsen M65 Arvids Zakis Mat Lukovac M70 Elmer Shaw Otto Leib M75 Bill Koski Karl Trei Women's Weight Pent (Using new, women's thlon scoring table W45 Barbara Stewart W50 June Meyer W55 Mary Thomson from Jim Bresli INTERNATI European Veter Championships, Vere June 25-July 100m M40 B Hiestand C De Geus	2821 decathlon rs) n 2110 2472 2446 2353 ten 2285 hlon 2580 2472 1804 2903 2531 2992 2570 4239 3936 2700 3059 2894 4157 1854 2477 2252 athlon penta- es) 1272 2355 1324 n ONAL rans ona, Italy; 3	いいとのは、これには、これには、これには、これには、これには、これには、これには、これに
Hans Warwas Women's Pentathlon 100/SP/IJ/IJ/800 (100 scored w/men's tables plus 15 yea W35 Shirley Robinso W40 Pamela Duncan W45 Andrey Hiemstra Gean Hemming W50 Anne VanderVleu Men's Weight Pentat M40 John Kasperski Imrich Kiraly M45 Steve Irwin M50 Fred Cechl Bob Staveley M55 Max Woerle Jackson Tovell M60 Helmut Lange Art Jaago Peder Nielsen M65 Arvids Zakis Mat Dukovac M70 Elmer Shaw Otto Leib M75 Bill Koski Karl Trei Women's Weight Pent (Using new, women's thlon scoring table W45 Barbara Stewart W50 June Meyer W55 Mary Thomson from Jim Bresli INTERNATI European Veter Championships, Very June 25-July 100m M40 B Hiestand C De Geus W Jager M45 J Ehrstrom	2821 decathlon rs) n 2110 2472 2446 2353 ten 2285 hlon 2580 2472 1804 2903 2531 2992 2570 4239 3936 2700 3059 2894 4157 1854 2477 2252 athlon penta- es) 1272 2355 1324 n ONAL rans ona, Italy; 3 SW 11.58 HO 11.73 MG 11.78 FI 11.59	これの後の行うとうにはなるところのできないということのはないのできないとしていませんが、ちょうなななないとしてあっているとしているとしているとしていると
Hans Warwas Women's Pentathlon 100/SP/IJ/IJ/800 (100 scored w/men's tables plus 15 yea W35 Shirley Robinso W40 Pamela Duncan W45 Aidrey Hiemstra Gean Hemming W50 Anne VanderVleu Men's Weight Pentat M40 John Kasperski Imrich Kiraly M45 Steve Irwin M50 Fred Cechl Bob Staveley M55 Max Woerle Jackson Tovell M60 Helmut Lange Art Jaago Peder Nielsen M65 Arvids Zakis Mat Lukovac M70 Elmer Shaw Otto Leib M75 Bill Koski Karl Trei Women's Weight Pent (Using new, women's thlon scoring table W45 Barbara Stewart W50 June Meyer W55 Mary Thomson from Jim Bresli INTERNATI European Veter Championships, Very June 25-July M40 B Hiestand C De Geus W Jager M45 J Ehrstrom S Bolsinger	2821 decathlon rs) n 2110 2472 2446 2353 ten 2285 hlon 2580 2472 1804 2903 2531 2992 2570 4239 3936 2700 3059 2894 4157 1854 2477 2252 athlon penta- es) 1272 2355 1324 n ONAL rans ona, Italy; 3 SW 11.58 HO 11.73 MG 11.78 FI 11.59	の一年の一日の日の日の日の日の日の日の日の日の日の日の日の日の日の日の日の日の日
Hans Warwas Women's Pentathlon 100/SP/IJ/IJ/800 (100 scored w/men's tables plus 15 yea W35 Shirley Robinso W40 Pamela Duncan W45 Andrey Hiemstra Gran Hemming W50 Anne VanderVleu Men's Weight Pentat M40 John Kasperski Imrich Kiraly M45 Steve Irwin M50 Fred Cechl Bob Staveley M55 Max Woerle Jackson Tovell M60 Helmut Lange Art Jaago Peder Nielsen M65 Arvids Zakis Mat Lukovac M70 Elmer Shaw Otto Leib M75 Bill Koski Karl Trei Women's Weight Pentat (Using new, women's thlon scoring table W45 Barbara Stewart W50 June Meyer W55 Mary Thomson from Jim Bresli INTERNATI European Veter Championships, Vero June 25-July 100m M40 B Hiestand C De Geus W Jager M45 J Enrstrom S Bolsinger J Graumont	2821 decathlon rs) n 2110 2472 2446 2353 ten 2285 hlon 2580 2472 1804 2903 2531 2992 2570 4239 3936 2700 3059 2894 4157 1854 2477 2252 athlon penta- es) 1272 2355 1324 n ONAL rans ona, Italy; 3 SW 11.58 HO 11.73 MG 11.78 FI 11.59	いいとはおけるとのころとははなかっていることではあるとということにはあるのであるとはないないないとしているとしているとしているとしているとしているというというというというというというというというというというというというというと
Hans Warwas Women's Pentathlon 100/SP/IJ/IJ/800 (100 scored w/men's tables plus 15 yea W35 Shirley Robinso W40 Pamela Duncan W45 Andrey Hiemstra Gean Hemming W50 Anne VanderVleu Men's Weight Pentat M40 John Kasperski Imrich Kiraly M45 Steve Irwin M50 Fred Cechl Bob Staveley M55 Max Woerle Jackson Tovell M60 Helmut Lange Art Jaago Peder Nielsen M65 Arvids Zakis Mat Dukovac M70 Elmer Shaw Otto Leib M75 Bill Koski Karl Trei Women's Weight Pent (Using new, women's thlon scoring tabl W45 Barbara Stewart W50 June Meyer W55 Mary Thomson from Jim Bresli INTERNATI European Veter Championships, Very June 25-July 100m M40 B Hiestand C De Geus W Jager M45 J Ehrstrom S Bolsinger J Graumont M50 W Hafner D Burton	decathlon rs) n 2110 2472 2446 2353 ten 2285 hlon 2580 2472 1804 2903 2531 2992 2570 4239 3936 2700 3059 2894 4157 1854 2477 2252 athlon penta- es) 1272 2355 1324 n ONAL rans ona, Italy; 3 SW 11.58 HD 11.73 MG 11.73 MG 11.73 MG 11.78 HG 11.79 MG 11.61 FR 11.98 AU 12.01 GB 12.01	一年の日本の日本の日本の日本の日本の日本の日本の日本の日本の日本の日本の日本の日本の
Hans Warwas Women's Pentathlon 100/SP/IJ/IJ/800 (100 scored w/men's tables plus 15 yea w15 Shirley Robinso W40 Pamela Duncan W45 Andrey Hiemstra Gran Hemming W50 Anne VanderVleu Men's Weight Pentat M40 John Kasperski Imrich Kiraly M45 Steve Irwin M50 Fred Cechl Bob Staveley M55 Max Woerle Jackson Tovell M60 Helmut Lange Art Jaago Peder Nielsen M65 Arvids Zakis Mat Lukovac M70 Elmer Shaw Otto Leib M75 Bill Koski Karl Trei Women's Weight Pentat (Using new, women's thlon scoring table W45 Barbara Stewart W50 June Meyer W55 Mary Thomson from Jim Bresli INTERNATI European Veter Championships, Vero June 25-July 100m M40 B Hiestand C De Geus W Jager M45 J Enrstrom S Bolsinger J Graumont M50 W Hafner D Burton H J Gasper	decathlon rs) 1 2110 2472 2446 2353 ten 2285 hlon 2580 2472 1804 2903 2531 2992 2570 4239 3936 2700 3059 2894 4157 1854 2477 2252 athlon penta- es) 1272 2355 1324 n ONAL rans ona, Italy; 3 WG 11.58 HD 11.73 WG 11.78 FI 11.59 WG 11.61 FR 11.59 MG 12.01 MG 12.01 MG 12.11	一日の日本の日本の日本の日本の日本の日本の日本の日本の日本の日本の日本の日本の日本
Hans Warwas Women's Pentathlon 100/SP/IJ/IJ/800 (100 scored w/men's tables plus 15 yea w15 Shirley Robinso W40 Pamela Duncan W45 Andrey Hiemstra Gran Hemming W50 Anne VanderVleu Men's Weight Pentat M40 John Kasperski Imrich Kiraly M45 Steve Irwin M50 Fred Cechl Bob Staveley M55 Max Woerle Jackson Tovell M60 Helmut Lange Art Jaago Peder Nielsen M65 Arvids Zakis Mat Lukovac M70 Elmer Shaw Otto Leib M75 Bill Koski Karl Trei Women's Weight Pentat (Using new, women's thlon scoring table W45 Barbara Stewart W50 June Meyer W55 Mary Thomson from Jim Bresli INTERNATI European Veter Championships, Vero June 25-July 100m M40 B Hiestand C De Geus W Jager M45 J Enrstrom S Bolsinger J Graumont M50 W Hafner D Burton H J Gasper	decathlon rs) 1 2110 2472 2446 2353 ten 2285 hlon 2580 2472 1804 2903 2531 2992 2570 4239 3936 2700 3059 2894 4157 1854 2477 2252 24thlon penta- es) 1272 2355 1324 n ONAL rans ONAL rans SW 11.58 HO 11.73 HG 11.78 FI 11.59 MG 11.61 FR 11.98 AU 12.01 GB 12.01 MG 12.11 GB 12.01 GB 12.01 HG 12.10 GB 12.01 HG 12.11 GB 12.08 FI 12.40	· 一旦一旦一日日日日日日日日日日日日日日日日日日日日日日日日日日日日日日日日日
Hans Warwas Women's Pentathlon 100/SP/IU/IJ/800 (100 scored w/men's tables plus 15 yea W35 Shirley Robinso W40 Pamela Duncan W45 Andrey Hiemstra Gean Hemming W50 Anne VanderVleu Men's Weight Pentat M40 John Kasperski Imrich Kiraly M45 Steve Irwin M50 Fred Cechl Bob Staveley M55 Max Woerle Jackson Tovell M60 Helmut Lange Art Jaago Peder Nielsen M65 Arvids Zakis Mat Dukovac M70 Elmer Shaw Otto Leib M75 Bill Koski Karl Trei Women's Weight Pentat (Using new, women's thlon scoring tabl W45 Barbara Stewart W50 June Meyer W55 Mary Thomson from Jim Bresli INTERNATI European Veter Championships, Very June 25-July 100m M40 B Hiestand C De Geus W Jager M45 J Ehrstrom S Bolsinger J Graumont M50 W Hafner D Burton H J Gasper M55 C Williams A Tammento A Blackman	decathlon rs) n 2110 2472 2446 2353 ten 2285 hlon 2580 2472 1804 2903 2531 2992 2570 4239 3936 2700 3059 2894 4157 1854 2477 2252 athlon penta- es) 1272 2355 1324 n ONAL rans ona, Italy; 3 SW 11.58 HD 11.73 MG 11.74 MG 12.11 GB 12.01 MG 12.11 GB 12.01 MG 12.11 GB 12.00 MG 12.51	The state of the s
Hans Warwas Women's Pentathlon 100/SP/IJ/IJ/800 (100 scored w/men's tables plus 15 yea W35 Shirley Robinso W40 Pamela Duncan W45 Andrey Hiemstra Gean Hemming W50 Anne VanderVleu Men's Weight Pentat M40 John Kasperski Imrich Kiraly M45 Steve Irvin M50 Fred Cechl Bob Staveley M55 Max Woerle Jackson Tovell M60 Helmut Lange Art Jaago Peder Nielsen M65 Arvids Zakis Mat Lukovac M70 Elmer Shaw Otto Leib M75 Bill Koski Karl Trei Women's Weight Pentat (Using new, women's thlon scoring table W45 Barbara Stewart W50 June Meyer W55 Mary Thomson from Jim Bresli INTERNATI European Veter Championships, Vere June 25-July 100m M40 B Hiestand C De Geus W Jager M45 J Ehrstrom S Bolsinger J Graumont M50 W Hafner D Burton H J Gasper M55 C Williams A Tammento A Blackman M60 P Mirks M65 M Grasy	decathlon rs) 1 2110 2472 2446 2353 ten 2285 hlon 2580 2472 1804 2903 2570 4239 3936 2700 3059 2894 1157 1854 2477 2252 2410 2700 3059 2894 1157 1854 2477 2255 1324 ONAL ONAL rans ona, Italy; 3 SW 11.58 HD 11.73 MG 11.61 FR 11.98 AU 12.01 GB 12.01 MG 12.11 GB 12.08 FI 12.40 GB 12.51 MG 12.31	の かんの は の できない は の できない かん できない ない できない ない は の できない ない ない できない できない できない できない できない できな
Hans Warwas Women's Pentathlon 100/SP/IU/IJ/800 (100 scored w/men's tables plus 15 yea W35 Shirley Robinso W40 Pamela Duncan W45 Andrey Hiemstra Gean Hemming W50 Anne VanderVleu Men's Weight Pentat M40 John Kasperski Imrich Kiraly M45 Steve Irwin M50 Fred Cechl Bob Staveley M55 Max Woerle Jackson Tovell M60 Helmut Lange Art Jaago Peder Nielsen M65 Arvids Zakis Mat Dukovac M70 Elmer Shaw Otto Leib M75 Bill Koski Karl Trei Women's Weight Pentat (Using new, women's thlon scoring tabl W45 Barbara Stewart W50 June Meyer W55 Mary Thomson from Jim Bresli INTERNATI European Veter Championships, Very June 25-July 100m M40 B Hiestand C De Geus W Jager M45 J Ehrstrom S Bolsinger J Graumont M50 W Hafner D Burton H J Gasper M55 C Williams A Tammento A Blackman M60 P Mirks M65 M Grasy M70 F Meyer	decathlon rs) 1 2110 2472 2446 2353 ten 2285 hlon 2580 2472 1804 2903 2531 2992 2570 4239 3936 2700 3059 2894 4157 1854 2477 2252 23thlon penta- es) 1272 2355 1324 n ONAL rans ona, Italy; 3 SW 11.58 HD 11.73 HG 11.61 FR 11.98 HD 11.73 HG 11.61 FR 11.99 HG 11.61 FR 11.98 HD 11.73 HG 12.11 HG 12.11 HG 12.11 HG 12.11 HG 12.31 HG 12.31 HG 13.30 HG 13.77	の 100 日本の間には、100 日本の日本の日本の日本の日本の日本の日本の日本の日本の日本の日本の日本の日本の日
Hans Warwas Women's Pentathlon 100/SP/IU/IJ/800 (100 scored w/men's tables plus 15 yea W35 Shirley Robinso W40 Pamela Duncan W45 Andrey Hiemstra Gean Hemming W50 Anne VanderVleu Men's Weight Pentat M40 John Kasperski Imrich Kiraly M45 Steve Irwin M50 Fred Cechl Bob Staveley M55 Max Woerle Jackson Tovell M60 Helmut Lange Art Jaago Peder Nielsen M65 Arvids Zakis Mat Dukovac M70 Elmer Shaw Otto Leib M75 Bill Koski Karl Trei Women's Weight Pentat (Using new, women's thlon scoring tabl W45 Barbara Stewart W50 June Meyer W55 Mary Thomson from Jim Bresli INTERNATI European Veter Championships, Very June 25-July 100m M40 B Hiestand C De Geus W Jager M45 J Ehrstrom S Bolsinger J Graumont M50 W Hafner D Burton H J Gasper M55 C Williams A Tammento A Blackman M60 P Mirks M65 M Grasy M70 F Meyer	decathlon rs) n 2110 2472 2446 2353 ten 2285 hlon 2580 2472 1804 2903 2531 2992 2570 4239 3936 2700 3059 2894 4157 1854 2477 2252 athlon penta- es) 1272 2355 1324 n ONAL rans ona, Italy; 3 SW 11.58 HD 11.73 MG 11.73 MG 11.73 MG 11.73 MG 11.61 FR 11.98 AU 12.01 GB 12.01 MG 12.11 MG 13.30 MG 13.37 MG 14.42	The state of the s
Hans Warwas Women's Pentathlon 100/SP/IJ/IJ/800 (100 scored w/men's tables plus 15 yea W35 Shirley Robinso W40 Pamela Duncan W45 Andrey Hiemstra Gean Hemming W50 Anne VanderVleu Men's Weight Pentat M40 John Kasperski Imrich Kiraly M45 Steve Irvin M50 Fred Cechl Bob Staveley M55 Max Woerle Jackson Tovell M60 Helmut Lange Art Jaago Peder Nielsen M65 Arvids Zakis Mat Lukovac M70 Elmer Shaw Otto Leib M75 Bill Koski Karl Trei Women's Weight Pentat (Using new, women's thlon scoring table W45 Barbara Stewart W50 June Meyer W55 Mary Thomson from Jim Bresli INTERNATI European Veter Championships, Vere June 25-July 100m M40 B Hiestand C De Geus W Jager M45 J Ehrstrom S Bolsinger J Graumont M50 W Hafner D Burton H J Gasper M55 C Williams A Tammento A Blackman M60 P Mirks M65 M Grasy	decathlon rs) 1 2110 2472 2446 2353 ten 2285 hlon 2580 2472 1804 2903 2531 2992 2570 4239 3936 2700 3059 2894 4157 1854 2477 2252 23thlon penta- es) 1272 2355 1324 n ONAL rans ona, Italy; 3 SW 11.58 HD 11.73 HG 11.61 FR 11.98 HD 11.73 HG 11.61 FR 11.99 HG 11.61 FR 11.98 HD 11.73 HG 12.11 HG 12.11 HG 12.11 HG 12.11 HG 12.31 HG 12.31 HG 13.30 HG 13.77	
Hans Warwas Women's Pentathlon 100/SP/IU/IJ/800 (100 scored w/men's tables plus 15 yea W35 Shirley Robinso W40 Pamela Duncan W45 Andrey Hiemstra Gean Hemming W50 Anne VanderVleu Men's Weight Pentat M40 John Kasperski Imrich Kiraly M45 Steve Irwin M50 Fred Cechl Bob Staveley M55 Max Woerle Jackson Tovell M60 Helmut Lange Art Jaago Peder Nielsen M65 Arvids Zakis Mat Dukovac M70 Elmer Shaw Otto Leib M75 Bill Koski Karl Trei Women's Weight Pentat (Using new, women's thlon scoring tabl W45 Barbara Stewart W50 June Meyer W55 Mary Thomson from Jim Bresli INTERNATI European Veter Championships, Very June 25-July 100m M40 B Hiestand C De Geus W Jager M45 J Ehrstrom S Bolsinger J Graumont M50 W Hafner D Burton H J Gasper M55 C Williams A Tammento A Blackman M60 P Mirks M65 M Grasy M70 F Meyer	decathlon rs) n 2110 2472 2446 2353 ten 2285 hlon 2580 2472 1804 2903 2531 2992 2570 4239 3936 2700 3059 2894 4157 1854 2477 2252 athlon penta- es) 1272 2355 1324 n ONAL rans ona, Italy; 3 SW 11.58 HD 11.73 MG 11.73 MG 11.73 MG 11.73 MG 11.61 FR 11.98 AU 12.01 GB 12.01 MG 12.11 MG 13.30 MG 13.37 MG 14.42	The street of th

ers News		
35 C Pfeiffer	SW 12.85	M45
M Thomas A Bellanger	HO 13.42 FR 13.46	
40 I Kulstad *	NO 12.89 SW 13.02	M50
B Waldis 45 G Fontawa	SW 13.03 SW 13.13	M5:
M Behrendt	WG 13.14 HU 13.25	
M Marko 50 U Jabs	WG 13.79	M6
U Gore E Williams	GB 14.01 GB 14.02	W3:
55 R Chrimes 60 L Seuberuch 65 P Scheiderhan	GB 14.02 GB 14.46 WG 15.35	
M Wixey	WG 14.90 GB 16.45	W4
70 A Binder M Williams	WG 19.37 GB 19.71	W4
75 H Gelbrich	WG 18.66	
00m 40 C De Guys	но 23.15	W5
B Heistand F Pioli	SW 23.39 IT 23.72	W5
45 J Henson J Ehrstrom	GB 23.23 FI 23.38	W6
S Bolsinger 50 D Burton	WG 23.45 GB 24.09	W6
H J Gssper T Helminen	WG 24.36 FI 24.43	50 M4
55 A Blackman B Guy	GB 25.10 GB 25.36	2
A Tammento	FI 25.68 WG 24.71	M4
60 P Mirkes 65 A Petterson	SWE 27.65	100
70 F Meyer 80 W Kern	WG 29.08 WG 37.93	MS
B Baker 35 C Pfeiffer	GB 41.01 SW 26.03	M5
G Otto	WG 26.29	M6
S Zlateva 40 B Waldi	BU 26.94 SW 26.23	M6
I Kulstadt M Dahler	NO 26.59 SW 26.67	45
45 M Behrendt K Koschnitzke	WG 26.90 WG 27.61	W4
I Holtknecht 50 U Jabs	WG 27.91 WG 28.32	
R Van Den Bos		W4
55 C Franze 60 L Seuberlich	WG 30.21 WG 32.19	W5
65 P Schniederham 75 H Gelbrich		W6
	REPORT OF	10 M4
140 R Rush	GB 51.67	-10
J Charlton C Campbell	GB 52.29 GB 52.49	M4
J Henson	WG 51.44 GB 51.75	MS
H Waldmannste	GB 54.84	£2,
J Ross D Schmidt	GB 56.01 WG 56.56	MS M6
B Parnaby	WG 55.75 GB 58.01	M6 W3
H Heinsohn 160 A F Xavier	WG 58.25 SP 57.89	-
S Brooks 165 A Peterson	GB 58.31 SW 61.19	-
770 G Diguardo 735 C Pfeiffer	IT 71.30 SW 58.66	Sp M4
S Zlateva G M Michalek	BU 59.34 WG 60.33	Take.
40 I Kulstad M Hocknel	NO 60.11 GB 60.56	M4 M5
A Franco 45 I Holzkneckt	FR 60.76 WG 62.48	M5
M Staplefeld K Koschnitzke	DE 63.13	M6:
750 P Smith U Jabs	HO 64.75 WG 65.68	W4:
M Jacobson 155 C McLennan	SW 67.78 GB 72.17	W5:
160 A Haushofer	WG 76.54	40
00m	Let 1	M4
40 R Mercelina R Bell	HO 1:56.0 GB 1:56.4	M4
J Van Krunkel: 45 J Olsson		ma
N Carroll F Hearns	IR 2:02.3 IR 2:04.9	M5
50 H G Worarz G Hansen	WG 2:09.3 DE 2:10.4	M5
F Squassina	IT 2:10.6	W4
55 R Conzelmann B Neumann	WG 2:09.5 WG 2:09.9	
T Churchill 60 S Luepfert	GB 2:11.4	30
65 A Petersson 35 E Michalek	WG 2:18.0 SWE 2:28.6 WG 2:20.1	WS
A Jerman L Van Bremot	YU 2:20.8 BE 2:21.6	WS
40 R Windbrake P Gallagher	WG 2:15.9 GB 2:16.5	M6 M6
I Rokonbacher 45 C Keysers	WG 2:19.8 HD 2:24.2	300
L Kalme 50 P Martin	FI 2:25.8	M40
55 I Nagel	FI 2:32.8 WG 2:49.9	M45
500m	THE SEC	M50 M50
40 R Mercelina H Vakkuri	HD 4:01.7 FI 4:02.3	200
J Vankrunkelse	enBE 4:02.9	M60

		Louis Shall
12.85	M45 J Olssen	DE 4:16.9
13.42 13.46	E Buckhalla P Vakkuri	WG 4:17.3 FI 4:17.7
12.89	M50 A Aldegalega W Bressem	POR 4:21.3 WG 4:23.8
13.03	A Schlichther M55 R Conzelmann	leWG 4:28.7 WG 4:23.9
13.14 13.25	T Churchill F Vincente	GB 4:33.8 POR 4:36.3
13.79	M60 S Leupfert M65 J Todd	WG 4:37.1 GB 5:07.0
14.01	W35 S Hagele	WG 4:47.6 YU 4:51.1
14.46	M Zollinger	SW 4:52.1
14.90	W40 P Gallagher P Windbrake	WG 4:35.7
19.37	C Prevost W45 B Lehmann	FR 4:36.2 WG 4:53.9
18.66	C Keysers R Fredericks	HD 4:54.8 WG 4:55.5
23.15	W50 I Hellwagner E Pohl	AU*4:51.9 WG 4:59.6
23.39	U Astfalk W55 I Nagel	WG 5:28.0 WG 5:36.6
23.23	W60 A Haushofer J Ross	WG 5:58.2 GB 6:06.7
23.45	W65 A Mangler	WG 6:28.8
24.36 24.43	5000m M40 A Roper	GB 14:46.3
25.10 25.36	F Blommaerts O Van Noten	BE 14:54.5 BE 14:56.9
25.68	M45 G Molders	WG 15:41.5
24.71 27.65	P Vakkuri A Weijdens	FI 15:42.4 HO 15:45.3
29.08 37.93 41.01	M50 A Aldegalega T Ritsch	IT 16:03.5
	J Van Onseler M55 R Conzelmann	WG 16:28.8
26.03	M60 S Luepfert B Belmore	WG 17:38.3 GB 17:45.1
26.94 26.23	J MartnsDaSil M65 G Fiorentino	
26.59	C Lenguas B Almay	SP 18:56.4 HU 18:57.2
26.90 27.61	W40 A Van Bost	BE 17:49.9 HO 17:58.2
27.91 28.32	I Rohrnbacher	WG 18:01.0
28.71 28.78	W45 B Lehmann M Pioggia	WG 18:08.3 IT 18:24.1
30.21	R Fredericks W50 M Petak	WG 18:34.7 AU 20:14.1
*31.47	W60 H Heringhaus	WG 22:24.9
N. A.	10,000m M40 F Blommaerts	BE 30:51.9
51.67 52.29	O Van Noten J C Dupont M45 R de Palmas R Schmidt H Frense M50 A Aldegalega	BE 30:55.2 FR 31:20.6
52.49	M45 R de Palmas R Schmidt	IT 31:46.7 WG 33:27.3
51.75	H Frense M50 A Aldegalega	WG 33:28.6 POR 32:19.4
52.15	J VanOnselen T Ritsch MS5 L Acquarone M60 W Van Damme	BE 32:55.2 IT 33:22.9
56.01 56.56	MS5 L Acquarone M60 W Van Damme	IT 34:38.6 BE 37:12.9
55.75 58.01		
58.25 57.89	W35 C Taroni S Hagele R Lopez	WG 36:46.7 SP 37:59.0
58.31	7	THE PARTY CAN
71.30 58.66	Sprint Hurdles M40 C Montrouge M Corden	FR 15.2 GB 15.8
60.33	M Malatiois	GR 15.9
60.11		SW 15.7 WG 16.1
60.76 62.48	M55 H Kandeydi M60 A Wurtz M65 L Williams	WG 17.3
63.13 63.72	W35 M Ocamica	GB 18.4 FR 14.6
64.75 65.68	W40 M Dahler W45 P McNab	GB 13.0
67.78	W50 R VanDenBosch W55 R Grimes	HO 13.8 GB 15.0
76.54	400m Hurdles	
ALT .	M40 S Putkinen R Krasowski	FI 59.19 FR 59.59
1:56.0 1:56.4	R Bush M45 G Mueller	GB 60.03
2:02.2	W Bauer S D Bjornholm	WG 59.40
2:02.3	M50 R Bertram M55 D Marshall	WG 61.42
2:09.3	W35 H Arnold M Franz	SW 62.78 WG 70.58
2:10.6	W40 M Hocknell I Kulstad	GB 67.08
2:09.9	0 Haakensveer	
2:11.4	300m Hurdles W50 K Werner	WG 56.56
2:28.6	H Pratsch J Burns W55 A Larsson	WG 59.23 GB 59.52
2:20.8	W55 A Larsson M60 J Suoknuuti	SWE 56.3 FI 47.00
2:15.9	M65 A Pettersson	SWE*47.82
2:19.8 2:24.2	3000m Steeplechas	
:25.8	M40 H Odegard D Furle	NO 9:30.6 WG 9:32.4
:49.9	M45 G Molders	GB 9:46.5 WG 10:04.8
7.7	M50 P Manis M55 H Thumm	IT 10:47.1 WG 11:35.9
1:01.7	2000m Steeplechas M60 J Martins da	<u>e</u> Silva
:02.9)	POR *7:20.2

-	September	, 1700
1	4x100m Relay M40-49 West Germany	44.30
-	Finland Italy	44.89 46.18
1	M50-59 West Germany Great Britain	46.30
7	Finland	47.30
	M60+ West Germany Finland	49.55
	Great Britain W35-39 Sweden	53.52 49.08
7	West Germany W40-49 West Germany	51.85
	Norway W50-59 West Germany	52.64 54.43
-	Great Britain	55.86
	W60+ West Germany Great Britain	
	4x400m Relay M40-49 West Germany	3:28.5
	Holland	3:28.77
	Finland W50-59 West Germany	3:31.86 3:39.84
	Great Britain Finland	3:51.04
3	M60+ West Germany Sweden	4:04.8
	W35-49 Switzerland Great Britain	3:57.94
3	High Jump	
5	M40 J Fanning H Fenske	IR 1.85 WG 1.85
4		POL 1.80 WG 1.85
4	A Stegen	WG 1.80
4	S Power M50 H Mandi	GB 1.75 AU*1.88
3	R Maurer J Danic	SW 1.75 FR 1.70
Carried	M55 O Niemi M60 A Schleifer	FI 1.65 AU 1.55
3	M65 H Bitter	WG 1.45
	M75 W Streuber	FI 1.40 WG 1.25
	W35 H Bicler S Prezeli	WG 1.60 YU 1.60
	W40 Y Blagoeva A Plischke	BU*1.70 AU 1.65
	W45 E Springfield E Graff	FR 1.50 BE 1.45
1	U Stelling W50 K Diener	WG 1.45
,	W55 R Chrimes	MG 1.30 GB+1.36
,	W65 V Chlumska	WG*1.25 CZ 1.20
2	W70 E Highofer Pole Vault	WG 1.00
,	M40 J Veisz	HU 4.40
5	R Brunner	FI 4.20 SW 4.00
5	M Gaspari	AU 4.50 IT 3.90
5	MSO M Houvian	SW 3.80 FR 4.05
5	L Sterckx L Svardsen	BE 3.50 WE 3.50
5	MSS B Brown	GB 3.40 FI 2.90
5	B Thomas	GB 2.80 FR 2.70
	mo n necessar	FI 2.70 FI 2.40
	M75 A Pajunen Long Jump	2.40
	M40 R Blanquer H Duggan	SP 7.06 IR 6.47
	C W Kreft	WG 6.38 AU 6.26
	M45 I Peyker L Carvalho S Power	POR 6.20
	M50 P Pinto	GB 6.13 FOR 6.11
	D Davoglio F Taylor	IT 5.81 GB 5.80
	M55 B Brown H Probst	GB 5.77 WG 5.62
111111111111111111111111111111111111111	H Fackler M60 J Necak	WG 5.27 CZ 5.40
	H Zellar	WG 5.32
1	M65 H Gilli	SW 4.76
,	M70 E Kolhowen A Koch	FI 4.49 WG 4.42
2	M75 R Peckwardt	IT 4.22 WG 3.91
2 3 3 3	M80 V Vitalo W35 M Ocamica	FI 2.80
3	E Geist	WG 5.43
5	V Thompson W40 M Dahler W45 D Breul	GB 4.87 SW 5.36
-	G Fontana	SW 5.44
5	W50 C Scholz W55 C Kreuzwiesser	WG 4.73
2	W60 L Seuberuch W65 P Schneiderhahr	WG 4.33
2	M Wixey	GB 3.53
2	W70 G Krynz Triple Jump	AU 2.41
11	M40 C W Kreft R Pynnonen	WG 13.86 FI 13.30
	G Mankowski	POL 13.02
	L Carvalno	POR 13.35
	J Urban MSO H Mandl	CZ 12.92 AU 13.61
	P Pinto G Bortolozzi	POR 13.21 IT 12.82
	Continued on	
		The second secon

September, 198	0
Continued from previo	ous page
M55 O Niemi	FI 11.83
A Joaniquet D Marshall	SP 11.12 GB 10.97
M60 A Compri	IT 11.10
M65 O Aura M70 A Gustavson	FI 9.27 SWE 9.43
M75 V Colo	IT 8.38
Shot Put	Stante Lead
M40 J Forst J Pink	WG 17.28 AU 15.09
K Weimann	WG 14.30 WG 16.04
M45 M Buchmeuller H Liedtke	WG 15.89
P Spiller M50 P Speckens	WG 15.52 WG 16.05
M55 H Poetsch	AU 14.89
M60 R Strandli M65 H Bitter	WG 12.86
M70 E Voitto	FI 13.42
M75 O Renali M80 L Cicconi	FI 11.42 IT 9.15
W35 V Hohenberg	WG 13.77
S Pallay M Thomas	HU 13.71 HO 12.59
W40 E Anderes	SW 13.49
B Terry W45 B Lange	GB 11.33 WG 11.68
W50 A Ruhlow	WG 13.15
W55 R Chrimes W60 M Hamm	GB*11.74 WG 11.17
W65 P Schneiderhan	WG 8.41 WG 7.62
W70 A Binder W75 H Gelbrich	WG 7.62 WG 6.87
Discus	
M40 K Weiffenbach J Pink	WG 49.50 AU 49.26
J Forst	WG 47.34
M45 U Reulung P Spiller	WG 45.30 WG 44.12
K Albers	WG 43.50
M50 P Speckens C Rado	WG 52.72 IT 51.58
G Haraczko	WG 46.44
M55 H Brandt	WG 45.78
E Kelf R Rzhak	WG 44.38 WG 44.06
M60 J Vyskousky R Strandli	CZ 45.20 SWE 45.08
S Franz	WG 43.14
M65 H Bitter C Lindstedt	WG 43.36 SWE 41.46
M Batby M70 E Ruuska	FR 41.44
A Gustavson	FI 42.50 SWE 40.20
M75 O Renvall M80 V Viitala	FI 37.74 FI 27.80
W35 S Pallay	HU 54.78
C Berkout-Kuvs	WG 44.36 HO 41.72
W40 G Heinrich	WG 41.10
E Aneres	SW 40.36
W45 G Stetcher K Schallahu	WG 34.02 WG 32.00
	WG 30.66 WG 41.86
S Wussingeme	HU 38.62
W55 R Chrimes J Schaefer	GB*35.84 WG 29.82
W60 M Hamm	WG*32.22
K Jortikka M Barth	FI 24.34 WG 24.06
W65 H Groth	WG 20.52
W70 A Reille W75 H Gelbrich	WG*24.12 WG 17.78
Hammer	ST 100679
M40 R Schneider	SW 55.28 FI 53.74
J Pedroso	POR 50.78
M45 S Stiglic R Krzesinsky	YU 59.14 POL 55.58
H Wehrli M50 P Nemeth	SW 51.62 HU 53.66
I Tuomela	FI 51.82
W Kiener M55 H Poetsch	WG 50.78 AU 58.68
R Rzehak	WG 56.84
	WG 46.44
	SW 45.90 DE 44.94
M65 E Antilla	FI 45.18
A Sonneck H Gross	WG 42.18 WG 40.30
M70 E Ruuska	FI 40.82
E Schottle M75 O Renvall	WG 39.32 FI 36.84
Javelin	and the
M40 S Leroy T Sorlie	FR 66.64 NO 59.08
J Kolar	CZ 58.44
	FI 58.38 SW 58.30
G Fandrich MSO V Von Wartburg	WG 57.58
O Varis	FI 54.26
H Urpinen MSS J Kopitar	FI 52.80 YU 53.86
M Koffman	WG 50.26
R Rzfak M60 V Jaranainen	WG 50.26 FI 52.74
H Werthner M65 M Mertakivi	AU 47.12 FI 48.40
W Barth	WG 43.84
G Lockner	AU 40.50 I

P
S
S
E
W
В
A
P
S
S
C
S
K
s
D
T
3

Pentathlon M40 M Corden GB 3816 F Malchau DE 3687 R Bruhne MG 3594 M45 L Carvaliho K Marila FI 3699 G Plucker WG 3660 M50 G Braun WG 4019 P Vademann WG 3958 J Ross GB 3868 M55 H Fackler WG 4237
M40 M Corden GB 3816 F Malchau DE 3687 R Bruhne MG 3594 M45 L Carvaliho POR 3796 K Marila FI 3699 G Plucker MG 3660 M50 G Braun MG 4099 P Vademann MG 3958 J Ross GB 3868
F Malchau DE 3687 R Bruhne MG 3594 M45 L Carvaliho POR 3796 K Marila FI 3699 G Plucker MG 3660 M50 G Braun MG 4019 P Vademann MG 3958 J Ross GB 3868
R Bruhne MG 3594 M45 L Carvaliho POR 3796 K Marila FI 3699 G Plucker MG 3660 M50 G Braun MG 4019 P Vademann MG 3958 J Ross GB 3868
M45 L Carvaliho POR 3796 K Marila FI 3699 G Plucker WG 3660 M50 G Braun WG 4019 P Vademann WG 3958 J Ross GB 3868
K Marila FI 3699 G Plucker WG 3660 M50 G Braun WG 4019 P Vademann WG 3958 J Ross GB 3868
G Plucker WG 3660 M50 G Braun WG 4019 P Vademann WG 3958 J Ross GB 3868
MSO G Braun WG 4019 P Vademann WG 3958 J Ross GB 3868
P Vademann WG 3958 J Ross GB 3868
J Ross GB 3868
K Jakobs HG 4101
H Probst WG 3991
M65 W Schreiber WG 4217 M70 A Koch WG 4592
M75 R Rechwarot WG 4376
W35 D Mandl AU 3706
W40 M Dakler SW
W45 E Graff BE
P McNab GB

NO 3719

W55 G Mjelde

1. 1. 1. 1. 1. 1. 1. 1. 1. 1. 1. 1. 1. 1	建设在一点地
5000m Track Walk	
M40 A Zambaldo	IT 21:57.3
R Care	GB 22:23.8
J C Berton	FR 22:24.7
M45 D Zschiesche	WG 23:46.2
M Nigro	IT 24:07.1
A Smallwood	GB 24:13.6
M50 D Stevens	GB 23:28.4
M Sciaretta	IT 24:27.9
A Jordana	FR 24:37.4
M55 K Svensson	SWE 26:03.1
W Baier	WG 26:21.0
P Worth	GB 26:22.0
	SWE 27:21.7
E Alomaine	BE 27:45.8
D Withers	GB 28:10.1
M65 A Sturni	FR 26:56.4 IT 27:05.4
C Bomba	
E Canals	SP 28:50.0
M70 D Sanviek	NO 27:53.6
O Kankaanpaa	FI 30:12.9
T Stale	SWE 30:59.9
M75 F Scinone	IT 30:34.9
G DePetra	IT 32:20.8
M80 S Tormoen	NO 34:22.2
W35 A Larsson	SWE 26:18.5
M Robertson	FI 27:02.5
G Kutze	WG 28:40.6
W40 J Bonnet	FR 25:38.5
M Bianchi	IT 26:08.6
C Bean	GB 27:04.2
W45 K Lindgren	SWE 29:10.3
P Wilson	GB 31:23.3 WG 31:23.7
R Girards	
W50 G Migliasso	IT 27:41.6
L Kalweit	WG 31:31.7
A Maimbourg	FR 31:42.5
WS5 M Worth	GB 28:18.1
I Hecq	BE 32:24.3
W60 O Meyer	WG*28:08.3
K Larsson	SWE 31:29.3
R Scott	GB 32:06.8

GB 32:06.8
SWE*30:08.9
+ 1 - B + 2 +
men
SWE 52:13.9
SWE 53:28.3
FI 54:45.7
FR 53:26.8
GB 55:20.3
erWG 56:42.5
54:39.0
SWE 58:48.0
GB 62:27.6
IT 55:52.9
othWG56:58.9
GB 62:12.5
GB 57:28.2
SWE 64:53.6
WG*56:38.0
SWE 61:40.0
GB 64:46.9
SWE 62:02.5
SWE*60:17.6
FR*72:02.7
record
- Lak

e-dronb Moria	record
Road Walk Men	
L Zambaldo	IT 1:31:34
M Kattila	FI 1:37:01
J C Berton	FR 1:38:51
	WG 1:34:08
	IT 1:35:52
G Bordou	IT 1:41:34
	Road Walk Men L Zambaldo M Kattila J C Berton D Zschiesche M Nigro

M50	R Pelliccia	IT	1:41:39
	D Stevens	- GB	1:43:51
	M Sciarretta	IT	1:44:35
M55	K E Svenssor	SWE	1:47:40
	P Worth	GB	1:48:34
	W Baier	WG	1:49:29
M60	R Austermuel	leWG	1:54:24
	I Petterson	SWE	1:55:17
M65	A Sturmi	FR	1:53:51
	E Stazi	IT	2:03:15
	M Canals	SP	2:05:09
M70	O Sandvick	NO	1:58:37
	O Kankaanpaa	FI	2:04:21
M75	F Scimone	IT	2:08:31
	G De Petra	IT	2:09:04
MAO	S Tormoen	NO	2:27:37

Marathon	
M40 F Blommaerts	BE 2:26:26
O Van Noten	BE 2:27:56
R Vuillemont	FR 2:28:37
M45 G Pruni	IT 2:35:47
M50 P Manisti	IT 2:44:42
M55 L Acquarone	IT 2:42:35
M60 E Schunacher	SW 2:58:17
M65 K Karasniemi	FI 3:14:48
W35 C Taroni	IT 2:46:40
W40 M Stenbach	NO 3:03:47
W45 M Schroder	WG 3:03:03
W50 E Pohl	WG 3:07:58
	V
THE REAL PROPERTY.	

Seniors

John White

Joe O'Connor Willard Eastman Greater Lovell RR

Don Lambert Joe Vail

Ray Crowley

Bernie Allen

Larry Olsen Jose Solarzano M45 Will Nason

Colin Gouldson Ernie Dumas

M50 Ray Crowley
John White
Jim Brusstar
M55 Joe O'Connor
Willard Eastman

JNck Wyjam M60 Carl Hammen Richard Packard

M65 Joe Pascale M75 Art Ballou

W40 Margot Oman

Nancy Chapman W45 Barbara Pike

Walkers:

M45 Tom Knatt

W40 Carol Kay W45 Dorothy Read

Doug Bouchard

Barbara Sauer

Charlene Francis Ded Herlihy W50 Barbara Robinson Merlena Yannetti

M40

Grant Whiteway

Gr. Springfield Harr Doug Blanchard Jack Kortelkamp

Cambridge Sports Union 56:09

18:11

19:12

22:52

r68: 14

20:58

15:19

15:27 15:29 16:48

16:55

16:06

18:11

18:36 19: 12

20:03

20:58

23:05

19:10 19:21 19:57 21:15 22:05

26:15 21:25 22:07

37:52

38:53

LONG

Please send masters race results to: National Masters News, P.O. Box 2372, Van Nuys, CA 91404. Please include date, distance and city.

NATIONAL

U.S. National Masters Mile Championships Hibbing, MN; July 23

M40 Robert Wagner	4:44.8
Jerome Schaubach	4:52.6
Larry Holmberg	5:04.5
M45 Rick Kleyman	4:44.0
Marty Lunmann	5:25.2
John Mullen	6:13.7
M50 George Savanick	4:54.8
Gary DeFrance	5:14.9
M55 Bill Fraser	5:21.7
Don Rivard	5:50.2
M60 John Keston	5:16.2
Dick Benson	5:20.3
M65 Lloyd Young	5:31.7
John Burton	6:07.3
W40 Ann Day	5:47.0
W55 Ruth Dean	8:03.1
The state of the s	and the same

EAST

Old Dominion 100-Miler Arlington, VA; June 3

	The terms of the second		Di and
1.	Dave Horton	38	18:38
2.	Dennis Fugate	36	19:12
3.	Dennis Herr	41	19:27
4.	David Powell	35	19:55
6.	Dick Brainard	42	20:14
			20:22
7.	Wendell Robinson	37	20:22
8.	Tom Green	770.50	
10.	W. Christopherso		20:41
11.	Scott Mills	36	21:03
13.	Russ Moore	48	21:23
14.	Vicki Johnson	F44	
15.	Greg Brooks	40	24:42
17.	Dave Samuelson	38	21:44
18.	Tom Bunk	46	21:49
19.	Dennis Hagele	44	21:49
20.	Mike Ranck	36	21:50
21.	Dana Gard	43	22:01
23.	Dick Sitter	49	22:03
24.	Jim Orr	41	22:14
26.	Ron Shaw	35	22:26
	Cordon Hardman	37	22:46
27.			
28.	Larry Williams	39	23:06
29.		42	23:06
30.	Harlow Akins	43	23:07
31.	Laura Perry	F36	23:16
33.	Dick West	46	23:24
34.		F41	23:26
35.	Jay Norman	50	23:28
37.	Mike Robertson	37	23:33
38.	Ron Zadroga	48	23:33
43.	Linda Sledge	F40	25:28
44.	G. Ruttenberg	42	25:39
45.	Nick Klaich	42	25:59
46.		38	26:08
49.	Don Kessinger	49	27:1C
50.		42	27:14
52.		36	27:20
	•	38	27:23
53.	Ron Lane	44	
54.	David Holland		TOTAL CONTRACTOR
55.	Dan Harshburg	40	28:01
56.	Ed Feller	42	28:06
57.	Peter Artz	44	28:13
58.	Joe George	57	28:13
59.	Tony Jankowski	35	28:14
61.		45	28:24
62.	Max Hooper	41	28:40
63.	Dick Collins	54	28:47
64.		47	28:51
65.		37	28:52
66.		51	28:52
67.		56	
68.		48	29:06
69.	Bob Figuli	59	29:19
70.	H. Glen Klein	65	29:40

9th Annual Shelter Island 10K Long Island, NY; June 4

Overall	
Zak Harre	29:19
Christine McMiken	33:44
M30 Malcolm Fast	30:52
M40 Jim Crawford	31:35
MSO John Conner	36:41
M60+Don MacKenzie	39:33
W30 Judy Anker	40:07
W40 Judy Pickert	39:12
W50 Janet Nelson	47:41
W60+Victoria Savage	1:00:02
(1500 finishers)	

Rich Classic 5-Miler Johnston, RI June 5

Masters:		
Larry Olsen	MA	25:01
Bernie Allen	ENG	25:18
Atlaw Belilgne	NY	25:21
Ken Skelly	RI	25:45
W40 Robin Rappa	MA	30:28
W50 Kenneth Muel!	ler MA	27:40

8th Annual Catch The Sun 5 Mile, Westfield, NJ; July 17

	ral!	3.5
	ete Waitz 34	26:39
W40	Susan Weisbrod	31:44
	Irene Jackson	31:51
1	Sylvie Kimche	32:40
	Debbie Adams	32:55
	Linda Toretsky	33:30
W45	Dorothy McMartin	33:07
18 19/	Robin Villa	34:00
	Cindy Clark	34:59
	Helen Valent	36:28
	Kathy Engle	37:23
W50	Jill Martin	32:46
	Helene Bedrock	33:44
	Gloria Jenkins	35:15
	Ann Hale	35:29
W55	Toshiko D'elia	34:30
	Margaret Deckert	35:40
14.3	Beatrice Dolan	38:43
W60	Trudy · Schmidt	52:19
	Doris D'Andrea	53:14
"03	Marie Stover	60:25
100	Iola Hitt	63:14
3	Iola nitt	03.

NEAC 5K Goddard State Park, RI; July 17

Musters Teams:	
Greater Lowell RR	83:30
Bob Hall	15:57
Lenny Sheehan	16:00
Will Mason	16:48
Colin Coulson	16:55
Dick Marchand	17:50
Cambridge Sports Union	83: 14
Jose Solorzano	15:29
Sumner Brown	15:42
Hank Gediman	17:13
Robert Clarke	-17:18
Duke Hutchinson	17:52
Central Mass. Striders	
Neil Faugno	15:41
Tom Sadin	16:48
Ernie Dumas	16:56
Howard Bottomly	17:21
George Kasterski	17:27
Waltham Track Club	91:06
Stoddard Melhado	16:28
Jim Dolan	17:22
Stan Chlapowski	18:50
Jim Brusstar	18:55
Barnia Larga	19.31

Bernie Lorge

19:31

Overall	
Zak Harre	29:19
Christine McMiken	33:44
M30 Malcolm Fast	30:52
M40 Jim Crawford	31:35
MSO John Conner	36:41
M60+Don MacKenzie	39:33
W30 Judy Anker	40:07
W40 Judy Pickert	39:12
W50 Janet Nelson	47:41
W60+Victoria Savage	1:00:02
(1500 finishers)	

Womens Team Scores:	
Greater Boston TC	61:28
Barbara Sauer	19:21
Dorothy Fine	21:00
Cynthia Dauphine	21:07
Liberty AC	
Margo Remo	19:10
Barbara Pike	21:15
Andrea Hatch	21:16
Greater Lovell RR	64:48
Bartara Robinson	21:25
Cindy Jacoby	21:57
Charlene Francis	22:04
Cambridge Sports Union	71:27
Bette Davis	21:20
Marlene Yanett	22:07
Margaret Certais	30:05

Jim Latz 5-Mile Beach Run Ventnor, NJ; July 23 Overall:

	ert Pyott 22 ody Sye 22	25:43 28:42
	THE RESERVE OF THE PARTY OF THE	
W35	Phyllis Dodd	35:28
	Rita Jordan	35:38
	Irene VanVranker	36:44
W40	Debbie Sykes	32:38
	Irma Lorenz	35:37
	Betty Arline	35:57
W50	Alma Kunes	39:55
	Julie Shapiro	40:27
	Helen Zimmaro	40:31
W60-	+Joyce Hauer	50:27
-	Svlvia Zinn	58:37
M35	Nick Manzini	28:06
	Nick Pomponio	29:32
	Daniel Tamburilla	28:52
440	Bill Moreland	29:09
	Ted Corcoran	29:32
	Chip Dodd	30:09
445	Herb Lorenz	27:00
	Tom Gnano	29:15
	Jim Donohue	29:29
M50	Herb Townsend	28:50
	Louis Ebner	33:28
	Philip Steel	33:40
M60	Mike Bertolini	33:28
	Robert Rosati	34:25
	Gery Nolan	36:10
M70-	Harry Politex	45:21
	Harry Chidsey	50:23
		*

FNSV Checkers A.C. Classic

July	30
	a 1 1 1 2 72
25	23:58
* 1	28:07
-	28:16
	29:08
	29:49
	31:37
	33:25
0	34:35
	July

		MANUAL O
M40	Gerry Seipp	28:02
M45	Robert Evans	30:01
M50	Ernie Woodson	31:57
M55	Richard Kendall	31:02
60+	Anthony Napoli	31:00
W35	Louise Gingras	33:12
W40	Judy Mowery	35:31
W45	Diane Melillo	40:17
W50	Edna Hyer	42:14
	Helen Buene	39:37
¥60-	Loretta Sheehan	41:37



SOUTHEAST

Peachtree 10K Atlanta, GA, July 4

Ove	rall:		200
J.P	. Ndayisenga		28:17
M40	Larry Olsen		30:42
	Bob Schlau	500	31:02
	Barry Brown	250	31:07
	Alan Rushmer	WINDS	31:30
See	Peter Moore		31:45
W40	Barb Filutze		36:03
	Chris Tatters	sall	38:04
-	Jane Millspan	igh	38:51
Acres (Anne Mansfie	ld	39:20
	Bobbi Rothman	1	39:30

Watermelon 5K, Mobile, AL; July 9

Overall	100
Steve Mattics	16:20
Julie Gomski	20:34
M35 Will Tullis	18:29
M40 Paul Lancaster	19:06
M45 Gene Kennedy	18:48
M50 Bill Vitulli	21:08
M55 John Tucker	24:47
M65 J P Hudson	22:24
W30 Cecilia Luther	25:32
W35 Mona Wocten	25:20
W40 Phyllis Logsdon	22:01
W45 Betty Dance	23:33
W65 Mary Lee	27:42

6th Annual Tryon Street Mile Charlotte, SC; July 16

Open	
Bob Becker	4:23.0
Linda Fox	5:17.1
M30 Terry Jones	4:33.2
Mike Amico	4:33.7
Ray Lewis	4:34.4
M40 Bob Moss	4:50.2
Dwight Stewart	4:56.6
Jack Bailey	4:58.8
M50+Charlie Rose	5:07
Erskine Harkey	5:24
Alex Coffin	5:25

PM Magazine Summer Breeze Charlotte, SC; July 16

A THE RESIDENCE THE	THE REAL PROPERTY.
Overall	
Bill Will	14:32
Maria Trujillo	16:57.6
Top Masters	evil India
Bob Schlau	15:28.4
Gail Baily	18:21.6
M40 Wayne Narbrough	16:34.1
Craig Dean	16:52.4
Bill Peay	16:56.6
M45 Bill Clayton	17:23.0
Richard Sinclair	18:33.4
John Boles	19:01.5
M50 James Lackey	19:31.6
C W Harris	19:59.7
Toby Transou	19:59.7
M55 Gerry Williams	18:23.6
, Stewart Daniel	18:59.0
Luther Thompson	19:27.6
M60 Wilson Fulbright	23:24.4
Wilfred Buck	23:46.7
Jack Broadwell	23:51.5
M65 Bert Bailey	25:22.7
Arnold Hecht	26:18.0
Gaither Williams	29:23.1
W40 Linda Niesch	22:09.9
Brenda Pantoja	22:16.8
Patricia Kelly	22:22.0
W45 Nancy Lowden	22:15.5
Louise Merring	25:19,5
Pat O'Donnell	26:37.3
W50 Bobbie Wilson	27:01.1
Gloria Roberts	31:39.4
Dorothy Sides	31:38.4
W55 Susie Putram	26:14.4
W65+Margaret Hagerty	35:02.9
miguret imperty	33.02.9

Continued on next page

Septer

Continu

Deser Sa

overall: Dennis R Kathy Ma

N40 Char vic Adrii Ted Barr N45 Mich Gona N50 Man N50

W45 Er

W50 E

Overa Geir Kelli

M40 S

M50 J

M55 0

M60

Women's Distance Festival 5	5K
DeLand, FL; July 16	

Ove	rall:	
Jud	y Greer 41	18:49
W35	Nina Ehmer	20:54
	Nancy Pegg	24:07
	Susan Adams	24:31
	Pam Burke	26:43
	Gini Eckert	28:42
	Lynda Lincoln	33:34
W40	Pat Beidelschies	22:12
1 21	Wanda Roberts	24:24
	Kathleen Jacobsen	26:11
W45	Maggie Dobson	25:34
Barb.	Rita Schafer	25:42
	Joyce Pedanti	28:43
W60	Anna Rush	26:48
W65	Patricia Griffin	33:20

MIDWEST

Grand Rapids TC Mini-Meet Grand Rapids, MI; July 12

800	n		
M40	Ole K	ristensen	2:11
	Mike I	Persak	2:13
	Bruce	VanDerMeu	len2:22
M50	Eric !	Snyder	2:55
Mile			
M40	Ole K	ristensen	4:43
	Bruce	VanDerMeu	len 5:16
M50	Roger	Ritsema	5:34
M604	Wally	Ypma	6:45
W404	Mary I	Namey	6:30
Digwey N	No. of Control	derate design	CALL CALL

Metro-Macomb Runners 2 Mile, Mt. Clemens, MI; July 13

OVCIULE	
Pat Wilson	10:20
Becky Vogt	12:59
M40 Pat Wilson	10:20
Dan Campbell	11:17
Tim Klinkhamer	11:34
M50 Herb Seegert	11:53
Terry Wild	12:02
Darrell McKee	12:34
M60+Ed Aikman	13:07
Zeke Vogt	15:02
Peter Bolos 76	16:43
from Herb Seegert	Track Land

Metro-Macomb Runners 4 Mile, Mt. Clemens, MI; July 20

Overa		TE THE
Jim	Conyers	22:15
A SAME	Windi Guntsch	30:24
M40 7	andy Chochol	22:51
The same	George Geck	23:11
	rim Klinkhammer	23:45
M50 I	Herb Seegert	24:58
POST.	Terry Wild	25:21
Parket.	Darrell McKee	25:34
M60+	Zeke Vogt	30:08
***	Ralph Barnowski	31:05
	W C Dorr	34:00
	Pete Bolos	34:03
from	Herb Seegert	

Metro-Macomb Runners 2 Mile, Mt. Clemens, MI; August 3

Overa	u:	VI CLEAN
Sam A. Melis	leman sa Bahner	10:15 13:37
B J	eorge Gambert im Klinkhamer yron Clemens im Bahnke	11:21 12:04 13:10 13:25
M50 H	on Walker erb Seegert erry Wild arrell McKee	13:50 11:50 12:20 12:34 14:47

MID-AMERICA

Grandma's Marathon Duluth, Minn. June 11

Overall:	A COUNTY
Arnando Azcocar	2:20:07
Jacqueline Gareau	2:43:27
M40 Kjell-Erik Stahl	2:25:14
Bruce Mortenson	2:26:49
Leslie Davis	2:31:31
Larry Olsen	2:32:57
Robert Nelson	2:37:14
M50 William Johnston	2:43:09
Jay Sturdevant	2:55:00
Arlen Sunn	2:58:04
M60 Alex Ratelle	2:57:37
M70+Clarence Osborn	4:08:24

W35	Jacqueline Gareau	2:43:27
	Judith Hines	2:54:27
	Helen Sherk	2;56:36
	Barbara Jacobson	2:58:01
	Linda Schissel	3:04:12
W40	Pat Palmer-Case	3:23:05
	Dorie Quam	3:23:38
	Faye Berger	3:24:21
	Rotraut Cahill	3:26:47
	Carmel Vrabel	3:28:04
W50	Wen-Shi-Yu	3:20:51
W60	Mary Carlson	4:20:30
W70-	+Edith Wenmark	5:05:55
	The second of the second	

Coca-Cola/Community Federal VP 10K St. Louis, MO; July 3

Overall	
Greg Orman	29:56
Laura Byrne	34:23
Men's Masters Overall	
Ken Feigenbutz	34:08
Fred Betz	34:30
Paul Atwood	34:46
M40 Rich Friedlander	35:33
M45 Ron Gibson	36:11
M50 Vernon Bradshaw	39:35
M55 E P Brown	38:31
M60 Ernie Hirschfeld	40:29
M65 Arthur Friskel	52:40
M70+Larry Patterson	49:45
Women's Masters Overall	
Carol Bellora	41:43
Joy Gilbert	
Linda Dietrich	41:57
	46:16
W40 Teena Orling	47:15
W45 Joan Stepzinski	48:57
W50 Joyce Maret	49:24
W55 Ruth Schneider	63:01
W60+Polly Bailey	66:28
THE RESIDENCE OF STREET	

Longest Day 10K

July 9	10 42	
Overall:		
Scott Laplante	29	33:56
Vicki Coyle	27	37:59
M.40 Bert Moore	45	38:34
Edwood Vetos	45	38:47
Charles Tiltr	us 42	42:41
Doug Miron	47	48:31
M50 James Thvedt	54	47:24
Robert Maunu	51	51:49

MARATHON

Overall:

Kev	in Osborn	31	2:35:1
Shar	ron Mordorski	36	3:44:4
M40	Alan Kolp	43	3:42:4
	Rex Wilson	46	3:48:4
100	Fred McCornin	44	3:54:1
*	Bob Hunger	45	3:59:2
	Tom Detore	40	4:53:3
1	Howard Langsto	on	5:03:2
	(age 49; walke	er)	the state of
M50	Gary Schmidt	51	3:18:2
10	Edward Abramie	:55	3:37:0
	Glen Zirbel	57	3:50:4
	Peter Butler	56	3:52:2
3. 10	G. Turnipseed	56	4:05:1

5K

Overall:

s Harrey 3	0	17:57
Schmidt 3	0	20:30
Edwood Vetos	45	18:40
Bob Ritter	46	19:10
L. Pierstorff	40	20:44
Larry Piersel	47	20:57
	41	22:20
Dennis Pike	41	24:46
Bruce Blake	57	26:54
Harvey Mills	62	22:44
	73	25:25
Boyd Shank	73	29:12
Nola Matthews	37	25:16
Kathy Anderson	39	28:15
		22:38
Becki Bray	40	22:45
Jane Gardner	43	28:01
Geni Moore	44	29:31
	Schmidt Edwood Vetos Bob Ritter L. Pierstorff Larry Piersel James Odenbach Dennis Pike Bruce Blake Harvey Mills Lorne Bartling Boyd Shank Nola Matthews Kathy Andersor Maxine Swansor Becki Bray Jane Gardner	Schmidt 30

5K RACEWALK

_	
59	31:11
32	32:38
56	33:33
46	34:00
33	34:58
38	36:47
39	37:26
43	37:32
31	38:21
40	39:26
60	41:00
67	41:00
52	44:10
	32 56 46 33 38 39 43 31 40 60 67

Midnight Madness 10K Ames, Iowa July 10

Ove	rall:	
Richard Kaitany 29:15		
Louise Mohanna		35:28
M40	Bill Rodgers	31:06
	Web Loudat	32:08
30	Frank Shorter	32:32
	Don Zile	34:28
	Paul Appell	35:16
M45		36:17
-	Vern Ryan	37:06
	Richard SMith	37:27
1	Leon Fox	38:10
P tech	Jim Floyd	38:24
M50	Jerry Knox	37:43
	Jim Lamson	39:43
1 7	Don Muff	40:42
6 5	Bill Poley Ken Marshall	42:20
MEC	+Jim Smedema	43:46 38:06
noo	Phil Pearson	39:04
	Bob Bartling	41:15
16 10	Ken Lane	42:31
1	Gene Harding	42:31
	the publishment of the first to	
W35	Jane Asimus	37:33
	Vicki Kelsay	44:03
	Donna Starck	48:25
	Pam German	48:28
14. 1	Jan Fuegen	49:12
W40	Mary Durow	48:08
	Helen Crew	50:07 50:54
	Lizabeth Osborne	54:28
	Rebecca Darling Jan Laville	58:33
174.5	Bernie Weeks	48:55
W43	Detale weeks	40:33
	<u>5K</u>	Carle Jh
Ove	rall:	F. B. R.

15:07

18:21 16:41

17:04 17:50 17:59 18:14

17:57 18:04 18:29 18:49

19:22 20:48

Overall: Mike Carney Heather Sterbenz

10	Street, in spice of the said and	
	M40 Carl Pur	scell
5	Mel Lang	ston
5	Steve Co	llis
Ė	Steve Be	tts
	Bill Rou	dabush
5	M45 Ron McKa	y
90	Robert K	aldent
1	Bob Brow	m
-	Bob Bald	us
	John Goo	dwin
	M50+Jerry Tr	
-	Dick Dou	gherty
15	Wayne Wi	nans
	Jack Car	lson

	Don Novak	21:31
	STATE OF STA	
W35	Claudia Scott	19:17
	Connie Robinson	20:29
4	Deborah Hubbell	21:36
	Veronica Dark	21:58
	Laraine Anderson	22:22
W40	Diane Langston	21:26
NE.	Marty McHane	23:16
	Janice Ott	23:51
	Tackia Manatt	

u	Diane Langston	21.20
	Marty McHane	23:16
	Janice Ott	23:51
	Jackie Manatt	24:51
	Joann Kinart	25:00
5	Patricia Carlson	26:21
	Sharon Billingston	27:52
	Delores Reints	28:16
	Joan Larson	28:32
	Patricia Judge	28:41
0-	Bonnie Maschka	25:09
	Wanda Glade	26:41
	Dorothy Novak	28:48
6	Peg Barnett	32:13
	Rosalie Amos	32:44

Colorado Springs 10K Classic July 17

and the second of the second	-
Overall:	
Marty Forelick 30	31:10
J'ne Day 27	35:23
是一种的一种。可以是一种的一种。	-17-57
M35 Dan Dwyer	32:26
Al Grimme	33:24
Dave Thurston	33:41
Rick Renfrow	33:48
Richard Kinney	34:48
Mike Bair	35:16
Ron Hendricks	35:38
M40 Tom Burnett	33:25
John Swartz	34:08
Robert Pratte	34:48
Chris Chambers	35:03
Mark Stogsdill	35:15
Ben Chavez	35:52
Ronald Davis	36:56
M45 Bob McAndrews	36:28
Gene McKerlie	37:10
Richard Johnson	37:18
Harold Jones	37:29
P. Vandergathen	37:57
Mike Bender	38:40
M50 Philip Mann	37:55
Eldon Cornish	40:35
Frank Valentine	40:55
Clen Ash	41:10
Ray Nelson	41:56

41:56 42:50

MSS	Ernie Black	38:59
	Milt Johnson	41:33
	Ed Steventon	44:58
	Jamieson Kennedy	46:24
	Jerry Berkowitz	46:44
	Ruben Vigil	41:52
	Matt Stokan	45:23
	Glann Dody	49:58
	Rodge Rodgers	50:26
	Bill Burnett	52:31
	Sam Simon	53:05
		52:19
	Edson Sover	60:10
	Clark Cates	63:05
	Carl Mapps	
	Linda Cash	38:57
	Linda Quinlisk	40:15
	Beatrice Zurcher	41:12
	Michelyn Caskey	42:09
	Lorraine Caldwell	42:49
100	Brenda Lebrasse	42:53
	Louise Hecht	44:35
	Rosalia Gehling	41:39
	Lorraine Hoyle	42:59
	Carol Stewart	43:51
	Jane Sheffer	45:26
	Judy Connally	45:53
	Barbara Spannaus	47:26
	C. Aldridge	47:26
	Corky Keefe	41:25
-	Wanda Snell	46:07
mile	Betty Duran	46:58
	Brenda Bottoms	47:55
100	Diane Nichols	49:38
175	Carole Baker	50:44
W50	Grace Rome	46:02
-	Susie McKillop	48:53
1	Martha Kinsinger	53:19
1	Elke Abitol	54:13
105	Roberta Fletcher	54:30
W55	Nelma Burnett	52:07
PARTY.	Marne Deverell	57:14
10	Joan Muir	67:10
W60	Arlen Simon	76:39
131	M. Hedemark	89:27
W65	Juanita Loomis	82:51
E Property	ANGELS ST. BANKS	news 9

SOUTHWEST

Larry Aduddell 5 Mie

Tulsa, OK; June 4		
Overall		
Doug Thurston 27	27:18	
Johnnie Hamilton 22	30:53	
M35 Curt Long	29:32	
M40 Robert Anderson	27:31	
M45 Dan Vasicek	29:24	
M50 Russ Bennett	29:49	
M55 Larry Miller	31:11	
M60 Harold McDonald	35:48	
W35 Mary Bates	32:42	
W40 Barbara Manning	33:46	
W45 Lydia Borges	37:11	
W50 Pat Reed	41:30	
W55 Marilyn Thompson	43:11	
AT A STATE OF THE PARTY OF THE	CF. CA	

Tulsa Pow Wow 8K

Tuisa, OK, July 16	
M40 Robert Anderson	27:49
M45 Jay Minor	28:42
M50 Larry Worth	27:58
M55 Calvin Ellis	33:49
M60+Bob Lake	39:02
W40 Barbara Manning	34:32
W45 Lydia Borges	35:50
W50 Donna Wright	34:41
W55 Marilyn Thompson	42:08

Mohawk 5000 Tulsa, OK July 30

Overall:	1124
Tom Maher	15:29
Johnnie Hamilton	18:17
M40 Bob Anderson	16:34
Rick Brover	17:33
Peter O'Neil	17:56
M45 Jay Minor Dan Vasicek	17:22
	17:39
	18:27
M50 Larry Worth J.B. Bennett	17:00*
	20:07
M55 Arturo Melendez	
Rich Thompson	19:03
Rich Inompson	20:39
Dick Hughes M60+Jack Gentry	18:01*
	19:52
Nocus McIntosh	21:08
The Party of the Control of the Cont	21:08
W40 Barbara Manning	20:33
Irene Harvell	20:54
Sheryl Drevo	21:27
W45 Linda Brown	22:56
JoAnn Alderman	23:01
Sherry Morgan	24:24
W50 Joy Austin	24:01
Sue Neil	26:17
Judy McKnight	28:05
W55 Dorothy Akin	24:17
Marilyn Thompson	24:54
Opal Alexander	28:57
W60+Jean Benear	33:39
*New State Age-Group R	ecord



WEST

Legg Lake Evening 5K

30
1
15:53
24:40
18:45
18:26
19:05
20:49
24:15
25:27
23:55
44:00
28:57
31:28
11

Women's Distance Festival 5K San Luis Obispo, CA; July 16

Ove		电影性
Tar	mmy Misner 27	19:11
W40	Peggy Boedecker	22:22
5,2	Joan Henry	25:13
W45	Ellen Kanthack	27:14
W55	Phyllis Rodenberg	er26:04
W60	Elizabeth Baker	32:34
W70	Alice Werbel	34:06

Chart House 10K, Mammoth, CA. July 23

MEN

35-39

1 Bill McKinley
2 Dave Garbreath
3 C. Schweitzer

40-44	
1 Don McCarthy	36.55
2. Bob Beach	38.57
3. Marc Reynolds	39 22
- 2:有证别 (ES) ·	HED A. H.
45-49	THE R
1. George Wright	37:45
2. Dan Pondella	38 25
3. Larry Ford	39.08
	part to be
50-59	
1. Fred Kiddy	39 22
2. Dave Arntson	42.50
3. Ray Myers	45.40
60-69	
1 Harold Mysgrove	54 34
2 Bal Kain	57.25
3. Hawkins Cole	61:10
A. 4717 10-11	Control of
70 & up	上中京 50
1. Frank Demers	61:10
	The state of
WOMEN	-1 623
The same same of the	- Jan h A
30-34	The same of the sa
1. Nancy Fidtler	39:20
Ilene Berger Heidi Anderson	42:14
3. Heidi Anderson	42:44
35-39	1 mm = 16
	43-28
1. Carolyn Smith	4328
Carolyn Smith Sally Gaines	4722
Carolyn Smith Salty Games Wendy Juruska	
Carolyn Smith Salty Gaines Wendy Jurutka	4722 5259
Carolyn Smith Sally Gaines Wendy Jurufus Monita Kuno	4722 5259 4722
Carolyn Smith Salty Gaines Wendy Jurutka	4722 5259 4722 48.42
Carolyn Smith Sally Gaines Wendy Jurutka Monika Kuno Berbera Wright	4722 5259 4722
Carolyn Smith Sally Gaines Wendy Jurutka Monika Kuno Berbera Wright	4722 5259 4722 48.42
Carolyn Smith Sally Gaines Wendy Jurufta Monika Kuno Barbara Wright Meredift Ford	4722 5259 4722 48.42
Carolyn Smith Sally Games Wendy Jurufka Monika Kuno Berbara Wright Meredith Ford Joann Goltra Myrna Klotzin	4722 5259 4722 4842 4923
1. Carolyn Smith 2. Sally Garnes 3. Wendy Jurufka 40-44 1. Monika Kuno 2. Barbara Wright 3. Meredith Ford 45-49 1. Joenn Goltra	4722 5259 4722 4842 4923
Carolyn Smith Sally Gaines Wendy Jurufka Monika Kuno Berbara Wright Meredith Ford Joann Goltra Myrna Klotzin Myra Lauder	4722 5259 4722 48 42 49 23 48 02 49 21
1. Carolyn Smith 2. Sally Ganes 3. Wendy Jurufus 40-44 1. Monika Kuno 2. Berbara Wright 3. Meredith Ford 45-49 1. Joenn Goltra 2. Myrna Klotzin 3. Myra Lauder 50-59	4722 5259 4722 4842 4923 4802 4921 5036
1. Carolyn Smith 2. Sally Games 3. Wendy Jurufka 40-44 1. Monika Kuno 2. Berbara Wright 3. Meredish Ford 45-49 1. Joann Goltra 2. Myrna Klotzin 3. Myrra Lauder 50-59 1. Sandra Kiddy	4722 5259 4722 48 42 49 23 48 02 49 21 50 36
1. Carolyn Smith 2. Sally Gaines 3. Wendy Jurufka 40-44 1. Monika Kuno 2. Barbara Wright 3. Meredith Ford 45-49 1. Joann Goltra 2. Myma Notzin 3. Myra Lauder 50-59 1. Sandra Kiddy 2. Janice Gray	4722 5259 4722 48 42 49 23 48 02 49 21 50 36 48 38 51 29
1. Carolyn Smith 2. Sally Games 3. Wendy Jurufka 40-44 1. Monika Kuno 2. Berbara Wright 3. Meredish Ford 45-49 1. Joann Goltra 2. Myrna Klotzin 3. Myrra Lauder 50-59 1. Sandra Kiddy	4722 5259 4722 48 42 49 23 48 02 49 21 50 36
1. Carolyn Smith 2. Sally Garnes 3. Wendy Jurufka 40-44 1. Monika Kuno 2. Barbara Wnght 3. Meredith Ford 45-49 1. Joenn Goltra 2. Myrna Klotzin 3. Myra Lauder 50-59 1. Sandra Kiddy 2. Janice Gray 3. Jeanette Wells	4722 5259 4722 48 42 49 23 48 02 49 21 50 36 48 38 51 29
1. Carolyn Smith 2. Sally Ganes 3. Wendy Jurufka 40-44 1. Monika Kuno 2. Berbara Wright 3. Meredith Ford 45-49 1. Joann Goltra 2. Myma Klotzin 3. Myra Lauder 50-59 1. Sandra Kiddy 2. Janice Gray 3. Jeanette Wells	4722 5259 4722 48 42 49 23 48 02 49 21 50 36 48 38 51 29 55 22
1. Carolyn Smith 2. Sally Garnes 3. Wendy Jurufka 40-44 1. Monika Kuno 2. Barbara Wnght 3. Meredith Ford 45-49 1. Joenn Goltra 2. Myrna Klotzin 3. Myra Lauder 50-59 1. Sandra Kiddy 2. Janice Gray 3. Jeanette Wells	4722 5259 4722 48 42 49 23 48 02 49 21 50 36 48 38 51 29 55 22
1. Carolyn Smith 2. Sally Ganes 3. Wendy Jurufka 40-44 1. Monika Kuno 2. Berbara Wright 3. Meredith Ford 45-49 1. Joann Goltra 2. Myma Klotzin 3. Myra Lauder 50-59 1. Sandra Kiddy 2. Janice Gray 3. Jeanette Wells	4722 5259 4722 48 42 49 23 48 02 49 21 50 36 48 38 51 29 55 22

Mammoth Athletics Camp 4 Miler; 9000 ft. altitude Mammoth, CA; July 30

Overall:	
Eileen Burger 30	29:51
Alfredo Rosas 28	22:54
M35 Mark Hodges	29:12
M40 Dave Hibbits	32:35
M45 Dave Henderson	30:08
John Cosgrove	31:12
Dan Colombo	39:00
M50 Fred Kiddy	27:38
Dave Arntson	29:23
John Martin	34:04
M60 Meredith Eick	35:49
M65+Frank Demers	46:49
W30 Eileen Burger	29:51
Debbie Core	48:24
W35 Carolyn Smith	30:31
Donna Total	38:57
Wendy Jurutka	39:08
W50 Sandra Kiddy	35:53
Carol Forster	42:56
Ann Martin	46:38
W60 Evelyn Denio	57:16
W65+Mayore Zimmerman	56:58
Penny Kennedy	69:50
CONTRACT CONTRACTOR	00年,100
5041	



Salmon Marathon Salmon, ID; July 2

Overall	
Bill Brist	2:37:38
Sandra Kiddy	3:23:08
M30 Paul Peterson	2:48:07
M40 Ron Crawford	2:46.47
M50 Fred Kiddy	2:52:43
M60+Charles Baldri	dg4:26:12
W30 Joan Miller	4:12:01
W40 Kris Cole	4:31:14

Not Over The Hill 8K (50+) Providence Point, WA: July 17

The ball of the same of the same of the same of	
M50 Hans Fenz	28:29
Derek Mahaffey	28:57
Bob Milner	29:30
Robert Ruggeri	29:38
Lary Webster	29:46
M55 Ray Hatton	27:42
(U.S. age-group r	record)
Gaylon Jorgensen	29:18
Ralph Miller	29:55
Mel Preedy	31:19
William Cupp	32:32
M60 Boyce Jacques	31:26
Orlo Keniston	32:05
Don Keane	35:34
Anders Jacobsen	36:34
Richard Goen	36:36
M65 Jack Kerr	35:48
Norman Hansen	
Roelif Laughlin	36:47 38:07
Merle Crain	38:07
Harold Copeland	39:23
M70 George Boulden	37:51
Vic Groening	40:31
Maury Cummings	41:16
Fred Sandoy	42:17
Jerry Satterlee	44:49
M75 Mel Shine	42:13
Gene Hess	53:03
Norm Bright	55:04
	NE L
Men Walkers	-
R Heilpern 77	1:09:19
Gene Brandzel 51	1:09:57
Robert Witten 68	1:17:39
W50 Gina Faust	32:17
Christine Curtis	
Nancy Hellyer	34:25
Mary Marsolais	35.01

	:09:57
Robert Witten 68 1	:17:39
W50 Gina Faust	32:17
Christine Curtis	32:50
Nancy Hellyer	34:25
Mary Marsolais	35:01
Thelma Limb	39:57
W55 June Machala	36:07
Peggy Ainslie	36:25
Alice Taggares	37:45
Madonna Buden	39:34
Liz Lathrop	39:51
W60 Billie Murphy	38:08
Diana Crain	51:26
Gretchen Thomsen	52:09
W65 Alyce Lindberg	46:32
Margit Tommos	51:46
Marian Chadwick	52:13
W70 Josephine Hess	46:18
Shirley Wasser	52:05
G Sommerfield	58:41
W75 Helen Stout	:23:33
Women Walkers	2-0 C
The second secon	:02:29
	:08:12
Elizabeth Roworth63 1	
	.00.20

Continued on next page

Continued from previous page

Deseret News Marathon Salt Lake City, UT July 25

Overall:						
		2:22:35				
		2:52:27				
	ily imeson					
M40	Charles Nak	2:49:07				
	Vic C. Jensen	2:54:56				
	Adrian Van Hest	3:00:14				
	Ted Heal	3:01:34				
	Barry L. Johnson	3:02:53				
M45	Michael C. Jarma					
	Carry Liston	2:57:13				
	Brent Palmer	2:58:08				
	Bob Derbridge	2:59:00				
	Ronald Peterson Darryl Beardall	2:59:31				
950	Richard Carling	3:05:38				
	Dean W. Cordner	3:31:14				
	John M. Farrell	3:33:15				
	M. Byron Fisher	3:37:13				
WSS	J. Garn McBride	3:12:20				
,,,,	Kave Nelson	3:15:52				
	Al Kirkman	3:25:30				
	Lowell Walker	3:37:51				
	Marvin Hanson	3:37:59				
M60	Dennis Egley	3:28:52				
	Rolf Duerr	3:57:58				
	John Robertson	4:14:10				
	Randolph Smith	4:28:07				
	Alvin Anderson	4:32:35				
M65	John Coles (70)	4:30:26				
	Bob Poppe	4:43:28				
W35	Nancy Stover	3:34:19				
	Melinda Yessick	4:37:28				
W40	Claire Johnson	3:16:01				
	Linda Wahlquist	3:51:43				
	Janet Hancock	3:55:49				
	Enid Hancock	3:58:34				
	Anne Marie Jones					
W45	Erika Williams	4:14:00				
	Sharon S. Call	4:28:52				
M20	Elfriede Schmitt	3:39:28				

Deseret News 10K

Sharee McDaniels 4:42:29 Marie Haney 5:06:31

ST

Deseret News 10K				
Ove	rall:			
Gei	r Kvernmo 32	-27:44		
Kel.	lie Cathey 26	31:51		
M40	Scott Bringhurst	32:39		
	Ken Harper	34:50		
	Darwin Syversen	36:01		
	Keith Young	36:18		
201	Rex Loker	36:20		
M45	Richard Greene	33:39		
	Paul Peacock	34:06		
	Ross Higgins	36:57		
	Don Kirby Chuck Osborn	37:36		
W50	James A. Way	36:09		
	Kent S. Topham	36:19		
	Karrell Natter	36:38		
	Harry Ewing	37:06		
	Patrick Watkins	37:15		
M55	Gaylon Jorgensen	35:02		
	Clay Puckett	39:04		
	Ronald L. Molen	39:29		
	Monty Groesbeck	40:39		
	Burt Cassity	45:03		
M60	Emmett Parker	38:07		
	Elmer Tucker	43:00		
	Boone Newson	43:33		
	Carl Pearce	46:15		
wee	George Brookes	48:09		
mod	+Bill Collings Earl Thomas	48:48		
	Herb Wright (74)	48:58		
	Larry Pino	49:48		
	Gerald Klemm	52:01		



W35	Jo Garuccio	38:18
1631	Laurie Carter	40:33
	Betty Gamble	
		41:11
	Colleen Hanks	41:22
	Kathy Bardsley	41:49
W40	M.J. Jackson	43:13
	Ellie Arguello	43:14
	Julie McKay	43:43
	Jeanie Groves	44:03
	Susan Daynes	44:40
W45	Marilyn Rasmussen	42:20
	Carol Watkins	42:53
	Ina Smith	45:46
	Mary Olson	46:44
	Jackie Lewis	47:25
W50	Marilyn Nelson	50:43
	Bobbie Beck	
		54:54
	Geraldin Short	57:17
10-6	Mary Lou Gray	57:19
	Kathleen Coyne	63:12
W55	Barbara Martindale	46-08
No.	Carol Howlett	48:37
	Elaine Stuart	54:22
		Contract of the last
	Judith Bullough	54:49

INTERNATIONAL

59:38

57:03

58:27

Daryl Healy

Beverly Sudbury

Eliz. Vainerman

W60+Helen Carlson

Somerset Men's 8K/Women's 4K, Somerset, England; June 1

Overall	
Chris Buckley	23:28
Karen McLeod	13:18
M40 Steve Walker	24:48
M50 George Blackburn	26:22
W35 Glynis Penny	13:36
W40 Marilyn Palmer	13:45

Leek 4 Mile Leek, England; June 5

M40	Alastair Kean	20:10
100	Tony Keller	20:36
M45	Graham Bagnau	20:44
M50	Armie Maxwell	21:23
M60	Bob Luca	24:42
from	Martin Duff, of	HE DO
Athl	etics Weekly	100

Elm Bridge 10K Elm Bridge, England; July 10

Overall*				
Bill Snelgrove	31:43			
Lynn Harvey	36:38			
M40 Martin Duff 2nd	32:04			
M50 John Chandler	37:19			
W40 Caroline Oxton	37:42			
(wet, muddy course)				
from Haward Duff, of				
Athletics Weekly				
The second secon				

RACE WALKING NATIONAL

TAC National Masters 10K Walk Championships Niagara Falls, NY; July 9

M40	Gary Null	NY	48:56
45	Bob Keating	NH	49:44
1 - 78	Alan Price	DC	49:53
	Victor Sipes	MI	51:52
A SECTION	John Elwarner	MI	52:25
M50	Jan Roos	CAN	50:13
4 1 2	Max Green	MI	53:59
The state of	Gerald Bocci	MI	55:45
	Sal Corrallo	VA	56:05
	Jim Higgins	KY	61:23
M60	Harold Wright	0	62:58
1	George Heller	N	63:26
The same	Joe Vitucci	CH	64:32
	Joe Lavenberg	W	67:20
200	Gene Dix		67:28
M70	Max Gould	CAN	61:31
	Bill Tallmadge	KY	69:36
346	Don Johnson	N	70:35
	Harry Drazin	N	75:13
	Martin Bartels	IL	80:55
W40	Lois Dicker	MD	59:52
200	Stella Cashman		60:29
	Emily Hewitt		62:34
1	Beth Alvarez	VA	64:07
Sec. 13.	Roberta Boyle		64:41
W50	Helen Jo Hickma		
	Cecilia Roth		65:40
100 P	Audrey Dix		69:09
PAR S	Gail Starler		72:13
2220	Lola Hall		88:07
M20	L Hottensmith		71:51
	Martha Vitucci	CH	78:14

SOUTHEAST

Sunshine State Games 5K Walk, Lake Worth, FL; June 12

÷	M35 Joseph Chiazza	29:19
	M40 John Fredericks	24:51
	(overall winner)	
	M45 Dan Stanek	28:57
	M50 Shelly Weinstock	33:27
1	M55 Bob Fine	28:23
1	M60 Tullio Carrillo	30:14
ı	M70+Bill Stone	35:35
١	W35 Karen Cobern	34:42
١	W40 Adrienne Halford	35:47
	W45 Doris Miller	33:53
2	W50 Bev Beavers	37:03
H	W55 Elizabeth Gosden	30:14
ŝ	W60 Anne Bellenger	44:23
1	W65 Martha Coble	39:25
ŀ	W70+Ruth Usatorres	40:15
	THE RESERVE OF THE PERSON NAMED IN COLUMN	





Some readers provide additional support to the National Masters News and to the Masters program by sending contributions of \$25, \$50 or \$100 a year. If you are able, we urge you to join them. All contributors will receive a free copy of the new Masters Age Record book and will be listed in the paper as a National Masters' News sustainer.

Need Back Issues?

Most back issues of the National Masters News are available for \$1.95 each, plus \$1 postage and handling for each order.

Send to:

National Masters News P.O. Box 2372 Van Nuys, CA 91404

DEADLINE

NMN is written by masters athletes for masters athletes. We need and welcome your reports of meets, races, schedules, photos, comments, etc. Deadline for editorial material and advertising is the 10th of the month before date of issue. Send to National Masters News, P.O. Box 2372, Van Nuys, CA 91404.

TRACK & FIELD NEWS



"Everything for Track and Field Athletics"

Since 1948, Track & Field News has been the major source of periodicals, books, films, and other merchandise and equipment to the athletics world. Write today for our complete catalog.

 TRACK & FIELD NEWS. With subscribers in more than 60 countries, T&FN is the standard of accuracy and completeness for reporting of U.S. and worldwide track and field athletics.
 Published monthly: \$24.95 USA, \$31.50 rest of world.

 TRACK TECHNIQUE. Now resumed as a quarterly under the auspices of The Athletics Congress of the USA, Track Technique has been one of the sport's technical publications since 1960. Now \$10.00 yr., USA; \$11.00 foreign.

 BOOKS. Our publishing division, Tafnews Press, is the world's major publisher of track books. Write for free booklist.

 TOURS. 1988 Olympics (Seoul), 1992
 Olympics (Barcelona), 1991 World Championships (Tokyo), 1990 Commonwealth Games (Auckland), etc. Popular sports tours since 1952. Write for information.

TRACK & FIELD NEWS
P.O. Box 296 • Los Altos, CA 94023-0296 USA

Subscription Form

The National Masters News is the official world and U.S. publication for Masters track & field, long distance running and race walking.

Masters competition is sponsored worldwide by the World Association of Veteran Athletes and in the USA by The Athletics Congress. The National Masters News gives you information that's available nowhere else: schedule information, meet and race results, training advice, race and meet stories, profiles, photos and articles by the top Masters writers in the nation. It's the best — if not the only — source of world, national, regional and local Masters information.


The National Masters News is only \$18.75 a year for 12 information-packed issues. Or you can take advantage of our special two-year rate of \$35 — a 25% savings off the single-copy price. A 3-year subscription saves 29%.

☐ 1 year, \$18.75	Add postage per year:		Payment enclose	ed 🗆 New
2 years, \$35	+ \$8 1st class (USA,		Bill me later	☐ Renewal
3 years, \$50	Mexico & Canada)		sas a con	iribution
	+ \$15 air mail (foreign)	to your work	Marie Const.
	的行政是是是否是			
	La con such as	A L		
Name			Section 198	
	The second second		The Table	
Address		- 79		
Description of the	The state of the state of			The Local
City	State	100	Zi	p

Send to: National Masters News
Subscription Dept.
P.O. Box 5185
Pasadena, CA 91107

Or call: 818/577-7233

(Canadian checks accepted; add 30% to cover exchange. Please notify of address changes four weeks in advance.)



WARP SPEED, CAPTAIN KIRK.

Star date 1988. Seoul. The final frontier. Priscilla Welch and Kirk Baptiste.
These are the voyagers of athletic enterprise.

Featured on Kirk Baptiste: Air Pegasus; Zurich tight; International Emblem jacket.
Featured on Priscilla Welch: Air Pegasus; Zurich tight; International Emblem half-zip.