

SYRIA COUNTRY OFFICE

MARKET PRICE WATCH BULLETIN

December 2021 ISSUE 85



Highlights

 In December, the national average price of WFP's standard reference food basket increased by three percent compared with November 2021, reaching SYP 220,112 (USD 88 at the official exchange rate of SYP 2,500/USD). This is the fourth consecutive month registering the highest ever recorded price since monitoring started (2013).

O The national average retail price of wheat flour reached SYP 2,381/kg in December 2021, an increase of 27 percent compared to June 2021 and of 89 percent from December 2020, representing more than 68 times the wheat flour price of March 2011 (prior to the conflict in Syria).

On 11 December, the Ministry of Internal Trade and Consumer Protection increased the price of the subsidized 90-Octane gasoline sold through the electronic card from SYP 750/litre to SYP 1.100/litre.

On 15 December, two official Decrees were issued raising the salaries and wages of civil servants, military workers and private professionals by 30 percent as well as raising pensions by 25 percent, representing the second increase in the official national salary levels during 2021.

 For further information, please contact:

Jan Michiels at Jan.Michiels@wfp.org

Abdelrahman Hamza at Abdelrahman.Hamza@wfp.org

Moammar Alhosaeen at Moammar.Alhosaeen@wfp.org

Standard Food Basket

In December 2021, the national average price of a standard reference food basket1 increased by three percent since November 2021, reaching SYP 220,112. The national average food basket price was 33 percent higher than that of June 2021 (six months ago) and was 97 percent higher compared to December 2020 (Figure 1). December marked the highest ever recorded monthly average reference food basket price since monitoring started in 2013, representing the fourth consecutive month with record levels for the national average reference food basket price.

M-o-m, nine governorates recorded an increasing average reference food basket price in December 2021. The highest m-o-m increase of 29 percent 220,000 was reported in Al-Hasakeh, where the price of the 200,000 basket reached SYP 198.044. The lowest m-o-m increase (one percent) was reported in Deir-ez-Zor, 160,000 Homs and Tartous, where the price reached SYP 140,000 196,318, SYP 211,893 and SYP 245,945 respective- 120,000 ly. Al-Hasakeh's food basket price increase was led by the general increase in price of all commodities but also that locally produced lentils are no longer found on local markets and have been substituted with price monitoring of imported lentils.

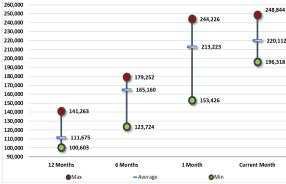
Year-on-year (y-o-y), the price of the reference food basket has significantly increased across all 14 governorates. Quneitra recorded the highest increase (up 122 percent), while Idleb recorded the lowest increase (up 76 percent).

The gap between the highest and lowest average food basket prices decreased by 42 percent from SYP 90,800 in November 2021 to SYP 52,527 in December 2021 (Chart 1).

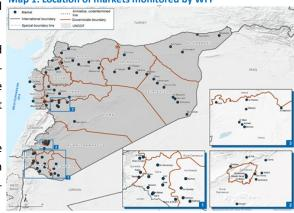
Figure 1: Food basket cost and changes, SYP

Governorate		December 2021	1 month change	months changes	12 months changes
Aleppo	SYP	217,765	0%	35%	82%
Damascus	SYP	214,808	-2%	24%	102%
Dar'a	SYP	232,572	7%	38%	119%
Deir-ez-Zor	SYP	196,318	1%	31%	95%
Hama	SYP	215,252	0%	29%	98%
Al-Hasakeh	SYP	198,044	29%	60%	91%
Homs	SYP	211,893	1%	29%	95%
Idleb	SYP	248,844	6%	39%	76%
Lattakia	SYP	223,120	3%	27%	87%
Ar-Raqqa	SYP	215,518	8%	26%	97%
Rural Damascus	SYP	215,578	-2%	27%	100%
As-Sweida	SYP	213,187	2%	27%	100%
	SYP	245,945	1%	49%	104%
Quneitra	SYP	232,726	0%	32%	122%
Average	SYP	220,112	3%	33%	97%

Chart 1: National min., max. and average food basket cost, SYP



Map 1: Location of markets monitored by WFP



^{1.} The standard food basket is a group of essential food commodities. In Syria, the food basket is set at a group of dry goods providing 2,060 kcal a day for a family of five during a month. The basket includes 37 kg bread, 19 kg rice, 19 kg lentils, 5 kg of sugar, and 7 litres of vegetable oil.

Wheat Flour Shortage in Syria

Overview

Wheat flour shortages continued to worsen across Syria² this year. In 2021, wheat production was estimated at around 1.05 million tonnes, representing a 63 percent decline compared to 2020 (2.8 million tonnes) and about one-quarter of the pre-crisis average level of 4.1 million tonnes (during the period 2002-2011). The harvested wheat area was estimated at 787,000 hectares in 2021, slightly over half of the area harvested in 2019. Wheat production for 2021 is understood to be one of the lowest levels recorded in Syria over the past 50 years. The shortfall of domestic wheat production has been largely linked to the insufficient and poorly distributed rainfall in the 2020/21 agricultural season, together with the several heatwaves, as well as the high price of fuel and agricultural inputs and the limited availability of irrigation water.

The Syrian Government was expected to import one million tonnes of wheat in 2022 through two 500,000 tonnes wheat contracts agreed with Russia³. These contracts however have been suspended due to the increasing price of wheat on international markets, and the Syrian Government is currently renegotiating the terms of the contracts. Furthermore, the planned area for wheat production for the 2021/22 season across Syria has been reduced by 17 percent compared to the area planned for agricultural production for the 2020/2021 season⁴, highlighting potentially lower wheat production levels in 2022.

Wheat Flour Prices

The average retail price of wheat flour in Syria was reportedly at SYP 35/kg in March 2011 (prior to the crisis)².

In December 2021, the national average retail price of wheat flour reached SYP 2,381/kg, marking an increase of five percent m-o-m and of 27 percent compared to June 2021. The wheat flour price has increased by 89 percent compared to December 2020 and represents more than 68 times the price of wheat flour in March 2011 (SYP 35/ kg).

Homs recorded the highest average price in December at SYP 2,731/ kg (up 19 percent m-o-m and 111 percent y-o-y), followed by Tartous at SYP 2,551/kg (up 11 percent m-o-m and 113 percent y-o-y). Quneitra recorded the lowest average monthly price at SYP 2,004/kg (almost unchanged m-o-m and up by 71 percent y-o-y).

Broken down by region, the Middle region recorded the highest monthly average retail price at SYP 2,607/kg (up 13 percent m-o-m and 101 percent y-o-y), followed by Northwest Syria at SYP 2,491/kg (up one percent m-o-m and 95 percent y-o-y). Northeast Syria recorded the lowest retail price at SYP 2,203/kg (up two percent m-o-m and 84 percent y-o-y) - Chart 2.

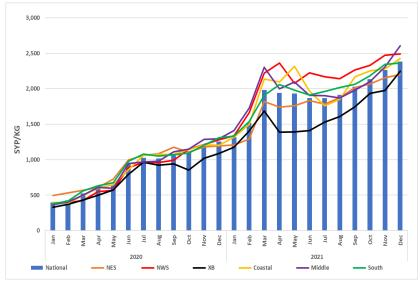
Increase in National Salaries

On 15 December, President al-Assad of Syria issued two legislative decrees raising the salaries and wages of civil and military workers and pensioners⁵ (Table 1).

Decree No. 29 of 2021 added a 30 percent increase to salaries and wages for all civil and military workers of the state, and raised to SYP 92,970 per month the general minimum wage and the minimum wage for workers in the private, cooperative and joint sectors not covered by the provisions of the Basic Law for state workers. Decree No. 30 of 2021 granted military and civilian pension holders an increase of 25 percent in their retirement pension.

This is the second increase in the official national salary levels in 2021. The last increase, of 50 percent, was in July 2021. Moreover, on 17 December, The Ministry of Internal Trade and Consumer Protection announced stronger measures to monitor and enforce market prices to ensure that traders limit price increases, especially in view of the increase in salaries and wages⁵.

Chart 2: Retail Prices of Wheat Flour, SYP



Source: WFP Field Offices

Table 1: Updated Public Sector Minimum Wage Scale As of December 2021⁶

Scale	Wage before increase (SYP)	Wage after increase (SYP)	Wage after increase (USD) using the official exchange rate
PhD	86,243	112,116	45
Master's	82,838	107,690	43
Diploma	80,573	104,745	42
University	79,875	103,838	42
Technical College	77,325	100,523	40
High School	75,645	98,339	39
General High School	73,343	95,346	38
Category IV	72,023	93,630	37

² FAO Crop and Food Supply Assessment Mission to the Syrian Arab Republic in 2021: https://www.fao.org/3/cb8039en/cb8039en.pdf

Two deals to import wheat from Russia are inoperative: https://npasyria.com/en/694987

Agriculture and Food Security Monitoring System (AFSMS) repot: https://fscluster.org/sites/default/files/documents/afsms_bulletin_sep_oct21.pdf

Decree No.29: http://www.sana.sy/?p=1541634 Decree No.30: http://www.sana.sy/?p=1541637

GOAR report in December 2021: https://coar-global.org/2021/12/20/cross-line-convoy-sets-up-debate-on-early-recovery-and-cross-border-quid-pro-quo

<u>Legend on regions of analysis:</u> 'Northwest'=Aleppo; 'Cross-border'=Idleb & Aleppo [A'zaz, Atarib & Afrin]; 'Coastal'=Lattakia & Tartous; 'Northeast'=Ar-Raqqa, Al-Hasakeh & Deir-ez-Zor; 'Middle'=Hama, Homs and Idleb [Senjar]; 'South'=Damascus, Rural Damascus, Dar'a, As-Sweida & Ouneitra.

Staple cereals retail prices

Rice

The national average retail price of Egyptian white rice increased by one percent compared to November 2021 and by 63 percent y -o-y, reaching SYP 2,884/kg in December 2021. Tartous recorded the highest monthly average price at SYP 4,481/kg (down 0.3 percent m-o-m), followed by Dar'a at SYP 3,436/kg (down 0.2 percent m-o-m). However, Hama recorded the lowest price at SYP 2,513/kg (down three percent m-o-m), followed by Rural Damascus at SYP 2,540 (down four percent m-o-m).

M-o-m, the Coastal region recorded the highest monthly average price at SYP 3,656/kg (up two percent m-o-m), followed by the Cross-border region at SYP 3,199/kg (up eight percent m-o-m). Northwest Syria recorded the lowest average Egyptian white rice price by region at SYP 2,519/kg (down one percent m-o-m), followed by the Middle region at SYP 2,554/kg (down one percent m-o-m) - Chart 3.

Bulgur

M-o-m, the national average retail price of bulgur increased by nine percent at SYP 2,797/kg in December 2021, whereas y-o-y, the price of bulgur increased by 95 percent. Homs recorded the highest bulgur retail price at SYP 3,410/kg (up 15 percent m-o-m), followed by Dar'a at SYP 3,033/kg (up 13 percent m-o-m). However, Idleb recorded the lowest price at SYP 2,165/kg (up eight percent m-o-m), followed by Aleppo at SYP 2,414/kg (up five percent m-o-m).

The Middle region recorded the highest monthly average bulgur price by region at SYP 3,073/kg (up 10 percent m-o-m), followed by the Southern region at SYP 2,981/kg (up seven percent m-o-m). On the other hand, the Cross-border region recorded the lowest average bulgur price at SYP 1,971/kg (up 10 percent m-o-m), followed by Northeast Syria at SYP 2,635/kg (up 16 percent m-o-m) - Chart 4.

Bread*

The national average price of subsidized bread remained unchanged m-o-m at SYP 244/bundle in December 2021; whereas it increased by 128 percent since December 2020.

Moreover, the price of commercial bread increased by four percent m-o-m and by 89 percent y-o-y, reaching SYP 2,232/bundle. Lattakia recorded the highest commercial bread price of SYP 2,717/bundle (up five percent m-o-m), while Tartous recorded the lowest price of SYP 1,281/bundle (up three percent m-o-m).

Broken down by region, the Southern region recorded the highest price of SYP 2,409/bundle (up three percent m-o-m), while the Northeast Syria region recorded the lowest price at SYP 1,719/bundle (up 16 percent m-o-m).

Chart 3: Retail Prices of Rice, SYP

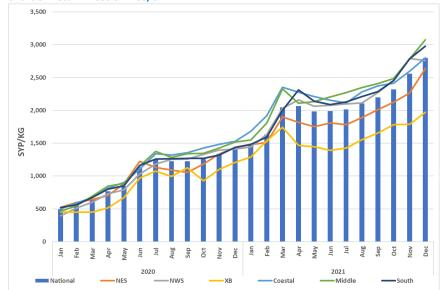


Chart 4: Retail Prices of Bulgur, SYP

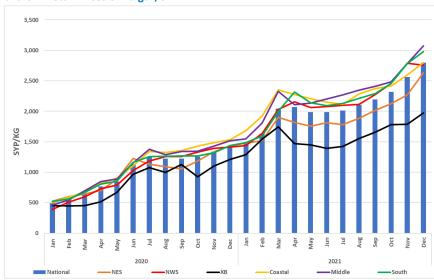
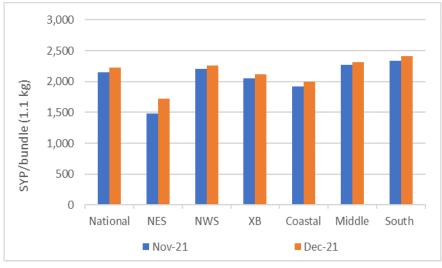


Chart 5: Retail Prices of commercial bread, SYP



Source: WFP Field Offices

^{*}Starting from March 2021, WFP-monitored commercial bread has been switched from resold public bread bundles to commercial bread sold at shops. Prices for the past year have been adjusted to include commercial bread resold from shops. Moreover, all prices have been adjusted to reflect bread bundle size of 1.1 kg instead of 1.3 kg since November 2020.

Exchange rate**

In December 2021, the informal SYP/USD exchange rate depreciated momentum by two percent, reaching SYP 3,543/USD. Moreover, compared to a year ago, the Syrian pound has depreciated by 21 percent.

The highest informal exchange rate was reported in Damascus at SYP 3,568/USD (depreciating by two percent m-o-m), followed by Rural Damascus at SYP 3,566/USD (depreciating by two percent m-o-m). On the other hand, the lowest rate was reported in Hama, Homs and Lattakia at SYP 3,530/USD (depreciating by one percent m-o-m in each governorate), followed by Tartous at SYP 3,531/USD (depreciating by one percent m-o-m) - Table 2.

Moreover, the formal exchange rate and the UN operational rate have both remained unchanged m-o-m at SYP 2,500/USD.

Diesel

On 11 December, the Ministry of Internal Trade and Consumer Protection increased the price of the subsidized 90-Octane gasoline sold through the electronic card from SYP 750/litre to SYP 1,100/litre, representing the third increase of the price of subsidized 90-Octane gasoline during 2021⁷.

The formal national average price of diesel increased by one percent compared to November 2021 and by 172 percent y-o-y, reaching SYP 474/litre in December 2021.

Moreover, the informal national average price of transport diesel decreased by seven percent m-o-m, while it increased by 172 percent y-o-y, reaching SYP 2,759/litre in December 2021. The informal price remains almost five times higher than the formal price (SYP 474/litre) - Chart 6. Rural Damascus recorded the highest informal price at SYP 3,670/litre (up two percent m-o-m), while Al-Hasakeh recorded the lowest price at SYP 486/litre (unchanged m-o-m).

Broken down by region, the Southern region recorded the highest price of informal transport diesel at SYP 3,279/litre (down nine percent m-o-m), while Northeast Syria recorded the lowest price at SYP 1,251/litre (down one percent m-o-m).

Moreover, the informal national average price of heating diesel decreased by two percent m-o-m, reaching SYP 2,864/litre. Broken down by region, the Southern region recorded the highest price at SYP 3,880/litre (unchanged m-o-m), while Northeast Syria recorded the lowest price at SYP 1,600/litre (unchanged m-o-m).

Butane gas prices

The national average price of formal butane gas cylinder (25,000 L) increased by seven percent m-o-m and by 272 percent y-o-y, reaching SYP 10,364/refill in December 2021.

Moreover, the informal national average price of one butane gas cylinder (25,000 L) decreased by two percent m-o-m, while it increased by 281 percent y-o-y, reaching SYP 72,508/refill in December 2021. Tartous recorded the highest price at SYP 102,222/refill (down 21 percent m-o-m), while Al-Hasakeh recorded the lowest price at SYP 13,333/refill (down 0.1 percent m-o-m).

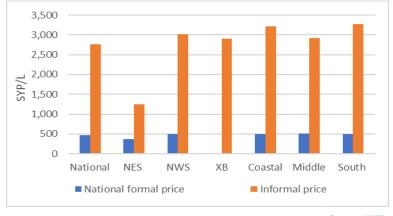
Broken down by region, the Southern region recorded the highest informal butane gas refill price at SYP 93,942/refill (up five percent m-o-m), while Northeast Syria recorded the lowest price at SYP 28,083/refill (up 19 percent m-o-m).

Table 2: Informal market exchange rate, 1 USD to SYP

Governorate	December 2021	% change (m-o-m)	% change (y-o-y)		
Aleppo	3,552	-2%	-21%		
Al-Hasakeh	3,554	-2%	-21%		
Ar-Raqqa	3,559	-2%	-21%		
As-Sweida	3,539	-1%	-22%		
Damascus	3,568	-2%	-22%		
Dar'a	3,551	-2%	-22%		
Deir-ez-Zor	3,538	-1%	-20%		
Hama	3,530	-1%	-21%		
Homs	3,530	-1%	-21%		
Idleb	3,549	-2%	-22%		
Lattakia	3,530	-1%	-20%		
Quneitra	3,506	-1%	-21%		
Rural Damascus	3,566	-2%	-22%		
Tartous	3,531	-1%	-20%		
National average	3,543	-2%	-21%		
Official rate	2,500	0%	-50%		

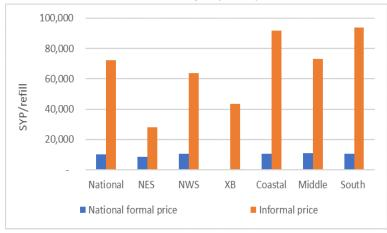
Source: WFP field offices

Chart 6: Formal and informal transport diesel prices, SYP***



Source: WFP

Chart 7: Formal and informal butane gas cylinder prices, SYP***



^{**}When measuring exchange rates, there are two quotations. The first is the direct quotation where the US dollar is the base of measuring the change in exchange rate against the local currency. The second one is the indirect quotation where the local currency is the base of measuring the change in the exchange rate against the US dollar. The change in the exchange rate used below reflects the indirect quotation (measuring how much has the Syrian pound improved (appreciated) or worsened (depreciated) against the US dollar).

^{***}No formal prices have been reported in the cross-border region because there is no subsidized diesel or butane gas in the region.

⁷ Increase the price of subsidized 90-Octane gasoline in December: http://www.sana.sy/?p=1538520

Terms of Trade (ToT)8

ToT between wage labour and wheat flour

The national average non-skilled labour wage, representing construction, off-loading and agricultural labour, was recorded at SYP 8,634/day (up four percent m-o-m) in December 2021. Moreover, the wage rate was 68 percent above its y-o-y level and 28 percent above levels recorded in June 2021 - Chart 8.

Lattakia recorded the highest daily wage rate at SYP 14,722/day (up 14 percent m-o-m), while Deir-ez-Zor recorded the lowest daily wage rate at SYP 4,315/day (down two percent m-o-m). Broken down by region, the Coastal region recorded the highest wage rate of SYP 13,181/day (up eight percent m-o-m), while Northeast Syria recorded the lowest wage rate of SYP 6,044/day (down 0.2 percent m-o-m).

The national average ToT between wheat flour and wage labour, a proxy indicator for purchasing power, decreased by one percent between November and December 2021, reaching 3.63 kgs of wheat flour/daily wage compared to 3.68 kgs of wheat flour in November 2021.

The national average ToT between wheat flour and wage labour increased by one percent compared to June 2021 (six months ago), while it decreased by 11 percent compared to December 2020. In other words, the national average daily wage of a non-skilled labourer could buy 3.63 kgs of wheat flour in December 2021 compared to 3.60 kgs in June 2021, and 4.08 kgs in December 2020.

Broken down by region, the Coastal region recorded the highest ToT at 5.44 kgs (up one percent m-o-m), while Northwest Syria recorded the lowest ToT at 2.58 kgs (down one percent m-o-m) - Chart 9.

ToT between sheep and wheat flour

The national average price of a two-year old alive male sheep increased by one percent compared to November 2021 and by 29 percent since December 2020, reaching SYP 481,199/sheep in December 2021 (Chart 10).

Tartous recorded the highest average price of a two-year old alive male sheep at SYP 661,111/head (up six percent m-o-m), while Deir-ez-Zor recorded the lowest price at SYP 420,867/head (up two percent m-o-m).

Broken down by region, the Coastal region recorded the highest average price across Syria at SYP 595,833/sheep (up three percent m-o-m), followed by the Southern region at SYP 509,041/sheep (up one percent m-o-m). While the Cross-border region recorded the lowest price at SYP 422,962/ sheep (down four percent m-o-m), followed by Northeast Syria at SYP 440,935/sheep (down 0.2 percent m-o-m).

In December 2021, the ToT between an alive two-year old male sheep and wheat flour was 202 kg/sheep (down four percent m-o-m). However, the ToT worsened by 32 percent compared to December 2020.

Broken down by region, the Coastal region recorded the highest ToT at 246 kg/sheep (down three percent m-o-m), followed by the Southern region at 215 kg/sheep (down 0.2 percent m-o-m). While the Middle region recorded the lowest ToT at 177 kg/sheep (down 11 percent m-o-m), followed by the Cross-border region at 188 kg/sheep (down 15 percent m-o-m) - Chart 11.

Chart 8: Daily wage for unskilled labour, SYP

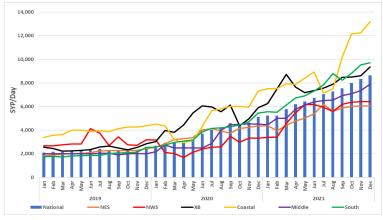


Chart 9: Terms of Trade (ToT) between wheat flour and wage rate

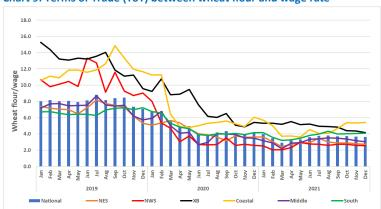


Chart 10: Price of livestock, SYP/one 2Y old sheep

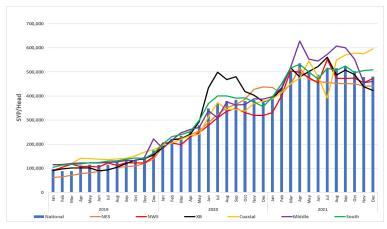
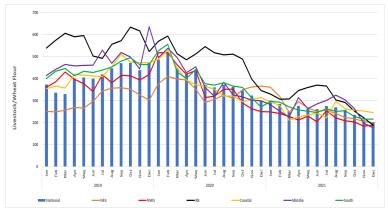


Chart 11: Terms of Trade (ToT) between wheat flour and the price of a 2 year old sheep



Source: WFP

⁸ The ToT are proxy indicators of the purchasing power of households that rely on livestock and/or casual labour as their main source of income for the purchase of cereals from local markets. ToT are important components of food security analysis. Changes in the terms of trade between wages/livestock and staple food commodities are indicative of the trends in purchasing power and the impact on the food security situation of households dependent on food purchases through income from daily wage labour and/or the sale of livestock.

Table 3: Prices of key COVID-19 items, week-on-week in December 2021, SYP

National average	Week 1 (SYP)	Week 2 (SYP)	Week 3 (SYP)	Week 4 (SYP)	% Change (December W4 & W1)
Surgeon mask	384	391	399	402	5%
Gloves (pair)	751	751	775	776	3%
Alcohol spray (200 ml)	2,754	2,759	2,758	2,833	3%
Bleach bottle (L)	1,602	1,634	1,664	1,691	6%
Hand gel (50 ml)	1,273	1,255	1,309	1,283	1%
Soap bar	647	641	650	657	2%

COVID-19 NFIs

Between November and December 2021, the price of all monitored COVID-19 items increased except for hand gel. M-o-m, the price of surgeon masks, plastic gloves and bleach increased by one, two and 35 percent, reaching SYP 394/mask, SYP 764/pair and SYP 1,648/litre, respectively. Moreover, m-o-m, the price of soap bars and alcohol spray increased by four percent for both items, reaching SYP 649/bar and SYP 2,776/200 ml, respectively. While the price of hand gel decreased by 19 percent m-o-m, reaching SYP 1,280/50 ml.

Compared to December 2020, the price of all COVID-19 items increased. The price of surgeon masks, alcohol spray and plastic gloves increased by 16, 62 and 114 percent, respectively. Moreover, the price of hand gel, bleach and soap bars increased by 33, 46 and 72 percent, respectively.

Additionally, (prior to the COVID-19 outbreak in Syria), the price of all items in December 2021 significantly increased compared to February 2020. For example the price of hand gel, alcohol spray and plastic gloves increased by 431, 564 and 1,040 percent, respectively. Also, the price of bleach, soap bars and surgeon masks increased by 296, 335 and 399 percent, respectively.

Key food-items retail prices

Red Split Lentils

M-o-m, the national average retail price of red split lentils increased by nine percent throughout Syria, reaching SYP 4,312/kg. The price of red split lentils also increased by 58 percent since June 2021 (six months ago) and by 138 percent since December 2020.

Ar-Raqqa recorded the highest red split lentils price at SYP 5,050/kg (up 16 percent m-o-m), followed by Lattakia at SYP 4,611/kg (up five percent m-o-m). While Deir-ez-Zor recorded the lowest price at SYP 2,681/kg (up five percent m-o-m), followed by Tartous at SYP 3,747/kg (up 10 percent m-o-m).

Broken down by region, Northwest Syria recorded the highest price at SYP 3,790/kg (down one percent m-o-m), followed by the Middle region at SYP 4,392/kg (up one percent m-o-m). While the Cross-border region recorded the lowest price of red split lentils at SYP 4,017/kg (up 10 percent m-o-m), followed by the Coastal region at SYP 4,179/kg (up seven percent m-o-m).

Table 4: Monthly price changes of key COVID-19 items, SYP

National average	Feb-20 (SYP)	Dec-21 (SYP)	% Change		
Surgeon mask	79	394	399%		
Gloves (pair)	67	764	1040%		
Alcohol spray (200 ml)	418	2,776	564%		
Bleach bottle (L)	416	1,648	296%		
Hand gel (50 ml)	241	1,280	431%		
Soap bar	149	649	335%		

Source: WFP

Source: WFP

Chart 12: Retail Prices of Red Split Lentils, SYP

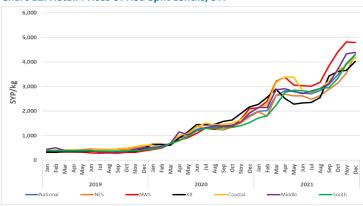
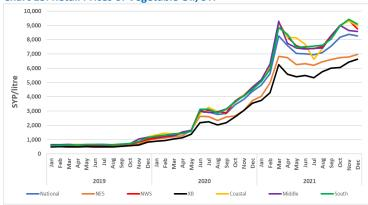


Chart 13: Retail Prices of Vegetable Oil, SYP



Vegetable oil

M-o-m, the national average retail price of vegetable oil throughout Syria decreased by one percent, reaching SYP 8,267/litre in December 2021. However, the price of vegetable oil increased by 18 percent since June 2020 and by 89 percent y-o-y. Tartous recorded the highest vegetable oil price at SYP 9,458/litre (down six percent m-o-m), while Al-Hasakeh recorded the lowest price at SYP 6,256/litre (up 11 percent m-o-m).

Broken down by region, the Southern region reported the highest price at SYP 9,096/litre (down four percent m-o-m), followed by the Coastal region at SYP 8,976/litre (down four percent m-o-m). Conversely, the Cross-border region reported the lowest price of vegetable oil at SYP 6,623/litre (up three percent m-o-m), followed by Northeast Syria at SYP 6,971 (up three percent m -o-m).

Table 5. Market Price of Main Commodities in Syrian Pounds: December 2021																	
Lanca de la companya del companya de la companya del companya de la companya de l		Current	Price	Price	Price	Average	Average	Average		Current	Price	Price	Price	Average	Average	Average	
Commodity	Governorate	Current Price	change	change	change	Change	Change	Change	Commodity	Governorate		change	change	change	Change	Change	Change
	Aleppo*	244	1M (%)	6 M (%)	12 M (%)	1M	6 M	12 M		Alanna	6.002	1M (%)	6 M (%)	12 M (%)	1M	6 M	12 M
	Damascus	244	-0.4	86 100	105	→	T	T		Aleppo Damascus	6,992 7,722	8	64 57	68 88	7	T +	T +
	Dar'a	268	3	105	114	7	1	1		Dar'a	7,403	10	57	84	7	†	Φ.
-	Deir-ez-Zor	286	-	100	179	\leftrightarrow	1	1		Deir-ez-Zor	4,058	3	24	20	7	7	7
1 kg)	Hama Al-Hasakeh	250 200	-	85 100	150 100	\leftrightarrow		<u></u>	0.00	Hama Al-Hasakeh	6,392 4,479	0.4	42	45 25	7	7	<u>↑</u>
Bread Public (1.1	Homs	248	-0.1	99	148	4	1	*	Dates (kg)	Homs	5,198	-1	17	18	4	7	7
Publ	Idleb*	NA	-		-	\leftrightarrow	\leftrightarrow	\leftrightarrow	ates	Idleb	4,910	4	22	73	7	7	1
ead	Lattakia	272	1	104	164	7	1	1	۵	Lattakia	7,300	12	14	22	7	7	7
B	Quneitra Ar-Ragga	250 212		-4	102 112	\leftrightarrow	1	T		Quneitra Ar-Ragga	6,978 4,000	5	-20	71	<i>7</i> ↔		7
	Rural Damascus	200	-	93	100	\leftrightarrow	1	*		Rural Damascus	7,212	7	52	72	7	*	1
	As-Sweida	250		150	150	\leftrightarrow	1	1		As-Sweida	6,354	2	19	42	7	7	1
	Tartous	250	-	62	139	\leftrightarrow	1	1		Tartous	4,558	6	-20	-8	7	+	V
	Aleppo Damascus	2,303 2,435	1	38 20	91 103	7	7	T		Aleppo Damascus	2,969 3,550	-3 -1	42 69	118 275	1	T	T
	Dar'a	2,369	3	24	79	7	7	1		Dar'a	3,193	-8	76	185	1	†	Φ.
	Deir-ez-Zor	NA		0.50	-	\leftrightarrow	\leftrightarrow	\leftrightarrow	Ξ,	Deir-ez-Zor	1,583	-14	52	101	4	1	1
Bread Shop (1.1 kg)	Hama	2,393	1	18	118	7	7	<u></u>	rket	Hama	2,818	-9	87	213	4	<u></u>	<u>+</u>
(1.1	Al-Hasakeh Homs	1,781 2,260	25 3	67 28	94 105	7	T	T	E .	Al-Hasakeh Homs	486 3,027	-4	81 110	224	↔	· 个	T
Shop	Idleb	1,972	4	26	68	7	1	1	ralle	Idleb	2,842	-6	27	64	1	†	ή-
ead	Lattakia	2,717	5	101	288	7	1	1	- (ps	Lattakia	3,275	1	102	227	7	1	1
B	Quneitra Ar-Ragga	2,375	1	29	32	7	1		Diesel (parallel market, L)	Quneitra Ar-Pagga	2,605	-27	70	149	4		1
	Ar-Raqqa Rural Damascus	1,595 2,424	-1 2	0.01	61 86	7	7	T		Ar-Raqqa Rural Damascus	1,557 3,670	14	211 76	337 282	7	T	T
	As-Sweida	2,458	7	20	72	7	7	†		As-Sweida	3,240	-19	80	202	4	†	1
	Tartous	1,281	3	-13	-25	7	4	4		Tartous	3,160	-3	97	216	4	1	4
	Aleppo	2,414	5	33	72	71	1	1	\$1)	Aleppo	3,552	-2	-12	-21	+		
	Damascus Dar'a	2,956 3,033	1 13	46 42	100 117	7	T	· ·	US Dollar exchange rate (parallel market, \$1)	Damascus Dar'a	3,568 3,551	-2 -2	-10 -11	-22	4	4	4
	Deir-ez-Zor	2,556	7	45	90	7	4		mar	Deir-ez-Zor	3,538	-1	-10	-20	1	1	4
152	Hama	2,640	3	22	73	7	7	1	allel	Hama	3,530	-1	-10	-21	4	4	ψ
(kg)	Al-Hasakeh Homs	2,919 3,410	38 15	62 51	79 125	7	1	<u>↑</u>	(par	Al-Hasakeh Homs	3,554 3,530	-2 -1	-13 -10	-21 -21	+	+	+
Bulgur (kg)	Idleb	2,165	8	46	101	7	-	T	rate	Idleb	3,530	-2	-10	-21	1	1	<u> </u>
Bu	Lattakia	2,981	14	30	92	7	†	†	nge	Lattakia	3,530	-1	-11	-20	4	1	4
	Quneitra	2,850	7	48	105	7	1	1	xcha	Quneitra	3,506	-1	-10	-21	4	4	4
	Ar-Raqqa Rural Damascus	2,503 3,015	11 5	67 50	85 101	7	<u>↑</u>	<u>↑</u>	ar e	Ar-Raqqa Rural Damascus	3,559 3,566	-2 -2	-13 -11	-21 -22	+	+	+
	As-Sweida	2,965	6	22	101	7	7	*	Doll	As-Sweida	3,539	-1	-11	-22	1		¥
	Tartous	2,621	1	33	74	7	1	个	ns	Tartous	3,531	-1	-11	-20	4	4	4
_	Aleppo	55,300	-15	50	126	4	1	1	→ → → → → → → → → → → → → → → → → → →	Aleppo	10,338	-2	49	100	4	1	Α
25 kg)	Damascus Dar'a	100,556 102,031	5	321 166	551 186	7	<u> </u>	<u> </u>		Damascus Dar'a	10,961 10,841	3	39 36	124	7	<u> </u>	T
rket, 2	Deir-ez-Zor	44,167	22	113	207	7	*	+		Deir-ez-Zor	10,926	-1	45	110	4	*	· +
	Hama	67,833	-17	138	773	4	1	个		Hama	10,467	-1	35	97	4		Φ.
leln	Al-Hasakeh	13,333	-0.1	9	34	4	7	1		Al-Hasakeh	10,146	-1	60	83	+	1	1
oara	Homs Idleb	76,964 43,258	-8 0.5	191 30	890 66	7	T	T.		Homs Idleb	11,244 9,557	-3	45 50	67	7	T -	T -
ler (I	Lattakia	81,667	26	210	240	1	4	†		Lattakia	10,544	4	37	92	7	+	Ψ.
ylino	Quneitra	84,063	9	193	296	7	1	1		Quneitra	10,625	4	41	111	7	Τ.	Φ.
oe C	Ar-Raqqa	31,667	27	0.2	129	1	71	<u> </u>		Ar-Raqqa	10,208	-4	67	86	4	↑	<u> </u>
Buta	Rural Damascus As-Sweida	97,976 75,625	7	328 213	535 304	7	T	T		Rural Damascus As-Sweida	10,733 11,156	-2	40 34	118	7	T	T -
200	Tartous	102,222	-21	283	264	4	1	†		Tartous	10,872	1	34	106	7		Α.
	Aleppo	9,898	-1	53	92	4	1	1		Aleppo	1,393	5	63	23	7	1	7
	Damascus Dar'a	10,642 10,672	13	71 90	148 135	7	- T - 本	T 4		Damascus Dar'a	1,569 897	13 27	110 15	210	7	T 2	7
Butane Cylinder (parallel ma	Deir-ez-Zor	9,056	10	46	91	7	*	*		Deir-ez-Zor	1,155	17	75	24	7	1	
	Hama	11,292	-0.2	81	134	4	个	个		Hama	1,208	-3	74	33	4	1	1
(kg)	Al-Hasakeh	9,094	3	71	178	7	Φ.	1	Eggplant (kg)	Al-Hasakeh	1,394	7	-15	72	7	+	
Cheese (kg)	Homs Idleb	9,643 7,629	-6 -7	71 18	100 45	+	7	*	plant	Homs Idleb	983 1,913	3 35	37 80	9	7	*	4
Š	Lattakia	11,569	1	85	92	7	1	4	Egg	Lattakia	1,381	2	44	30	7	*	1
	Quneitra	9,842	13	77	119	7	个	1	55957	Quneitra	989	18	31	63	71	1	1
	Ar-Raqqa Rural Damascus	8,188 10,543	5	39 76	110 170	7	T.	T.		Ar-Raqqa Rural Damascus	1,793 1,315	38 9	15 75	131 144	7	7	T.
	As-Sweida	9,219	5	24	98	7	7	†		As-Sweida	1,315	16	52	93	7	*	φ.
	Tartous	9,442	-0.2	52	99	4	1	个		Tartous	1,181	7	-2	29	7	4	1
	Aleppo	3,056	2	44	85	7	1	1		Aleppo	3,146	9	61	108	7	1	1
	Damascus Dar'a	4,060 3,803	-0.3 7	50 61	156 175	7	T 4	T 4		Damascus Dar'a	4,500 3,766	26 10	82 50	130 107	7	T +	T
	Deir-ez-Zor	2,744	4	79	112	7	†	†	g m	Deir-ez-Zor	2,769	1	23	67	7	7	†
	Hama	4,033	-1	31	106	4	个	个	160	Hama	4,365	18	77	73	7	1	Τ.
s (kg	Al-Hasakeh	3,294	15	73	85	7	1	1	- (pa	Al-Hasakeh	2,675	7	19	32	7	7	
chea	Homs Idleb	4,055 2,648	7 -13	34 21	109 60	<i>7</i>	71	*	anne	Homs Idleb	4,603 2,831	-1	92 43	83 66	7	*	T
Chickpeas (kg)	Lattakia	4,225	3	33	163	7	个	†	Fish (tuna, canned) - 160 gm	Lattakia	4,900	35	78	151	1	*	+
Ü	Quneitra	3,808	2	78	194	7	1	1	(tri	Quneitra	3,677	5	65	116	7	↑	Φ.
	Ar-Raqqa	5,000	-	39	213	\leftrightarrow	1	1	E S	Ar-Raqqa	3,000	1	11	62	7	7	1
	Rural Damascus As-Sweida	4,023 3,725	-1 -10	60 39	140 113	+	T	- T		Rural Damascus As-Sweida	4,381 5,008	21	79 100	128 184	7	<u>↑</u>	T
	Tartous	4,540	-10	53	132	*	1			Tartous	NA	-	-	-	\leftrightarrow	\leftrightarrow	\leftrightarrow
	1	Price increas	e equal to	or greater t	han 25 per				9.0	* Key for	1				25 percent		
Key:	7	Price increas		0.1 and 25	percent					unskilled labor	7		etween 0.1	and 25 per			
	↔	No price cha Price decreas		ormal price	fluctuation					wage and	\leftrightarrow	No change Decrease b	elow norm	al fluctuati			
	* Bread (bakery) ii						ment of Syri	ia areas		exchange rate:				J. 2			

As-Sweidz Tartous Aleppo Damascus Dar'a Deir-ez-Zc Hama Al-Hasake Homs Idleb Lattakia Quneitra Ar-Raqqa	scus zz-Zor sakeh da ttra qqa Damascus elda us o o sccus zz-Zor sakeh ttra qqa Damascus eida ttra qqa Damascus eida zz-Zor sakeh	937 769 722 400 840 840 858 977 611 652 466 871 617 983 960 4,475 4,493 4,136 4,3681 4,480 4,354 4,343 4,049 4,611 4,500 5,050 4,507 4,010 3,747 21,213 23,306 19,750	10 16 11 0.4 -3 -2 2 2 -23 5 3 2 5 -1 -6 3 6 22 5 0.01 69 3 8 5 5 16 3 10 10	27 88 22 -14 17 22 7 41 -29 19 107 48 13 -12 64 49 57 71 60 127 59 74 62 60 26	67 129 1114 47 12 46 30 37 43 39 127 45 174 113 102 171 214 136 135 157 127	7 7 7 4 4 7 7 7 7 7	1	†	Sheep 2Y old Male (head)	Aleppo Damascus Dar'a Deir-ez-Zor Hama Al-Hasakeh Homs Idleb Lattakia Quneitra Ar-Raqqa Rural Damascus As-Sweida	468,601 453,365 511,927 420,867 446,250 451,563 445,595 440,480 530,556 518,750 452,500 526,250 493,750	2 -14 1 2 3 -1 -0.4 -4 0.4 4 -2 2	-3 -4 12 -9 -6 0.2 -25 -17 15 14 -10 10 -2	39 31 48 4 16 0.3 15 14 39 45 0.1 50	7 7 7 7 4 4 4 7	\ \ \ \ \ \ \ \ \ \ \ \ \ \ \ \ \ \ \	1
Dar'a Deir-ez-Zc Hama Al-Hasake Homs Idleb Lattakia Quneitra Ar-Raqqa Rural Dan As-Sweida Tartous Aleppo Damascus Dar'a Deir-ez-Zc Hama Al-Hasake Homs Idleb Lattakia Quneitra Ar-Raqqa Rural Dan As-Sweida Tartous Aleppo Damascus Dar'a Deir-ez-Zc Hama Al-Hasake Homs Idleb Lattakia Quneitra Ar-Raqqa Rural Dan As-Sweida Tartous Aleppo Damascus Dar'a Deir-ez-Zc Hama Al-Hasake Homs Idleb Lattakia Quneitra Ar-Raqqa Rural Dan As-Sweida Tartous Aleppo Damascus Dar'a Deir-ez-Zc Hama Al-Hasake Homs Idleb Lattakia Quneitra Ar-Raqqa Rural Dan As-Sweida Tartous Aleppo Damascus Dar'a Deir-ez-Zc Ar-Raqqa Rural Dan As-Sweida Tartous Aleppo Damascus Dar'a Deir-ez-Zc Ar-Raqqa Rural Dan As-Sweida Tartous Aleppo Damascus Dar'a Deir-ez-Zc Aleppo Damascus Dar'a	sz-Zor sakeh dia ttra qqa Damascus elda us o scus sz-Zor sakeh dia ttra qqa Damascus eida us o o scus	722 400 840 585 977 611 652 466 871 617 983 960 4,475 4,493 4,136 3,681 4,480 4,354 4,343 4,049 4,611 4,500 4,507 4,010 3,747 21,213 23,306 19,750	11 0.4 -3 -2 2 -23 5 3 2 5 -1 -6 3 6 22 5 0.01 69 3 8 5 5 10 10 10 10 10 10 10 10 10 10	22 -14 17 22 7 41 -29 19 107 48 13 -12 64 49 57 71 60 127 59 74 62 60	114 47 12 46 30 37 43 39 127 45 174 113 102 171 214 136 135 157 127	7 ↓ ↓ 7 7 7 7 7 ↓ ↓ 7 7 7	→ A A A ↑ → A ↑ ↑ A ↑ ↑ ↑ ↑	↑ ↑ ↑ ↑ ↑ ↑ ↑ ↑ ↑	Sheep 2Y old Male (head)	Dar'a Deir-ez-Zor Hama Al-Hasakeh Homs Idleb Lattakia Quneitra Ar-Raqqa Rural Damascus As-Swelda	511,927 420,867 446,250 451,563 445,595 440,480 530,556 518,750 452,500 526,250	1 2 3 -1 -0.4 -4 0.4 4 -2 2	12 -9 -6 0.2 -25 -17 15 14 -10 10 -2	48 4 16 0.3 15 14 39 45 0.1	7 7 4 4 4 7 7	7 ↓ ↓ ↓ ↓ ↓ ↓ ↓ ↓	7 7 7 7 1 1
(%) When the second process of the second p	sakeh da tra qqa Damascus eida us o scus vz-Zor sakeh Damascus eida us o scus vz-Zor	840 585 977 611 652 466 871 617 980 4,475 4,493 4,136 3,681 4,480 4,354 4,343 4,049 4,611 4,500 4,507 4,010 3,761 21,213 23,306 19,750	-3 -2 2 -23 5 3 2 5 -1 -6 3 6 22 5 0.01 69 3 8 5 5 16 3 10	17 22 7 41 -29 19 107 48 13 -12 64 49 57 71 60 127 59 74 62 60	12 46 30 37 43 39 127 45 174 113 102 171 214 136 135 157	 ↓ ↓ ∧ ∧ ∧ ∧ ↓ ↓ ∧ ∧	7 7 ↑ ↓ 7 ↑	7 7 7 7 7 7 7 7	Sheep 2Y old Male (head)	Hama Al-Hasakeh Homs Idleb Lattakia Quneitra Ar-Raqqa Rural Damascus As-Sweida	446,250 451,563 445,595 440,480 530,556 518,750 452,500 526,250	3 -1 -0.4 -4 0.4 4 -2 2	-6 0.2 -25 -17 15 14 -10 10 -2	16 0.3 15 14 39 45 0.1 50	カ ↓ ↓ カ カ ↓	→ → → → ¬ ¬ →	7 7 7 7 1 1
Al-Hasake Homs Idleb Lattakia Quneitra Ar-Raqqa Rural Dan As-Sweidt Tartous Aleppo Damascur Dar'a Al-Hasake Homs Idleb Lattakia Quneitra Ar-Raqqa Rural Dan As-Sweidt Tartous Al-Hasake Homs Idleb Lattakia Quneitra Ar-Raqqa Rural Dan As-Sweidt Tartous Aleppo Damascur Dar'a Deir-ez-Zo Hama Al-Hasake Homs Idleb Lattakia Quneitra Ar-Raqqa Rural Dan As-Sweidt Tartous Aleppo Damascur Dar'a Deir-ez-Zo Hama Al-Hasake Homs Idleb Lattakia Quneitra Ar-Raqqa Rural Dan As-Sweidt Tartous Aleppo Damascur Dar'a Deir-ez-Zo Lattakia Quneitra Ar-Raqqa Rural Dan As-Sweidt Tartous Aleppo Damascur Dar'a Deir-ez-Zo Aleppo Damascur Ar-Raqqa Rural Dan As-Sweidt Tartous Aleppo Damascur Ar-Raqqa Rural Dan As-Sweidt Tartous Aleppo Damascur Aleppo Damascur Aleppo Damascur Aleppo Damascur	ida ttra qqa Damascus eida us o oscus sz-Zor sakeh ttra qqa Damascus eida us o oscus	585 977 611 652 466 871 617 983 960 4,475 4,493 4,136 4,384 4,344 4,344 4,049 4,611 4,500	-2 2 2 -23 5 3 2 2 5 -1 1 -6 6 2 2 5 0.01 69 3 8 5 5 5 16 3 10	22 7 41 -29 19 107 48 13 -12 64 49 57 71 60 127 59 74 62 60	46 30 37 43 39 127 45 174 113 102 171 214 136 135 157	↓	7 7 ↑ ↓ 7 ↑	1 1 1 1 1 1 1 1 1 1 1 1 1 1 1 1 1 1 1	Sheep 2Y old Male (h	Al-Hasakeh Homs Idleb Lattakia Quneitra Ar-Raqqa Rural Damascus As-Sweida	451,563 445,595 440,480 530,556 518,750 452,500 526,250	-1 -0.4 -4 0.4 4 -2 2	0.2 -25 -17 15 14 -10 10	0.3 15 14 39 45 0.1 50	→ → ¬ ¬ → ¬	7 ↓ ↓ 7 7 ↓	7 7 7 1 1
Quneitra Ar-Raqqa Rural Dan As-Sweidi Tartous Aleppo Damascus Dar'a Deir-ez-Zc Bay Al-Hasake Homs Idleb Lattakia Quneitra Ar-Raqqa Rural Dan As-Sweidi Tartous Aleppo Damascus Dar'a Deir-ez-Zc Hama Al-Hasake Homs Idleb Lattakia Quneitra Ar-Raqqa Rural Dan As-Sweidi Tartous Aleppo Damascus Dar'a Quneitra Ar-Raqqa Rural Dan As-Sweidi Tartous Aleppo Damascus Dar'a Quneitra Ar-Raqqa Rural Dan As-Sweidi Tartous Aleppo Damascus Dar'a Deir-ez-Zc Idleb Lattakia Quneitra Ar-Raqqa Rural Dan As-Sweidi Tartous Aleppo Damascus Dar'a Deir-ez-Zc Idleb Aleppo Damascus Dar'a	tra qqa Damascus eidda us o scus vz-Zor sakeh dqa Damascus eida us o scus vz-Zor	611 652 466 871 617 983 960 4,473 4,136 3,681 4,480 4,354 4,611 4,505 4,505 4,507 4,010 3,747 21,213 23,306 19,750	2 -23 5 5 3 2 5 5 -1 6 6 9 3 8 5 5 5 16 3 10	7 41 -29 19 107 48 13 -12 64 49 57 71 60 127 59 74 62 60	30 37 43 39 127 45 174 113 102 171 214 136 135 157 127	7 7 7 7 7 7 4 4 7 7	↑ ↓ ↗ ↑ ↑	↑ ↑ ↑ ↑ ↑ ↑ ↑	Sheep 2Y old Ma	Idleb Lattakia Quneitra Ar-Raqqa Rural Damascus As-Sweida	445,595 440,480 530,556 518,750 452,500 526,250	-0.4 -4 0.4 4 -2	-25 -17 15 14 -10 10	15 14 39 45 0.1 50	→ → ¬ ¬ → ¬	↓	7 1 1 7
Quneitra Ar-Raqqa Rural Dan As-Sweidi Tartous Aleppo Damascus Dar'a Deir-ez-Zc Bay Al-Hasake Homs Idleb Lattakia Quneitra Ar-Raqqa Rural Dan As-Sweidi Tartous Aleppo Damascus Dar'a Deir-ez-Zc Hama Al-Hasake Homs Idleb Lattakia Quneitra Ar-Raqqa Rural Dan As-Sweidi Tartous Aleppo Damascus Dar'a Quneitra Ar-Raqqa Rural Dan As-Sweidi Tartous Aleppo Damascus Dar'a Quneitra Ar-Raqqa Rural Dan As-Sweidi Tartous Aleppo Damascus Dar'a Deir-ez-Zc Idleb Lattakia Quneitra Ar-Raqqa Rural Dan As-Sweidi Tartous Aleppo Damascus Dar'a Deir-ez-Zc Idleb Aleppo Damascus Dar'a	tra qqa Damascus eidda us o scus vz-Zor sakeh dqa Damascus eida us o scus vz-Zor	652 466 871 617 983 960 4,475 4,493 4,136 3,681 4,480 4,354 4,343 4,049 4,611 4,500 5,050 4,507 4,010 3,747 21,213 23,306 19,750	5 3 2 5 -1 -6 3 6 22 5 0.01 69 3 8 5 5 16 3	-29 19 107 48 13 -12 64 49 57 71 60 127 59 74 62 60	43 39 127 45 174 113 102 171 214 136 135 157	л л л л + + л л	7 1 1	† † † † † † †	Sheep 2Y ol	Lattakia Quneitra Ar-Raqqa Rural Damascus As-Sweida	530,556 518,750 452,500 526,250	0.4 4 -2 2	15 14 -10 10 -2	39 45 0.1 50	7 7 ↓ 7	7 7 ↓ 7	↑ ↑ <u>기</u>
Quneitra Ar-Raqqa Rural Dan As-Sweidi Tartous Aleppo Dar'a Deir-ez-Zc Bay Al-Hasake Homs Idleb Lattakia Quneitra Ar-Raqqa Rural Dan As-Sweidi Tartous Aleppo Damascus Dar'a Deir-ez-Zc Hama Al-Hasake Homs Idleb Lattakia Quneitra Ar-Raqqa Rural Dan As-Sweidi Tartous Aleppo Damascus Dar'a Deir-ez-Zc Hama Al-Hasake Homs Idleb Lattakia Quneitra Ar-Raqqa Rural Dan As-Sweidi Tartous Aleppo Damascus Dar'a Deir-ez-Zc Idleb Lattakia Quneitra Ar-Raqqa Rural Dan As-Sweidi Tartous Aleppo Damascus Dar'a Deir-ez-Zc Idleb Lattakia Quneitra Ar-Raqqa Rural Dan As-Sweidi Tartous Aleppo Damascus Dar'a Deir-ez-Zc Idleb Lattakia Quneitra Ar-Raqqa Rural Dan As-Sweidi Tartous Aleppo Damascus Dar'a	tra qqa Damascus eidda us o scus vz-Zor sakeh dqa Damascus eida us o scus vz-Zor	466 871 617 983 960 4,475 4,493 4,136 3,681 4,384 4,343 4,049 4,611 4,500 5,050 4,507 4,010 3,747 21,213 23,306 19,750	3 2 5 -1 -6 3 6 22 5 0.01 69 3 8 5 5 16 3	19 107 48 13 -12 64 49 57 71 60 127 59 74 62 60	39 127 45 174 113 102 171 214 136 135 157	л л л ↓ ↓ л л	7 1 1	↑ ↑ ↑ ↑ ↑	Sheep	Quneitra Ar-Raqqa Rural Damascus As-Sweida	518,750 452,500 526,250	4 -2 2	14 -10 10 -2	45 0.1 50	л ↓ л	7 ↓ 7	1
Rural Dan As-Sweids Tartous Aleppo Damascus Dar'a Deir-ez-Zc Hama Al-Hasake Homs Idleb Lattakia Quneitra Ar-Raqqa Rural Dan As-Sweids Tartous Aleppo Damascus Dar'a Deir-ez-Zc Hama Ar-Raqqa Rural Dan As-Sweids Tartous Aleppo Damascus Dar'a Deir-ez-Zc Hama Al-Hasake Homs Idleb Lattakia Quneitra Ar-Raqqa Rural Dan As-Sweids Tartous Aleppo Damascus Dar'a Deir-ez-Zc Hama Ar-Raqqa Rural Dan As-Sweids Tartous Aleppo Damascus Dar'a Deir-ez-Zc Hama Ar-Raqqa Rural Dan As-Sweids Tartous Aleppo Damascus Dar'a Deir-ez-Zc Hama Ar-Raqqa Rural Dan As-Sweids Tartous Aleppo Damascus Dar'a Deir-ez-Zc Aleppo Damascus Dar'a	Damascus eida us o o scus ez-Zor sakeh ttra qqa Damascus eida us o scus	617 983 960 4,475 4,493 4,136 3,681 4,480 4,354 4,343 4,049 4,611 4,500 4,507 4,010 3,747 21,213 23,306 19,750	5 -1 -6 3 6 22 5 0.01 69 3 8 5 5 16 3	48 13 -12 64 49 57 71 60 127 59 74 62 60	45 174 113 102 171 214 136 135 157	カ ↓ ↓ カ カ カ		↑ ↑ ↑ ↑	-Ss	Rural Damascus As-Sweida	526,250	2	10 -2	50	7 7	7	1
As-Sweidi Tartous Aleppo Damascus Dar'a Deir-ez-Zc Bay Al-Hasake Homs Idleb Lattakia Quneitra Ar-Raqqa Rural Dan As-Sweidi Tartous Aleppo Damascus Dar'a Deir-ez-Zc Hama Al-Hasake Homs Idleb Lattakia Quneitra Ar-Raqqa Rural Dan As-Sweidi Tartous Aleppo Damascus Dar'a Quneitra Ar-Raqqa Rural Dan As-Sweidi Tartous Aleppo Damascus Dar'a Quneitra Ar-Raqqa Rural Dan As-Sweidi Tartous Aleppo Damascus Dar'a Deir-ez-Zc Ruma Al-Hasake Homs Idleb Lattakia Quneitra Al-Hasake Homs Idleb Lattakia Quneitra Al-Hasake Homs Idleb Lattakia Quneitra Ar-Raqqa Rural Dan As-Sweidi Tartous Aleppo Damascus Dar'a	eida us o o scus z-Zor sakeh dia tra qqa Damascus eida us o scus scus	983 960 4,475 4,493 4,136 3,681 4,480 4,354 4,343 4,049 4,611 4,500 5,050 4,507 4,010 3,747 21,213 23,306 19,750	-1 -6 3 6 22 5 0.01 69 3 8 5 5 5 16 3 10	13 -12 64 49 57 71 60 127 59 74 62	174 113 102 171 214 136 135 157	↓ ↓ カ カ カ		↑ ↑ ↑		As-Sweida			-2		7		7
Aleppo Damascus Dar'a Al-Hasake Homs Idleb Lattakia Quneitra Ar-Raqqa Rural Dan As-Sweidd Tartous Aleppo Damascus Dar'a Deir-ez-Zc Hama Al-Hasake Homs Idleb Lattakia Quneitra Ar-Raqqa Rural Dan As-Sweidd Tartous Aleppo Damascus Idleb Lattakia Quneitra Ar-Raqqa Rural Dan As-Sweidd Tartous Aleppo Damascus Dar'a Deir-ez-Zc Hama Al-Hasake Homs Idleb Lattakia Quneitra Ar-Raqqa Rural Dan As-Sweidd Tartous Aleppo Damascus Dar'a Deir-ez-Zc Hama Al-Hasake Homs Idleb Lattakia Quneitra Ar-Raqqa Rural Dan As-Sweidd Tartous Aleppo Damascus Dar'a Deir-ez-Zc Aleppo Damascus Dar'a Deir-ez-Zc Aleppo Damascus Dar'a Deir-ez-Zc Aleppo Damascus Dar'a	us o o scus z-Zor sakeh dia tra qqa Damascus eida us o o scus	960 4,475 4,493 4,136 3,681 4,480 4,354 4,343 4,049 4,611 4,500 5,050 4,507 4,010 3,747 21,213 23,306 19,750	-6 3 6 22 5 0.01 69 3 8 5 5 16 3 10	-12 64 49 57 71 60 127 59 74 62	113 102 171 214 136 135 157 127	↓ ス ス ス		↑ ↑ ↑				-				Δ.	
Damascus Dar'a Deir-ez-Zc Hama Al-Hasake Homs Idleb Lattakia Quneitra Ar-Raqqa Rural Damascus Dar'a Deir-ez-Zc Hama As-Sweidd Tartous Aleppo Damascus Dar'a Deir-ez-Zc Hama Al-Hasake Homs Idleb Lattakia Quneitra Ar-Raqqa Rural Dam As-Sweidd Tartous Aleppo Damascus Dar'a Deir-ez-Zc Hama Ar-Raqqa Rural Dam As-Sweidd Tartous Dar'a Deir-ez-Zc Hama Ar-Raqqa Rural Dam As-Sweidd Tartous Aleppo Damascus Dar'a Deir-ez-Zc Hama Al-Hasake Homs Idleb Lattakia Quneitra Ar-Raqqa Rural Dam As-Sweidd Tartous Aleppo Damascus	scus 22-Zor sakeh tia ttra qqa Damascus eida us o sscus	4,493 4,136 3,681 4,480 4,354 4,343 4,049 4,611 4,500 4,507 4,010 3,747 21,213 23,306 19,750	6 22 5 0.01 69 3 8 5 5 16 3	49 57 71 60 127 59 74 62 60	171 214 136 135 157 127	7 7 7	† † †	↑ ↑		Tartous	661,111	6	28	76	7		Τ.
Dar'a Deir-ez-Zt Hama Al-Hasake Homs Idleb Lattakia Quneitra Ar-Raqqa Rural Dar'a Deir-ez-Zt Hama Ar-Raqqa Rural Dar As-Sweidi Tartous Aleppo Damascus Dar'a Deir-ez-Zt Hama Al-Hasake Homs Idleb Lattakia Quneitra Ar-Raqqa Rural Dar As-Sweidi Tartous Aleppo Damascus Dar'a Deir-ez-Zt Hama Ar-Raqqa Rural Dar As-Sweidi Tartous Aleppo Lattakia Quneitra Al-Hasake Homs Idleb Lattakia Quneitra Al-Hasake Homs Idleb Lattakia Quneitra Al-Hasake Homs Idleb Lattakia Quneitra Ar-Raqqa Rural Dar As-Sweidi Tartous As-Sweidi Tartous As-Sweidi Tartous As-Sweidi Tartous As-Sweidi Tartous Aleppo Damascus	sakeh sakeh tra qqa Damascus eida us o sscus	4,136 3,681 4,480 4,354 4,343 4,049 4,611 4,500 5,050 4,507 4,010 3,747 21,213 23,306 19,750	22 5 0.01 69 3 8 5 5 16 3	57 71 60 127 59 74 62 60	214 136 135 157 127	7 7 7	† †			Aleppo Damascus	2,603 2,601	-8	37 34	66 79	7	1	<u>↑</u>
Deir-ez-Zc Hama Al-Hasake Homs Idleb Lattakia Quneitra Ar-Raqqa Rural Dan As-Sweidi Tartous Aleppo Damascus Dar'a Deir-ez-Zc Hama Al-Hasake Homs Idleb Lattakia Quneitra Ar-Raqqa Rural Dan As-Sweidi Tartous Aleppo Damascus Idleb Lattakia Quneitra Ar-Raqqa Rural Dan As-Sweidi Tartous Aleppo Damascus Dar'a Deir-ez-Zc Hama Al-Hasake Homs Idleb Lattakia Quneitra Ar-Raqqa Rural Dan As-Sweidi Tartous Aleppo Damascus Dar'a Deir-ez-Zc Idleb	sakeh dia tra qqa Damascus eida us o o sccus	3,681 4,480 4,354 4,343 4,049 4,611 4,500 5,050 4,507 4,010 3,747 21,213 23,306 19,750	5 0.01 69 3 8 5 5 16 3	71 60 127 59 74 62 60	136 135 157 127	7	1	1		Damascus Dar'a	2,707	-8	36	83	+	*	+
Ar-Raqqa Rural Dan As-Sweidt Tartous Aleppo Damascus Dar'a Deir-ez-Zc Hama Al-Hasake Homs Idleb Lattakia Quneitra Ar-Raqqa Rural Dan As-Sweidt Tartous Aleppo Damascus Dar'a Deir-ez-Zc Ar-Raqqa Rural Dan As-Sweidt Tartous Lattakia Quneitra Ar-Raqqa Rural Dan As-Sweidt Tartous Aleppo Damascus Idleb Lattakia Quneitra Ar-Raqqa Rural Dan As-Sweidt Tartous As-Sweidt Tartous Aleppo Damascus Aleppo Damascus Aleppo Damascus	tia ttra qqa Damascus eida us o sscus	4,354 4,343 4,049 4,611 4,500 5,050 4,507 4,010 3,747 21,213 23,306 19,750	69 3 8 5 5 16 3	127 59 74 62 60	157 127			1		Deir-ez-Zor	2,682	-5	39	69	4	*	1
Ar-Raqqa Rural Dan As-Sweidt Tartous Aleppo Damascus Dar'a Deir-ez-Zc Hama Al-Hasake Homs Idleb Lattakia Quneitra Ar-Raqqa Rural Dan As-Sweidt Tartous Aleppo Damascus Dar'a Deir-ez-Zc Aleppo Damascus Lattakia Quneitra Ar-Raqqa Rural Dan As-Sweidt Tartous Lattakia Quneitra Ar-Raqqa Rural Dan As-Sweidt Tartous Aleppo Damascus Idleb Lattakia Quneitra Ar-Raqqa Rural Dan As-Sweidt Tartous Aleppo Damascus Aleppo Damascus Aleppo Damascus	tia ttra qqa Damascus eida us o sscus	4,343 4,049 4,611 4,500 5,050 4,507 4,010 3,747 21,213 23,306 19,750	3 8 5 5 16 3	59 74 62 60	127		↑	T 4	_	Hama Al-Hasakeh	2,527 2,438	12	22 41	78 44	↔	7 1	<u>Τ</u>
Ar-Raqqa Rural Dan As-Sweidt Tartous Aleppo Damascus Dar'a Deir-ez-Zc Hama Al-Hasake Homs Idleb Lattakia Quneitra Ar-Raqqa Rural Dan As-Sweidt Tartous Aleppo Damascus Dar'a Deir-ez-Zc Aleppo Damascus Lattakia Quneitra Ar-Raqqa Rural Dan As-Sweidt Tartous Lattakia Quneitra Ar-Raqqa Rural Dan As-Sweidt Tartous Aleppo Damascus Idleb Lattakia Quneitra Ar-Raqqa Rural Dan As-Sweidt Tartous Aleppo Damascus Aleppo Damascus Aleppo Damascus	tra qqa Damascus eida us o o scus	4,611 4,500 5,050 4,507 4,010 3,747 21,213 23,306 19,750	5 5 16 3 10	62 60	100	7	†	1	r (kg)	Homs	2,606	1	32	84	7	*	†
Ar-Raqqa Rural Dan As-Sweidt Tartous Aleppo Damascus Dar'a Deir-ez-Zc Hama Al-Hasake Homs Idleb Lattakia Quneitra Ar-Raqqa Rural Dan As-Sweidt Tartous Aleppo Damascus Dar'a Deir-ez-Zc Aleppo Damascus Lattakia Quneitra Ar-Raqqa Rural Dan As-Sweidt Tartous Lattakia Quneitra Ar-Raqqa Rural Dan As-Sweidt Tartous Aleppo Damascus Idleb Lattakia Quneitra Ar-Raqqa Rural Dan As-Sweidt Tartous Aleppo Damascus Aleppo Damascus Aleppo Damascus	tra qqa Damascus eida us o o scus	4,500 5,050 4,507 4,010 3,747 21,213 23,306 19,750	5 16 3 10	60	130	7	1	1	Sugar (kg)	Idleb	2,698	4	29	46	7	1	<u> </u>
Ar-Raqqa Rural Dan As-Sweidt Tartous Aleppo Damascus Dar'a Deir-ez-Zc Hama Al-Hasake Homs Idleb Lattakia Quneitra Ar-Raqqa Rural Dan As-Sweidt Tartous Aleppo Damascus Dar'a Deir-ez-Zc Aleppo Damascus Lattakia Quneitra Ar-Raqqa Rural Dan As-Sweidt Tartous Lattakia Quneitra Ar-Raqqa Rural Dan As-Sweidt Tartous Aleppo Damascus Idleb Lattakia Quneitra Ar-Raqqa Rural Dan As-Sweidt Tartous Aleppo Damascus Aleppo Damascus Aleppo Damascus	qqa Damascus eida us o scus	5,050 4,507 4,010 3,747 21,213 23,306 19,750	16 3 10		136 252	7	T 1	T T	(31)	Lattakia Quneitra	2,622 2,580	1	24 33	70 78		1	T
As-Sweidi Tartous Aleppo Damascus Dar'a Deir-ez-Zc Hama Al-Hasake Homs Idleb Lattakia Quneitra Ar-Raqqa Rural Dan As-Sweidi Tartous Aleppo Damascus Dar'a Deir-ez-Zc Hama Al-Hasake Homs Idleb Lattakia Quneitra Ar-Raqqa Rural Dan As-Sweidi Tartous Alexan Al-Hasake Homs Idleb Lattakia Quneitra Ar-Raqqa Rural Dan As-Sweidi Tartous Alexan As-Sweidi Tartous	eida us o scus vz-Zor	4,010 3,747 21,213 23,306 19,750	10		160	7	1	1		Ar-Raqqa	2,918	12	29	73	7	1	†
Aleppo Damascus Dar'a Al-Hasake Homs Idleb Lattakia Quneitra Ar-Raqqa Rural Dan As-Sweidi Tartous Al-Hasake Homs Idleb Lattakia Quneitra Ar-Raqqa Rural Dan As-Sweidi Tartous Al-Hasake Homs Idleb Lattakia Quneitra Ar-Raqqa Rural Dan As-Sweidi Tartous	o o o o o o o o o o o o o o o o o o o	3,747 21,213 23,306 19,750		53 38	165	7	1	1		Rural Damascus As-Sweida	2,607 2,589	-6 -6	34 27	78 69	+	*	1
Aleppo Damascus Dar'a Deir-ez-Zo Hama Al-Hasake Homs Idleb Lattakla Quneitra Ar-Raqqa Rural Dan As-Sweidi Tartous Aleppo Damascus Dar'a Deir-ez-Zo Hama Al-Hasake Homs Idleb Lattakla Quneitra Ar-Raqqa Rural Dan As-Sweidi Tartous Aleppo Damascus Idleb Lattakla Quneitra Ar-Raqqa Rural Dan As-Sweidi Tartous Aleppo Damascus Aleppo Damascus Aleppo Damascus	o scus ·z-Zor sakeh	21,213 23,306 19,750		38	136 90	7	1	†		As-Sweida Tartous	3,000	-6	50	95	+	*	*
Dar'a Deir-ez-Zc Hama Al-Hasake Homs Idleb Lattakia Quneitra Ar-Raqqa Rural Dan As-Sweidi Tartous Aleppo Damascus Dar'a Deir-ez-Zc Hama Al-Hasake Homs Idleb Lattakia Quneitra Al-Rasake Homs Idleb Lattakia Quneitra Ar-Raqqa Rural Dan As-Sweidi Tartous Al-Hasake Homs Idleb Lattakia Quneitra Ar-Raqqa Rural Dan As-Sweidi Tartous Aleppo Damascus	z-Zor sakeh	19,750	-2	19	46	V	7	1	l l	Aleppo	1,156	-10	42	-8	4	↓ ↑ ↑ ↑ ↑ ↑ ↑ ↑ ↑ ↑ ↑ ↓	
Deir-ez-Zc Hama Al-Hasake Homs Idleb	sakeh		-0.4	8	67 60	<i>7</i> ↓	7	T		Damascus Dar'a	1,069 749	-10	28 -1	-15 -34		T	
Al-Hasake Homs Idleb Lattakia Quneitra Ar-Raqqa Rural Dan As-Sweidt Tartous Aleppo Damascur Dar'a Deir-ez-Zc Hama Al-Hasake Homs Idleb Lattakia Quneitra Ar-Raqqa Rural Dan As-Sweidt Tartous Aleppo Damascur Dar'a Deir-ay-ey-Zc Aleppo Damascur Al-Hasake Homs Idleb Tartous Ar-Raqqa Rural Dan As-Sweidt Tartous Aleppo Damascur			-4	6	34	*	7	*		Deir-ez-Zor	937	-6	33	-13		1	
Quneitra Ar-Raqqa Rural Dand As-Sweidi Tartous Aleppo Damascus Dar'a Deir-ez-Zc Hama Al-Hasake Homs Idleb Lattakia Quneitra Ar-Raqqa Rural Dan As-Sweidi Tartous		20,933	-	6	43	↔	7	1	_	Hama	924	8	28	-36	7	†	+
Quneitra Ar-Raqqa Rural Dand As-Sweidi Tartous Aleppo Damascus Dar'a Deir-ez-Zc Hama Al-Hasake Homs Idleb Lattakia Quneitra Ar-Raqqa Rural Dan As-Sweidi Tartous	tia	18,292 20,958	0.05	10	22 43	7	7	7	o (kg)	Al-Hasakeh Homs	1,929 1,038	5	66 31	-28		T -	T 4
Quneitra Ar-Raqqa Rural Dand As-Sweidi Tartous Aleppo Damascus Dar'a Deir-ez-Zc Hama Al-Hasake Homs Idleb Lattakia Quneitra Ar-Raqqa Rural Dan As-Sweidi Tartous	da	12,762	-22	-30	-13	V	4	4	Tomato (kg)	Idleb	1,680	-24	24	9		7	
Ar-Raqqa Rural Dam As-Sweidt Tartous Aleppo Damascus Dar'a Deir-ez-Zc Al-Hasake Homs Idleb Lattakia Quneitra Ar-Raqqa Rural Dam As-Sweidt Tartous Aleppo Damascus	ten	22,611	0.4	-6	58	7	+	1	To	Lattakia	931	1	-1	-14			
Rural Dan As-Sweldi Tartous Aleppo Damascus Dar'a Deir-ez-Zc Hama Al-Hasake Homs Idleb Lattakia Quneitra Ar-Raqqa Rural Dan As-Sweldi Tartous		19,133 15,125	-10 -1	-1 -3	37 53	+	+	T	-	Quneitra Ar-Raqqa	819 1,350	-6	9 66	7		1	
Aleppo Damascus Dar'a Deir-ez-Zc Hama Al-Hasake Homs Idleb Lattakia Quneitra Ar-Raqqa Rural Dan As-Sweid Tartous	Damascus	22,053	1	6	57	7	7	Φ.		Rural Damascus	1,004	13	9	-20	7		V
Aleppo Damascus Dar'a Deir-ez-Zc Hama Al-Hasake Homs Idleb Lattakia Quneitra Ar-Raqqa Rural Dan As-Sweid: Tartous Aleppo Damascus		20,000	5	0	59 76	↔	7	*		As-Sweida Tartous	882 1,267	-17 -0.2	14 36	5 23		7	
Damascur Dar'a Deir-ez-Zc Al-Hasake Homs Idleb Lattakia Quneitra Ar-Raqqa Rural Dam As-Sweidt Tartous Aleppo Damascus		6,597	2	35	76 54	7	1	1		Aleppo	1,267 8,338	-0.2	27	97		1	
Deir-ez-Zc Hama Al-Hasake Homs Idleb Lattakia Quneitra Ar-Raqqa Rural Dan As-Sweidt Tartous Aleppo Damascus		8,372	5	34	56	7	1	1		Damascus	11,569	-10	21	65	4	7	1
When the second	2-Zor	8,603 6,747	6 5	29 21	54 20	7	7	7	Unskilled Labor wage*	Dar'a Deir-ez-Zor	8,380 4,315	-2	43	80 47	7		
Al-Hasake Homs Idleb Lattakia Quneitra Ar-Raqqa Rural Dan As-Sweid: Tartous Aleppo Damascus		7,967	-0.4	40	40	→	1	1		Hama	7,350	7	9	60	7		
Lattakia Quneitra Ar-Raqqa Rural Dan As-Sweidt Tartous Aleppo Damascus		5,010	2	26	40	7	1	1		Al-Hasakeh	7,958	2	50	59	\leftrightarrow	1	1
Lattakia Quneitra Ar-Raqqa Rural Dan As-Sweidt Tartous Aleppo Damascus		8,692 4,901	-3	7	51 45	<i>7</i> ↓	7	T		Homs Idleb	8,476 7,838	7	35 11	90 26			
Ar-Raqqa Rural Dan As-Sweidi Tartous Aleppo Damascus	tia	6,844	-7	4	28	+	7	1		Lattakia	14,722	14	96	106			-
Rural Dan As-Sweida Tartous Aleppo Damascus	tra	7,167	18	30	298	7	1	1		Quneitra	7,917	-	14	76	\leftrightarrow		
As-Sweida Tartous Aleppo Damascus		7,075 8,433	7	77 37	83 57	7	7	T		Ar-Raqqa Rural Damascus	6,933 12,048	6	-21 37	43 75	7	→	↑ ↑
Aleppo Damascus		8,344	6	24	-	7	71	\leftrightarrow		As-Sweida	8,625	5	45	180	7	1	1
Damascus		8,014	0.3	22	46	7	7	1		Tartous	11,639	1	3	56	7	7	1
		7,792 8,758	-4 -9	20 17	85 95	+	7	T	Vheat Flour (kg)	Aleppo Damascus	2,392 2,450	-0.5	31 32	97 83	<i>7</i> ↓	T	—
		9,447	0.4	26	108	7	1	1		Dar'a	2,395	6	27	89	7	1	1
Deir-ez-Zo Hama		7,420 8,762	-2 2	7	75 88	7	7	1		Deir-ez-Zor Hama	2,174 2,433	-2 5	23 24	62 88	7	7	1
Al-Hasake		6,256	11	18	71	7	7	*		Al-Hasakeh	2,433	8	30	79	7	1	+
Homs		8,439	-2	16	80	4	7	1		Homs	2,731	19	46	111	7	ή	†
Al-Hasake Homs Idleb Lattakia	da	7,113 8,494	-3	18 10	101 81	<i>7</i> ↓	7	T		Idleb Lattakia	2,235 2,297	19	50 9	111 90	7	7	<u> </u>
Quneitra		9,111	-3	21	106	*	7	†		Quneitra	2,004	-0.5	14	71	4	7	†
Ar-Raqqa		6,912	4	26	101	7	↑	↑		Ar-Raqqa	2,030	1.5	2	100	7	7	1
As-Sweida	Damascus eida	8,846 9,067	-7 -3	18 21	95 99	+	7	1		Rural Damascus As-Sweida	2,463 2,331	-1	30 4	82 48	+	7	T
Tartous	ıs	9,458	-6	23	102	4	71	1		Tartous	2,551	11	39	113	7	1	1
Aleppo Damascus		227 307	-25 6	17 55	47 163	7	7	T		Aleppo Damascus	4,805 4,167	7	31 32	97 156	↔	Τ *	<u> </u>
Dar'a		379	1	76	95	7	†	Ť		Dar'a	4,278	1	40	159	7	†	†
Deir-ez-Zo		289	-8	75	104	+	1	1		Deir-ez-Zor	3,176	2	21	176	7	7	*
Hama Al-Hasake		208 608	-11	-4 204	14 204	→	→	7	etti)	Hama Al-Hasakeh	4,825 2,510	15 82	49 91	187 50	7	小	T.
Al-Hasake Homs Idleb Lattakia	- mari	215	-16	-59	16	→	V	7	Pasta (spaghetti)	Homs	5,618	7	34	233	7	†	*
dleb		230	-32	1	32	4	7	1	ds) en	Idleb	2,331	-14	9	71	4	7	1
Lattakia Quneitra		244 363	-18 5	20 47	73 142	7	7	T	Past	Lattakia Quneitra	4,822 4,096	13	24 34	85 186	7	7	T
Ar-Raqqa		230	-31	15	48	V	7	1		Ar-Raqqa	1,997	1	-0.2	6	7	4	7
	Damascus	300	5	49	156	7	1	†		Rural Damascus	4,092	4	37	145	7	Τ	<u></u>
As-Sweida Tartous		246 217	-17 -11	14 22	82 20	+	7	7		As-Sweida Tartous	4,184 4,142	3	41 8	131 46	7	7	*
Aleppo	0	2,998	1	13	57	7	71	1		Aleppo	2,357	-0.1	49	35	4	1	+
Damascus	scus	2,547	-4	-5	47	+	+	1		Damascus Dar'a	2,294	2	54	168	7	1	
Dar'a Deir-ez-Zo	z-Zor	3,436 2,706	-0.2 -0.1	28 13	72 72	+	7	T		Dar'a Deir-ez-Zor	2,106 1,348	7	50 44	107 84	7	T 1	
Hama		2,513	-3	3	64	4	7	1		Hama	2,503	4	64	146	7	1	†
Al-Hasake		2,769	11	38	54	7	1	<u></u>	(kg)	Al-Hasakeh	2,096	-5	41	110	+	↑	†
Rice (kg)		2,575 2,818	1 11	31	67 81	7	7	T	Yogurt (kg)	Homs Idleb	2,542 2,114	32 7	116 32	151 54	7	1	+
Lattakia		2,831	5	2	41	7	7	*	You	Lattakia	1,946	4	52	67	7	*	†
Quneitra	sakeh	3,270	-3	12	64	+	71	1		Quneitra As Pages	2,058	6	52	171	7	Λ	†
Ar-Raqqa Rural Dan	sakeh da dra	2,603 2,540	-0.1 -4	30	36 47	+	7	T		Ar-Raqqa Rural Damascus	2,170 2,263	3	54 60	75 159	7	十 小	T
As-Sweida	sakeh dia tra qqa	-,	0.03	12	65	7	7	Ť		As-Sweida	1,998	7	47	100	7	Τ.	1
Tartous	sakeh dia itra qqa Damascus	2,746 4,481	-0.3	105	119	↓	1	1		Tartous	1,994	9	18	80	7	7	1